



Tech Saksham

Case Study Report

Data Analytics with Power BI

“360-DEGREE BUSINESS ANALYSIS OF ONLINE DELIVERY APPS”

“SAKTHIKAILASH WOMEN'S COLLEGE DHARMAPURI”

NM ID	NAME
CF09632148D683DBE8840803A50FE245	M.POOJA SRI

Trainer Name: R UMAMAHESWARI

Master Trainer: R UMAMAHESWARI

ABSTRACT

In the digital world, Online food ordering system is mainly designed primarily function for use in the food delivery industry. This system will allow hotels and restaurants to increase online food ordering such type of business. The customers can be selected food menu items just few minutes. In the modern food industries allows to quickly and easily delivery on customer place. Restaurant employees then use these orders through an easy to delivery on customer place easy find out navigate graphical interface for efficient processing.

INDEX

Sr. No.	Table of Contents	Page No.
1	Chapter 1: Introduction	4
2	Chapter 2: Services and Tools Required	6
3	Chapter 3: Project Architecture	7
4	Chapter 4: Modeling and Result	9
5	Conclusion	15
6	Future Scope	16
7	References	17
8	Links	18

CHAPTER 1

INTRODUCTION

1.1 Problem Statement:

Different food delivery applications often provide different offers or discounts. Users are also not satisfied with their delivery time and random cancellations.

The current food delivery applications provide different discounts on the same item but in different platform. It is also seen that delivery time of an item is not same in all the applications. Adding all the discounts and estimated delivery time of different food joints under a single interface will be economical and less time consuming.

1.2 Proposed Solution:

The proposed solution is to develop a Power-BI dashboard that can analyze and visualize Business Analysis of food delivery App. It's time to create solutions for the problem. To understand their situation, I have to step into their shoes. Here are the ideas that I have thought of Bringing discounts and offers of different applications under a single interface. Comparing the delivery time of different apps together. Users will get an idea of the timings and they can choose accordingly. No cancellation guarantee should be provided before placing an order maybe in form of an icon which can be accessed by the restaurant manager and connected to their website.

1.3 Feature:

- **Real-Time Order Tracking:** The dashboard will provide real-time order tracking of Hungry customers want their meals delivered fast.
- **Customer Segmentation:** It will segment customers based on perceptions about service quality, bargain hunter, impatient, interested in new innovations, etc.
- **Trend Analysis:** The dashboard will identify and display trends in customer behavior.
- **Predictive Analysis:** It will use historical data to predict future customer behavior.

1.4 Advantages:

- **Time saving:** To save consumers' time by removing the need to go to restaurants in person or stand in queue for takeaway orders.
- **Promotions and Discounts:** To provide exclusive offers, discounts, and loyalty awards to draw in new clients and keep existing ones coming back.
- **Revenue Generation:** Bring money through delivery fees, commissions from affiliated eateries, and prospective advertising opportunities.

1.5 Scope

Food delivery apps are third-party services that connect restaurants with customers, convenience stores, and more. In such a technological era, people find it difficult to visit restaurants. Most often, they are unable to manage time for picking up their order. Therefore, most of them like to use the food delivery app. They allow customers to order food from restaurants, compare prices, and see estimated delivery times. Food delivery apps also help restaurants improve customer satisfaction by reducing wait times and helping employees connect with customers.

CHAPTER 2

SERVICES AND TOOLS REQUIRED

2.1 Services Used:

There are numerous benefits of online food delivery service, such as

- Audiences can make orders from anywhere else.
- The online delivery service saves time from the customer side.
- Restaurants can collect better customer data.
- Most restaurants offer online **food delivery 24 hours**. That's why customers can make **late night food delivery orders**.

2.2 Tools and Software used

Tools:

- **Power BI:** The main tool for this project is Power BI, which will be used to create interactive dashboards for real-time data visualization.
- **Power Query:** This is a data connection technology that enables you to discover, connect, combine, and refine data across a wide variety of sources.

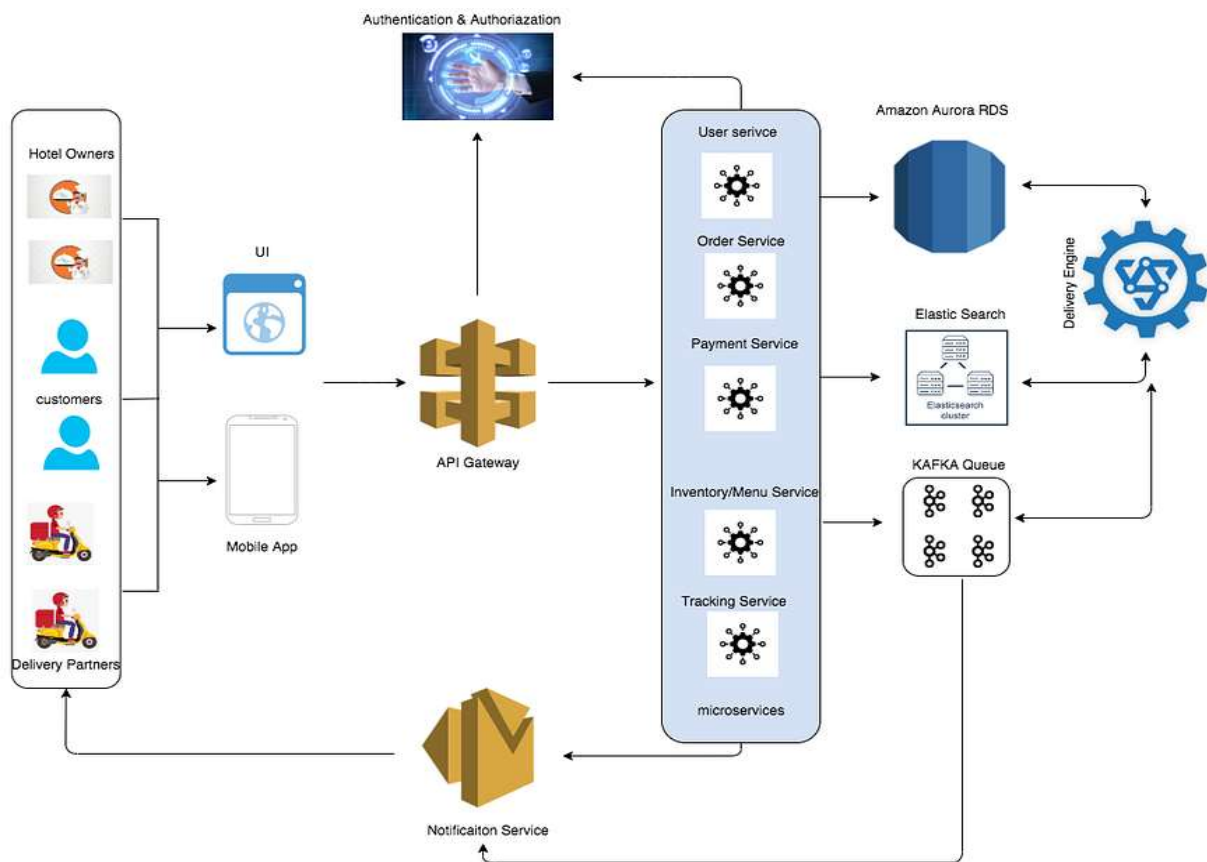
Software Requirements:

- **Power BI Desktop:** This is a Windows application that you can use to create reports and publish them to Power BI.
- **Power BI Service:** This is an online SaaS (Software as a Service) service that you use to publish reports, create new dashboards, and share insights.
- **Power BI Mobile:** This is a mobile application that you can use to access your reports and dashboards on the go.

CHAPTER 3

PROJECT ARCHITECTURE

3.1 Architecture



Here's a high-level architecture for the project:

1. **Data Storage:** Food delivery apps use databases to store data about users, restaurants, orders, and more.
2. **Data Processing:** Food delivery apps can use data to help improve customer satisfaction, build brand image, and increase sales.
3. **Machine Learning:** Food delivery apps use machine learning to improve their algorithms, which can help users get a more personalized experience. For example, Zomato uses machine learning to automate menu digitization, create personalized restaurant listings, and predict food preparation times.
4. **Data Visualization:** The processed data and the results from the predictive models are visualized in real-time using Power BI. Power BI allows you to create interactive dashboards that can provide valuable insights into the data.
5. **Data Access:** The dashboards created in Power BI can be accessed through Power BI Desktop, Power BI Service (online), and Power BI Mobile.

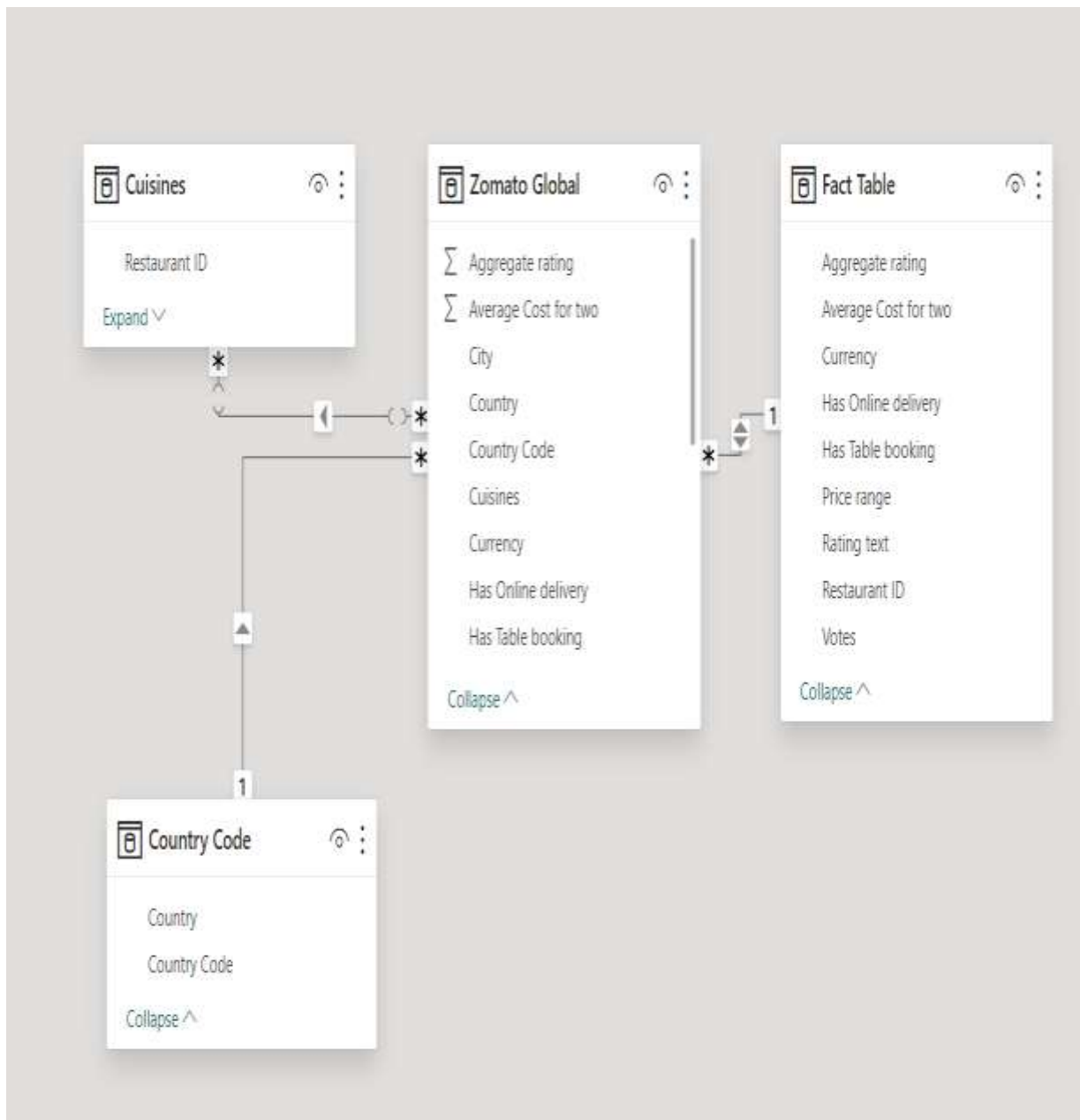
This architecture provides a comprehensive solution for real-time analysis of food delivery apps. However, it's important to note that the specific architecture may vary depending on the food delivery connection, specific requirements, and budget. It's also important to ensure that all tools and services comply with relevant data privacy and security regulations.

CHAPTER 4

MODELING AND RESULT

Manage relationship

The “cuisines” file will be used as the main connector as it contains most key identifier (Restaurant ID, Fact table and Zomato global) which can be used to relate the 4 data files together. The “country code” file is used to link the client profile geographically with “Zomato global”



Country Code	Country
94	Indonesia
191	Sri Lanka
214	UAE
1	India
30	Brazil
14	Australia
208	Turkey
189	South Africa
216	United States
215	United Kingdom
162	Philippines
166	Qatar
37	Canada
148	New Zealand
184	Singapore

Restaurant ID	Country Code	Restaurant Name	Restaurant Address	Locality	Locality Verbose	Longitude	Latitude	Cuisine	Average Cost for two	Currency	Pe
1000000001											
1000000002											
1000000003											
1000000004											
1000000005											
1000000006											
1000000007											
1000000008											
1000000009											
1000000010											
1000000011											
1000000012											
1000000013											
1000000014											
1000000015											
1000000016											
1000000017											
1000000018											
1000000019											
1000000020											
1000000021											
1000000022											
1000000023											
1000000024											
1000000025											
1000000026											
1000000027											
1000000028											
1000000029											
1000000030											
1000000031											
1000000032											
1000000033											
1000000034											
1000000035											
1000000036											
1000000037											
1000000038											
1000000039											
1000000040											
1000000041											
1000000042											
1000000043											
1000000044											
1000000045											
1000000046											
1000000047											
1000000048											
1000000049											
1000000050											
1000000051											
1000000052											
1000000053											
1000000054											
1000000055											
1000000056											
1000000057											
1000000058											
1000000059											
1000000060											
1000000061											
1000000062											
1000000063											
1000000064											
1000000065											
1000000066											
1000000067											
1000000068											
1000000069											
1000000070											
1000000071											
1000000072											
1000000073											
1000000074											
1000000075											
1000000076											
1000000077											
1000000078											
1000000079											
1000000080											
1000000081											
1000000082											
1000000083											
1000000084											
1000000085											
1000000086											
1000000087											
1000000088											
1000000089											
1000000090											
1000000091											
1000000092											
1000000093											
1000000094											
1000000095											
1000000096											
1000000097											
1000000098											
1000000099											
1000000100											

Country Code	Country	Continent
94	Indonesia	Asia
191	Sri Lanka	Asia
214	UAE	Asia
1	India	Asia
30	Brazil	Asia
14	Australia	Oceania
208	Turkey	Asia
189	South Africa	Africa
216	United States	SAM
215	United Kingdom	Europe
162	Philippines	Asia
166	Qatar	Asia
37	Canada	NAM
148	New Zealand	Oceania
184	Singapore	Asia

Modelling for Gender and Age data

Notice that the Gender and age of the client are missing from the data. These can be formulated from the birth number YYMMDD where at months (the 3rd and 4th digits) greater than 50 means that client is a Female. We can create a column for Gender.

Restaurant ID	Average Cost for two	Currency	Has Table booking	Has Online delivery	Price range	Aggregate rating	Rating text	Votes	Rating color
15423852	300	Indian Rupee (₹)	No	No	₹	0	Not rated	0	Not Rated
18465871	300	Indian Rupee (₹)	No	No	₹	0	Not rated	0	Not Rated
18471268	300	Indian Rupee (₹)	No	No	₹	0	Not rated	0	Not Rated
19472438	300	Indian Rupee (₹)	No	No	₹	0	Not rated	0	Not Rated
18471296	300	Indian Rupee (₹)	No	No	₹	0	Not rated	0	Not Rated
18465423	300	Indian Rupee (₹)	No	No	₹	0	Not rated	0	Not Rated
18464657	300	Indian Rupee (₹)	No	No	₹	0	Not rated	0	Not Rated

For birthday, we need to reduce the birth month of the female by 50 and then change the date format to DD/MM/YYYY adding 1900 to the year.

For Age, we shall assume it is year 1999 as explain previously and use it to minus from the birth year.

X ✓
`1 age = 1999 - RIGHT(client[Birthday],4)`

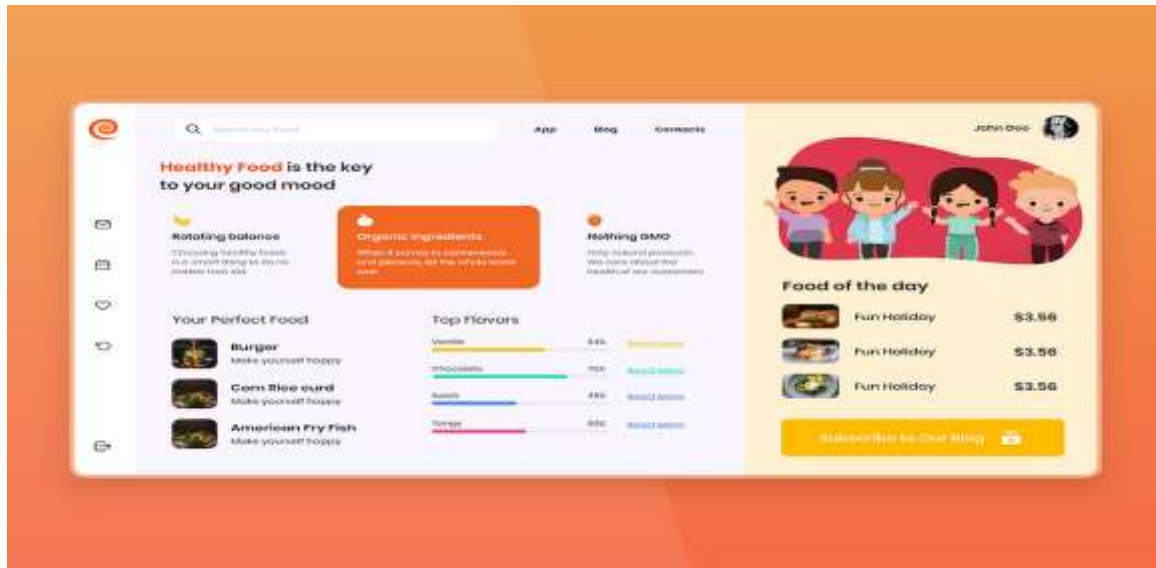
client_id	birth_number	district_id	Gender	Birthday	age	age (groups)
2	450204	1	M	04/02/1945	54	36 -54 Baby Boomers

Replacing values

Set some fields to English for easy understanding, we replace values to English with the Power Query Editor.

The screenshot shows the Power Query Editor interface. A 'Replace Values' dialog box is open, allowing the user to replace values in selected columns. The dialog has fields for 'Values To Find' and 'Replace With'. Below the dialog, a preview of the data is shown, with columns for 'client_id', 'birth_number', 'district_id', 'Gender', 'Birthday', 'age', and 'age (groups)'. The 'age' column shows values like 54, 55, 56, 57, 58, 59, 60, 61, 62, 63, 64, 65, 66, 67, 68, 69, 70, 71, 72, 73, 74, 75, 76, 77, 78, 79, 80, 81, 82, 83, 84, 85, 86, 87, 88, 89, 90, 91, 92, 93, 94, 95, 96, 97, 98, 99, 100, 101, 102, 103, 104, 105, 106, 107, 108, 109, 110, 111, 112, 113, 114, 115, 116, 117, 118, 119, 120, 121, 122, 123, 124, 125, 126, 127, 128, 129, 130, 131, 132, 133, 134, 135, 136, 137, 138, 139, 140, 141, 142, 143, 144, 145, 146, 147, 148, 149, 150, 151, 152, 153, 154, 155, 156, 157, 158, 159, 160, 161, 162, 163, 164, 165, 166, 167, 168, 169, 170, 171, 172, 173, 174, 175, 176, 177, 178, 179, 180, 181, 182, 183, 184, 185, 186, 187, 188, 189, 190, 191, 192, 193, 194, 195, 196, 197, 198, 199, 200, 201, 202, 203, 204, 205, 206, 207, 208, 209, 210, 211, 212, 213, 214, 215, 216, 217, 218, 219, 220, 221, 222, 223, 224, 225, 226, 227, 228, 229, 230, 231, 232, 233, 234, 235, 236, 237, 238, 239, 240, 241, 242, 243, 244, 245, 246, 247, 248, 249, 250, 251, 252, 253, 254, 255, 256, 257, 258, 259, 260, 261, 262, 263, 264, 265, 266, 267, 268, 269, 270, 271, 272, 273, 274, 275, 276, 277, 278, 279, 280, 281, 282, 283, 284, 285, 286, 287, 288, 289, 290, 291, 292, 293, 294, 295, 296, 297, 298, 299, 300, 301, 302, 303, 304, 305, 306, 307, 308, 309, 310, 311, 312, 313, 314, 315, 316, 317, 318, 319, 320, 321, 322, 323, 324, 325, 326, 327, 328, 329, 330, 331, 332, 333, 334, 335, 336, 337, 338, 339, 340, 341, 342, 343, 344, 345, 346, 347, 348, 349, 350, 351, 352, 353, 354, 355, 356, 357, 358, 359, 360, 361, 362, 363, 364, 365, 366, 367, 368, 369, 370, 371, 372, 373, 374, 375, 376, 377, 378, 379, 380, 381, 382, 383, 384, 385, 386, 387, 388, 389, 390, 391, 392, 393, 394, 395, 396, 397, 398, 399, 400, 401, 402, 403, 404, 405, 406, 407, 408, 409, 410, 411, 412, 413, 414, 415, 416, 417, 418, 419, 420, 421, 422, 423, 424, 425, 426, 427, 428, 429, 430, 431, 432, 433, 434, 435, 436, 437, 438, 439, 440, 441, 442, 443, 444, 445, 446, 447, 448, 449, 450, 451, 452, 453, 454, 455, 456, 457, 458, 459, 460, 461, 462, 463, 464, 465, 466, 467, 468, 469, 470, 471, 472, 473, 474, 475, 476, 477, 478, 479, 480, 481, 482, 483, 484, 485, 486, 487, 488, 489, 490, 491, 492, 493, 494, 495, 496, 497, 498, 499, 500, 501, 502, 503, 504, 505, 506, 507, 508, 509, 510, 511, 512, 513, 514, 515, 516, 517, 518, 519, 520, 521, 522, 523, 524, 525, 526, 527, 528, 529, 530, 531, 532, 533, 534, 535, 536, 537, 538, 539, 540, 541, 542, 543, 544, 545, 546, 547, 548, 549, 550, 551, 552, 553, 554, 555, 556, 557, 558, 559, 560, 561, 562, 563, 564, 565, 566, 567, 568, 569, 570, 571, 572, 573, 574, 575, 576, 577, 578, 579, 580, 581, 582, 583, 584, 585, 586, 587, 588, 589, 590, 591, 592, 593, 594, 595, 596, 597, 598, 599, 600, 601, 602, 603, 604, 605, 606, 607, 608, 609, 610, 611, 612, 613, 614, 615, 616, 617, 618, 619, 620, 621, 622, 623, 624, 625, 626, 627, 628, 629, 630, 631, 632, 633, 634, 635, 636, 637, 638, 639, 640, 641, 642, 643, 644, 645, 646, 647, 648, 649, 650, 651, 652, 653, 654, 655, 656, 657, 658, 659, 660, 661, 662, 663, 664, 665, 666, 667, 668, 669, 670, 671, 672, 673, 674, 675, 676, 677, 678, 679, 680, 681, 682, 683, 684, 685, 686, 687, 688, 689, 690, 691, 692, 693, 694, 695, 696, 697, 698, 699, 700, 701, 702, 703, 704, 705, 706, 707, 708, 709, 710, 711, 712, 713, 714, 715, 716, 717, 718, 719, 720, 721, 722, 723, 724, 725, 726, 727, 728, 729, 730, 731, 732, 733, 734, 735, 736, 737, 738, 739, 740, 741, 742, 743, 744, 745, 746, 747, 748, 749, 750, 751, 752, 753, 754, 755, 756, 757, 758, 759, 760, 761, 762, 763, 764, 765, 766, 767, 768, 769, 770, 771, 772, 773, 774, 775, 776, 777, 778, 779, 780, 781, 782, 783, 784, 785, 786, 787, 788, 789, 790, 791, 792, 793, 794, 795, 796, 797, 798, 799, 800, 801, 802, 803, 804, 805, 806, 807, 808, 809, 810, 811, 812, 813, 814, 815, 816, 817, 818, 819, 820, 821, 822, 823, 824, 825, 826, 827, 828, 829, 830, 831, 832, 833, 834, 835, 836, 837, 838, 839, 840, 841, 842, 843, 844, 845, 846, 847, 848, 849, 850, 851, 852, 853, 854, 855, 856, 857, 858, 859, 860, 861, 862, 863, 864, 865, 866, 867, 868, 869, 870, 871, 872, 873, 874, 875, 876, 877, 878, 879, 880, 881, 882, 883, 884, 885, 886, 887, 888, 889, 890, 891, 892, 893, 894, 895, 896, 897, 898, 899, 900, 901, 902, 903, 904, 905, 906, 907, 908, 909, 910, 911, 912, 913, 914, 915, 916, 917, 918, 919, 920, 921, 922, 923, 924, 925, 926, 927, 928, 929, 930, 931, 932, 933, 934, 935, 936, 937, 938, 939, 940, 941, 942, 943, 944, 945, 946, 947, 948, 949, 950, 951, 952, 953, 954, 955, 956, 957, 958, 959, 960, 961, 962, 963, 964, 965, 966, 967, 968, 969, 970, 971, 972, 973, 974, 975, 976, 977, 978, 979, 980, 981, 982, 983, 984, 985, 986, 987, 988, 989, 990, 991, 992, 993, 994, 995, 996, 997, 998, 999, 1000.

Dashboard



CONCLUSION

Nowadays, the traditional way of going to a restaurant and eating has reduced considerably. It's a new age where technology dominates human life. With the software and technological devices, exceptions are reduced and even terminated. Also, people prefer easy, quick and safe access to everything. This project is designed to meet the requirements of a restaurant. The Online Food Ordering System provides a simple way to store details of the customer, food items available and to generate the bill. It is an interface that allows the customer to order the desired food which he/she can relish within a span of forty-five minutes.

The project is designed in such a way that the user can modify the primary information required to manage their profile successfully such as the information about the deliver address and contact number. With this platform we developed, we are hoping to reduce time wasting, avoid misunderstandings, provide easy data flow, customer pleasure, and less hard work. We believe that we have accomplished our goals and satisfied with the code we developed.

FUTURE SCOPE

The future scope of this project is vast. With the advent of advanced analytics and machine learning, Power BI can be leveraged to predict future trends based on historical data. Integrating these predictive analytics into the project could enable the bank to anticipate customer needs and proactively offer solutions. Furthermore, Power BI's capability to integrate with various data sources opens up the possibility of incorporating more diverse datasets for a more holistic view of customers. As data privacy and security become increasingly important, future iterations of this project should focus on implementing robust data governance strategies. This would ensure the secure handling of sensitive customer data while complying with data protection regulations. Additionally, the project could explore the integration of real-time data streams to provide even more timely and relevant insights. This could potentially transform the way banks interact with their customers, leading to improved customer satisfaction and loyalty.

REFERENCES

1. <https://cuzegbu.medium.com/ux-case-study-food-delivery-app-design-2a001c78db96>
2. <https://bootcamp.uxdesign.cc/ux-case-study-online-food-delivery-aac10a67d2e>

LINK

<https://github.com/Abhitha22/360-degree-business-analysis-of-Food-Delivery-Apps>