

# SUPERSTORE SALES DASHBOARD

## Sum of Sales by Region



South 100%

Central

East

South

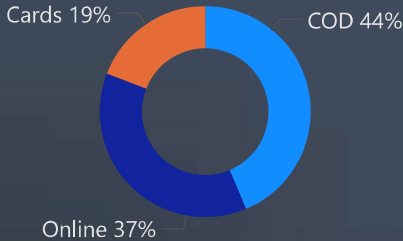
West

sales  
252K

profit  
27K

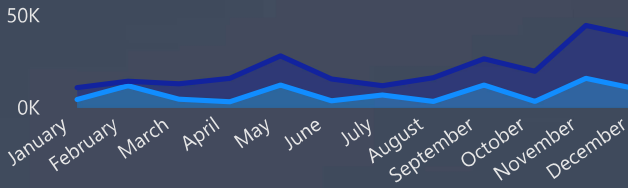
profit  
4

## Sum of Sales by Payment Mode

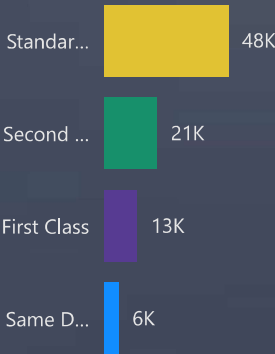


## Sales by Month

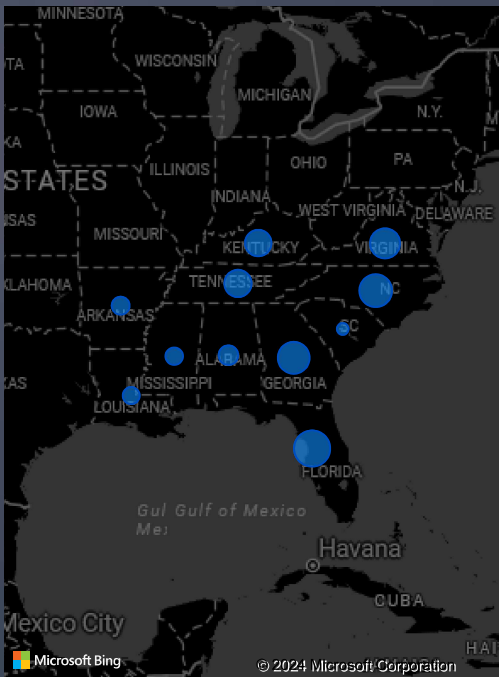
Year ● 2019 ● 2020



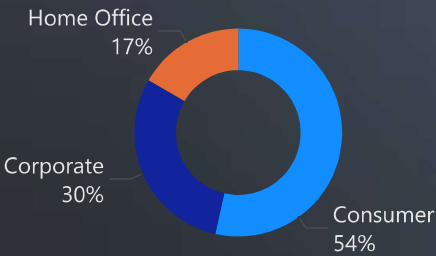
## Sales by ship Mode



## Profit and sales by state



## Sum of Sales by Segment

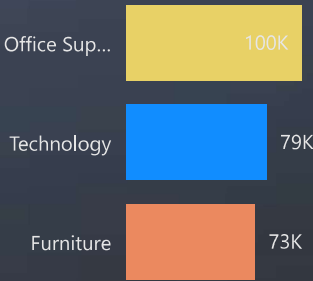


## Profit by Month

Year ● 2019 ● 2020



## Sales by Category



## Sales by Subcategory

