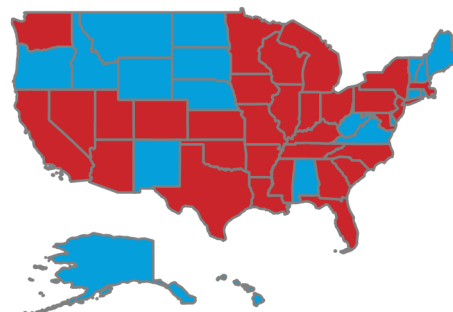
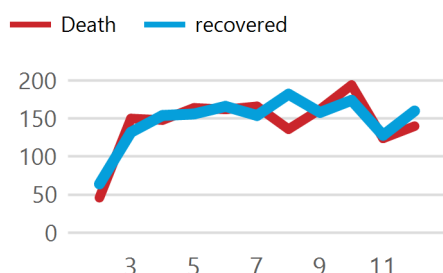




COVID-19 REPORT

Information on the incidence of COVID19 in the United States

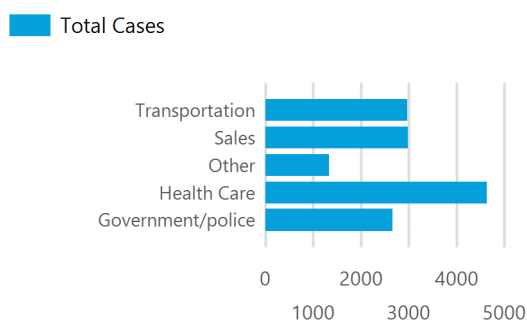
Chart Title



Information Of the Covid based on Occupation

Occupation	Total Cases
Health Care	4632
Sales	2976
Transportation	2970
Government/police	2664
Other	1332

Chart Title



Total Number of Covid19 Cases by States

Name	State Abbreviation	Total Cases
Alaska	AK	30
Alabama	AL	12
Arkansas	AR	168
Arizona	AZ	432
California	CA	1902
Colorado	CO	222
Connecticut	CT	150



COVID-19 REPORT

Information on the incidence of COVID19 in the United States

Delaware	DE	42
Florida	FL	996
Georgia	GA	522
Hawaii	HI	18
Iowa	IA	180
Idaho	ID	90
Illinois	IL	636
Indiana	IN	360
Kansas	KS	162
Kentucky	KY	210
Louisiana	LA	228
Massachusetts	MA	300
Maryland	MD	204
Maine	ME	24
Michigan	MI	348
Minnesota	MN	258
Missouri	MO	282
Mississippi	MS	156
Montana	MT	54
North Carolina	NC	444
North Dakota	ND	60
Nebraska	NE	108
New Hampshire	NH	42
New Jersey	NJ	408
New Mexico	NM	102
Nevada	NV	162
New York	NY	852
Ohio	OH	516



**COVID-19
REPORT**

Information on the incidence of COVID19 in the United States

Oklahoma	OK	228
Oregon	OR	84
Pennsylvania	PA	420
Rhode Island	RI	66
South Carolina	SC	264
South Dakota	SD	60
Tennessee	TN	414
Texas	TX	1410
Utah	UT	198
Virginia	VA	150
Vermont	VT	12
Washington	WA	180
Wisconsin	WI	300
West Virginia	WV	72
Wyoming	WY	36