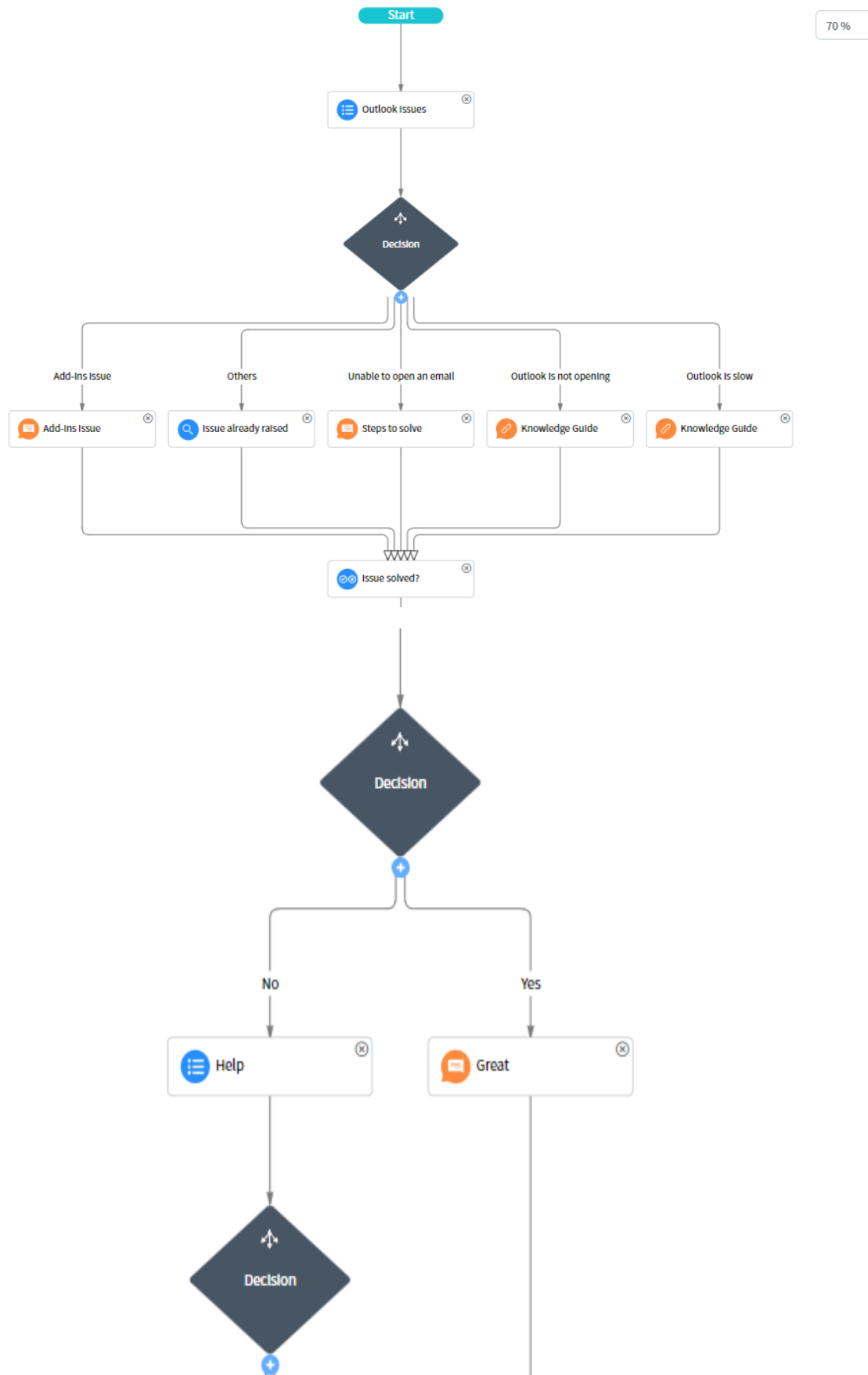
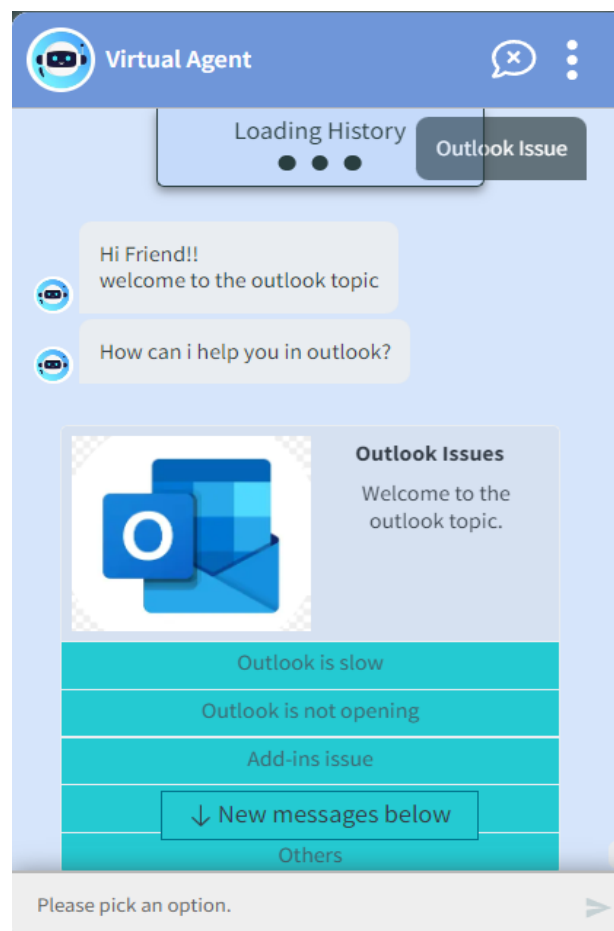
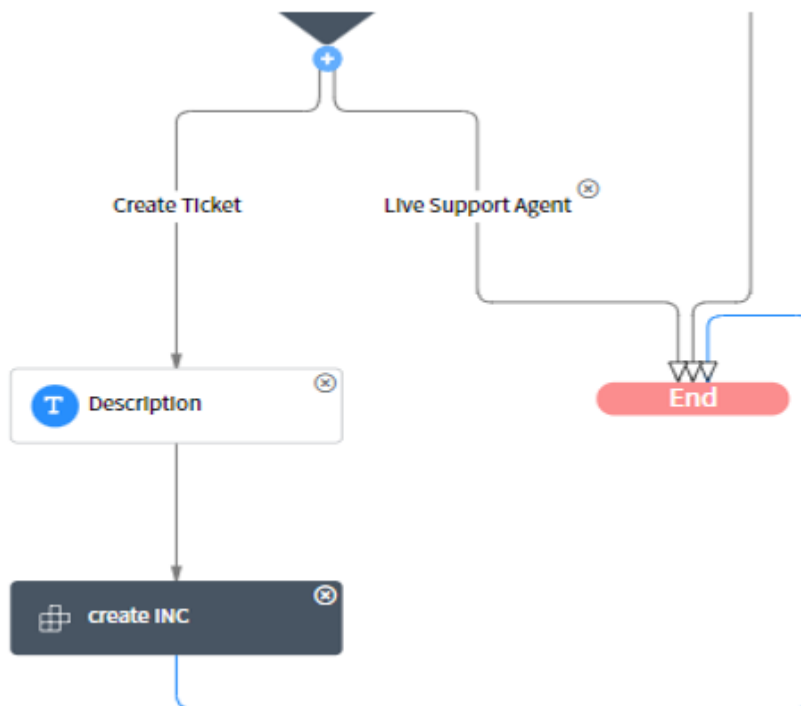


# Virtual Agent Project

## Virtual Agent Designer Flow





ServiceNow - Virtual Agent De... x Home Page - Service Portal x IT - Outlook is not opening - S... x +

https://dev184459.service-now.com/sp/en/outlook-is-not-opening?id=kb\_article\_view&sysparm\_article=KB0010002

Employee Center is available to you  
Join your peer organizations in creating a better employee experience with Employee Center, ServiceNow's new employee portal.

Learn More about Employee Center

servicenow Knowledge Catalog Requests Sys...

Home > Knowledge > IT (Knowledge Base)

KB0010002 Actions

### Outlook is not opening

Authored by System Administrator • 8d ago • 12 Views • ☆☆☆☆

1. Close all Office applications.
2. Open Control Panel.
3. Search for and select Uninstall a program.
4. Right-click Microsoft 365 and choose Change.
5. Select Online Repair or Quick Repair.
6. Restart Outlook after the process completes.

Copy Permalink

Helpful?

Rate this article ☆☆☆☆

Post a comment...

Most Useful  
No content to display

Virtual Agent

Outlook Issues  
Welcome to the outlook topic.

just now

Outlook is not opening

Please click on the below link to get the steps to solve your outlook issue quickly

Outlook is not opening

Is this solved your issue?

Please pick an option.

ServiceNow - Virtual Agent De... x Home Page - Service Portal x IT - Outlook is not opening - S... x +

https://dev184459.service-now.com/sp/en/outlook-is-not-opening?id=kb\_article\_view&sysparm\_article=KB0010002

Employee Center is available to you  
Join your peer organizations in creating a better employee experience with Employee Center, ServiceNow's new employee portal.

Learn More about Employee Center

servicenow Knowledge Catalog Requests Sys...

Home > Knowledge > IT (Knowledge Base)

KB0010002 Actions

### Outlook is not opening

Authored by System Administrator • 8d ago • 12 Views • ☆☆☆☆

1. Close all Office applications.
2. Open Control Panel.
3. Search for and select Uninstall a program.
4. Right-click Microsoft 365 and choose Change.
5. Select Online Repair or Quick Repair.
6. Restart Outlook after the process completes.

Copy Permalink

Helpful?

Rate this article ☆☆☆☆

Post a comment...

Most Useful  
No content to display

Virtual Agent

Outlook is not opening

Please click on the below link to get the steps to solve your outlook issue quickly

Outlook is not opening

Is this solved your issue?

just now

Great to hear that its solved your issue!!

Thank you for using our support chat.

Click here to start a new conversation

