

Coffee Shop Sales



\$698,812.33
Total Sales

149116
Total Footfall

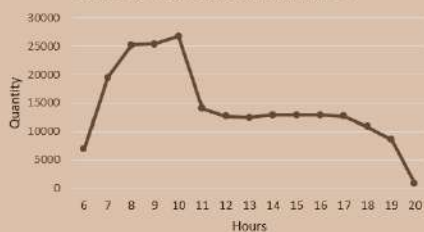
\$4.69
Avg bill/Person

1.44
Avg order/Person

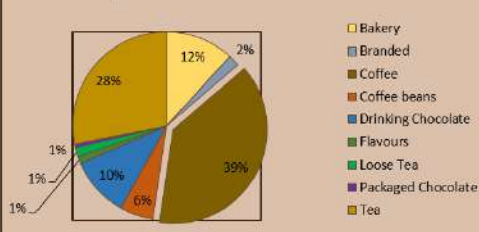
Month Name

January
February
March
April
May
June

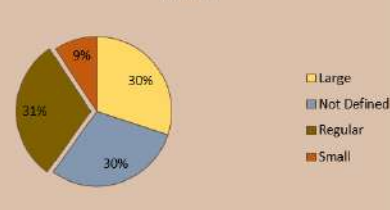
Quantity Ordered Based on Hours



Categories % Distribution based On Sales



% Size Distribution Based on no. of Orders



Day Name

Sunday
Monday
Tuesday
Wednesday
Thursday
Friday
Saturday

Footfall Over Various Store Locations



Top 5 Products Based On Sales



Top 5 Products Based On Sales

