

BlinkIt

India's Last Minute App

FILTER PANEL

Outlet Location Type

All

Outlet Size

All

Item Type

All

\$1.20M

TOTAL SALES



\$141

AVG SALES



8523

NO OF ITEMS



3.9

AVG RATINGS



Total Sales

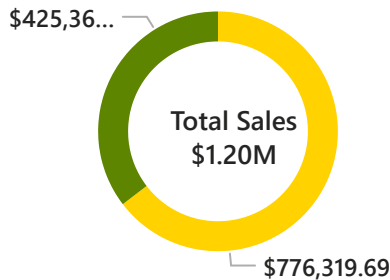
Average\_sales

No\_of\_items

AVG\_Rating

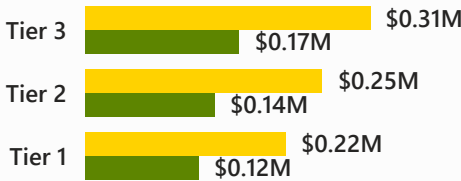
FAT CONTECNT

Low Fat Regular




FAT BY OUTLET

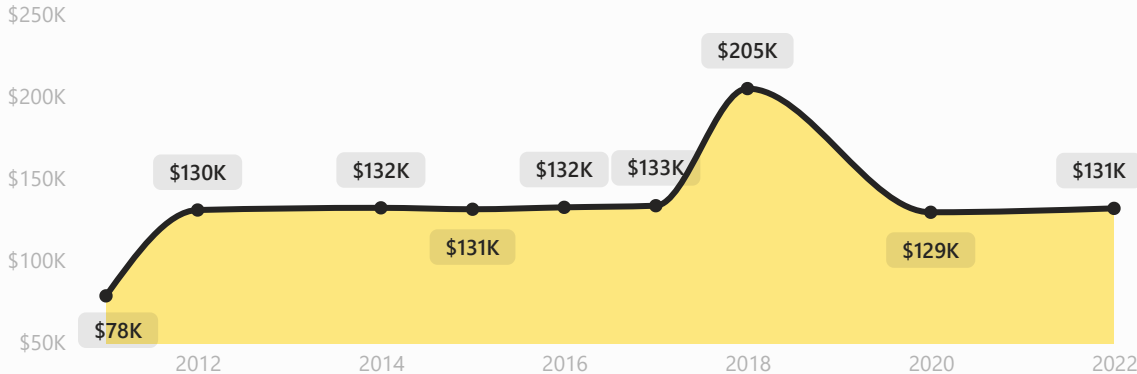
Low Fat Regular



ITEM TYPE

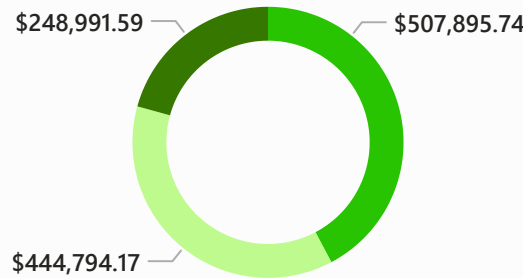


OUTLET ESTABLISHMENT

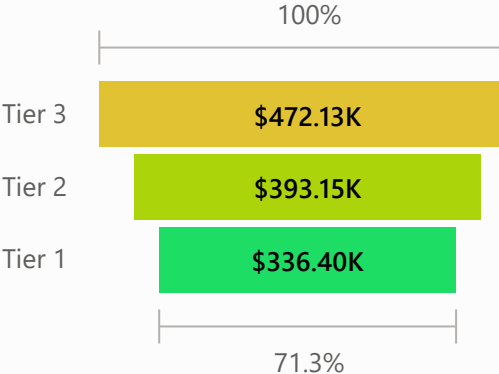


OUTLET SIZES

Medium Small High



OUTLET LOCATION



OUTLET TYPE

Outlet Type	Total Sales	No_of_items	Average_sales	AVG_Rating	Item Visibility
Supermarket Type3	\$130.71K	935	\$140	4	0.06
Supermarket Type1	\$787.55K	5577	\$141	4	0.06
Grocery Store	\$151.94K	1083	\$140	4	0.10
Supermarket Type2	\$131.48K	928	\$142	4	0.06