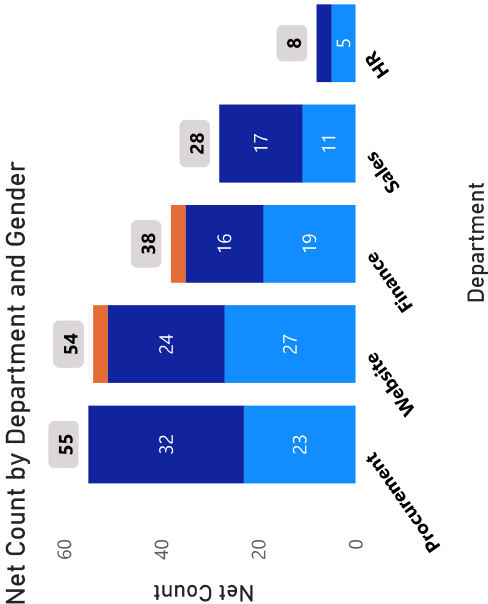
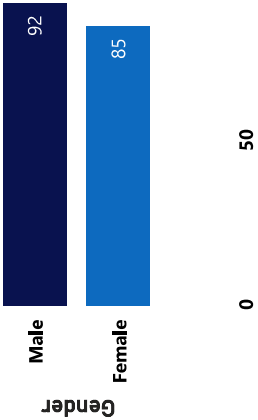
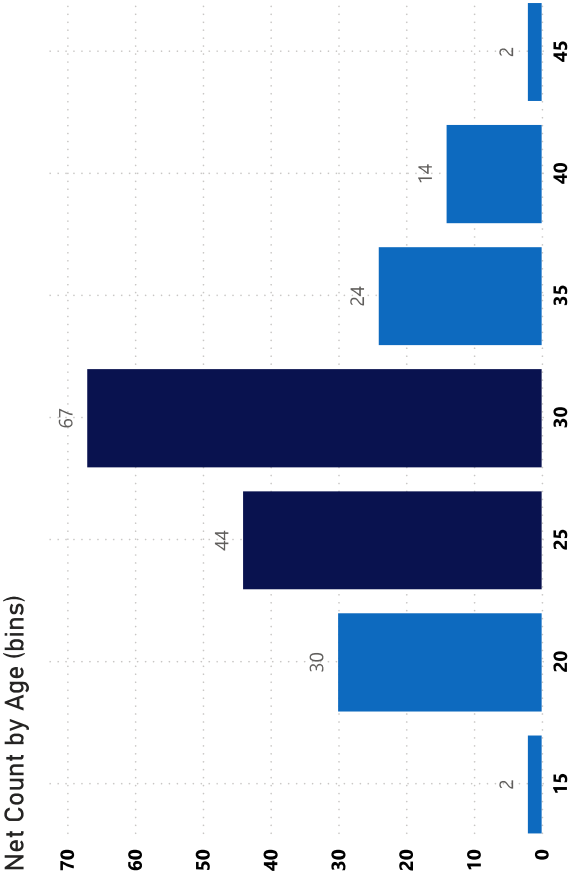


Net Count by Gender

Count of Gender 85 92





Country >
☐ IND
☒ NZ

Department	Min Salary	Max Salary	Average Salary
Finance	\$48,170	\$1,15,440	\$72,473
HR	\$45,510	\$1,19,110	\$89,650
Procurement	\$37,920	\$1,15,920	\$81,223
Sales	\$36,040	\$1,12,780	\$67,866
Website	\$33,920	\$1,18,840	\$78,754
Total	\$33,920	\$1,19,110	\$76,979

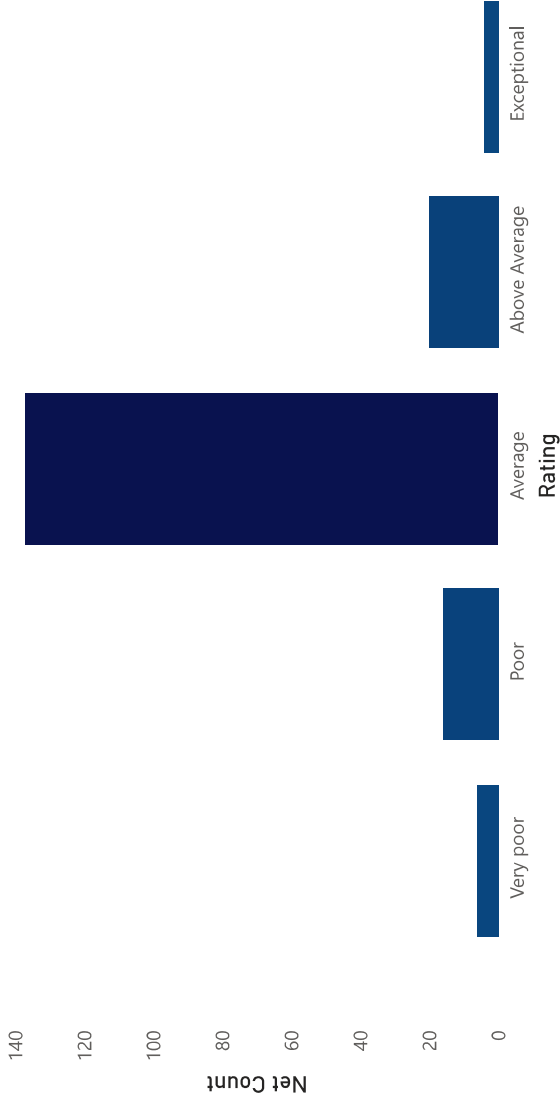
Name	Sum of Salary	Gender
Ewart Laphorn	\$1,19,110	Female
Tawnya Tickel	\$1,18,840	Male
Valentia Etteridge	\$1,18,100	Female
Roddy Speechley	\$1,15,920	Male
Benny Karolovsky	\$1,15,440	Other
Total	\$5,87,410	

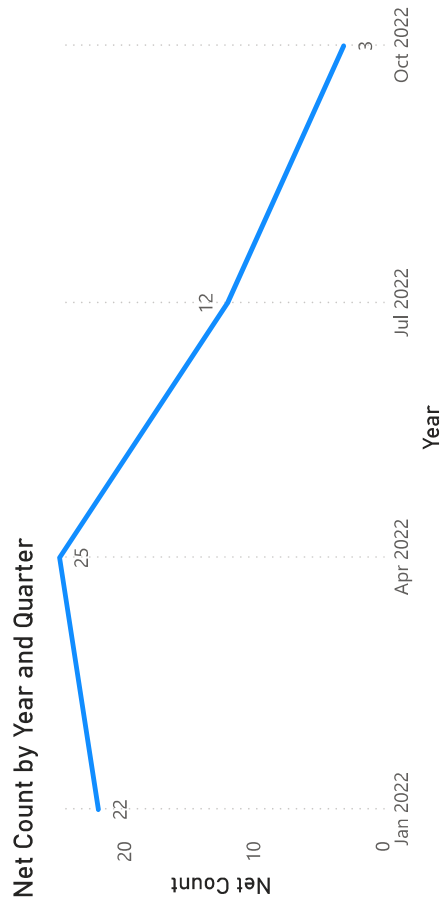
Country
☐ IND
☒ NZ



Net Count by Rating

Net Count 4 137





Name	Rating	Sum of Salary	Date Joined
Florinda Grace	Average	\$45,510	23 July 2021
Fullara Sushanti Mokate	Average	\$62,780	13 September 2020
Total		\$1,08,290	

First ...
☐ A
☐ B
☐ C
☐ D
☐ E
☒ F
☐ G
☐ H
☐ I

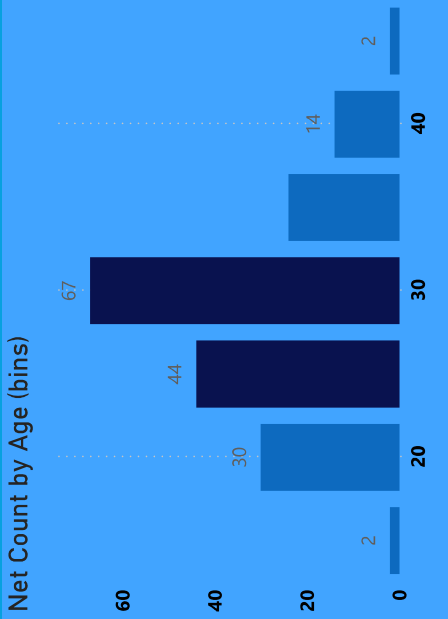
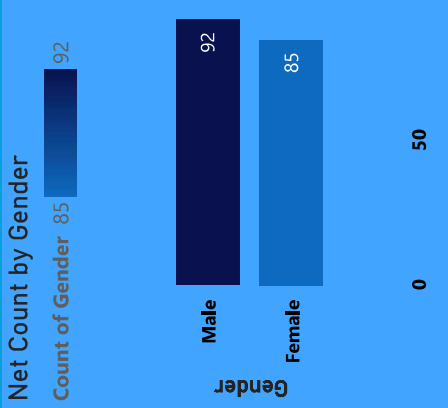

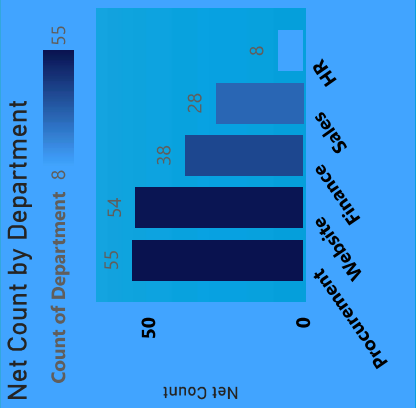
2

Net Count

Sum of Salary by Rating



Employee Data Overview



Country

☐ IND

☐ NZ


183

Net Count

\$77K

Average Salary

Department	Min Salary	Max Salary	Average Salary
HR	\$45,510	\$1,19,110	\$89,650
Website	\$33,920	\$1,18,840	\$78,754
Procurement	\$37,920	\$1,15,920	\$81,794
Finance	\$48,170	\$1,15,440	\$72,473
Sales	\$36,040	\$1,12,780	\$67,866
Total	\$33,920	\$1,19,110	\$77,174

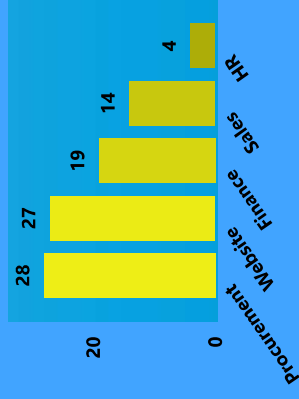


Employee Data Overview

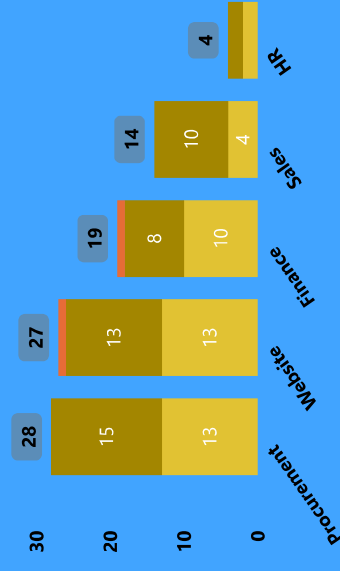
Country
IND
NZ

Net Count by Department

Count of Department 4



Net Count by Department and Gender



92

Net Count

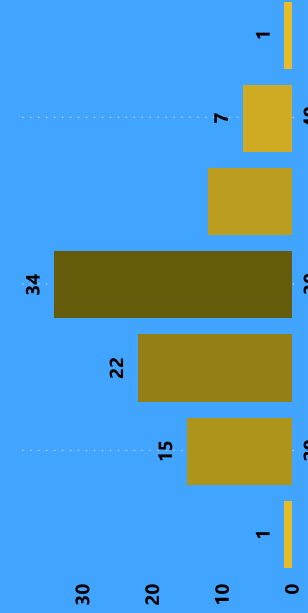
\$77K

Average Salary

Department	Min Salary	Max Salary	Average Salary
HR	\$45,510	\$1,19,110	\$89,650
Procurement	\$37,920	\$1,15,920	\$82,345
Website	\$33,920	\$1,18,840	\$78,754
Finance	\$48,170	\$1,15,440	\$72,473
Sales	\$36,040	\$1,12,780	\$67,866
Total	\$33,920	\$1,19,110	\$77,367


Net Count by Age (bins)

Net Count 1



Net Count by Rating

Net Count 2



Net Count by Gender

