



Dash Board

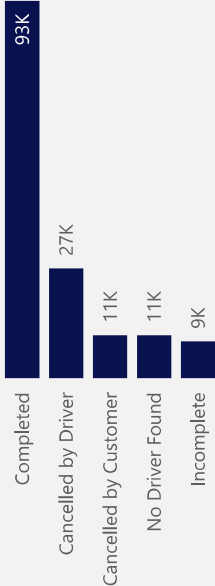
Uber



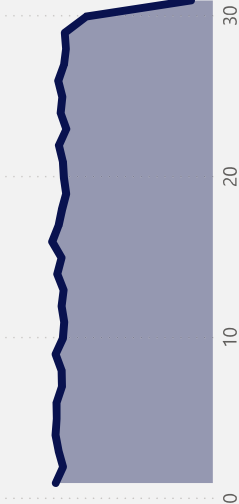
Uber



Count of Customer ID by Booking Status



Count of Booking ID by Day



01-01-2024 30-12-2024



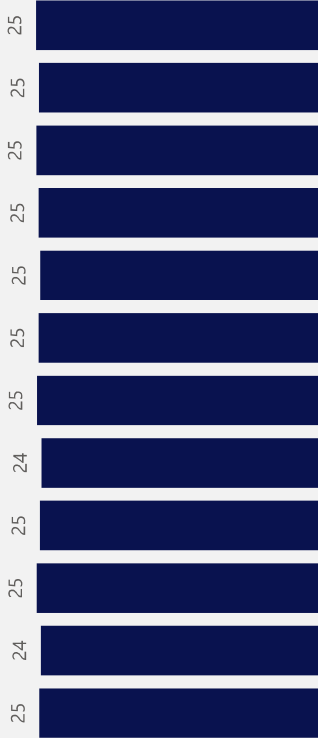
150K

Count of Customer ID

150K


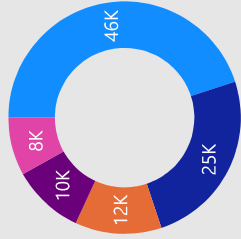
Count of Booking ID

Average of Ride Distance by Year, Quarter and Month


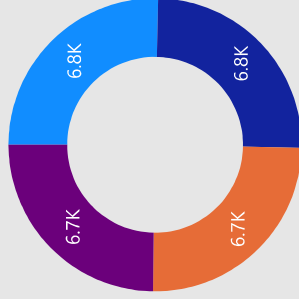
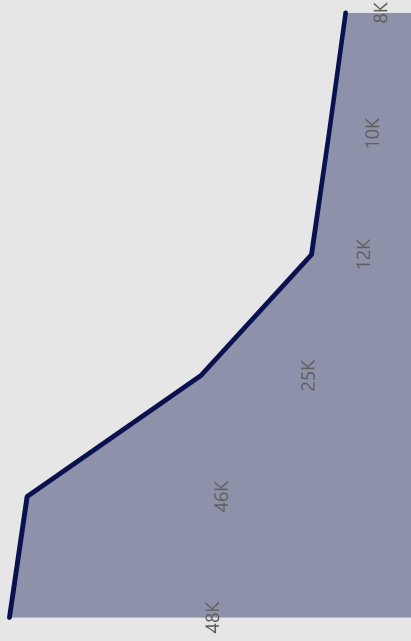


Top customers by booking value

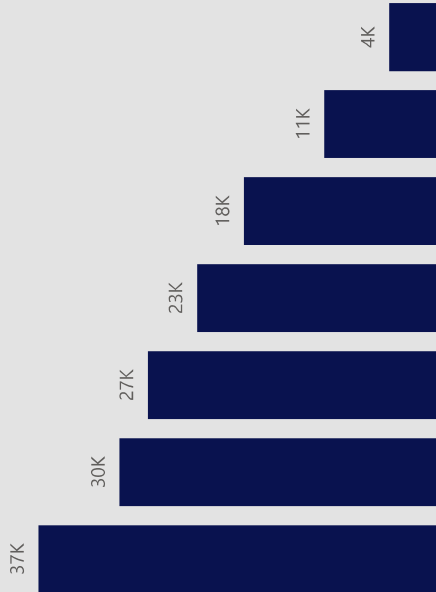
Customer ID	Booking Status
"CID2674107"	Completed
"CID2706299"	Completed
"CID2978596"	Completed
"CID4843078"	Completed
"CID7828101"	Completed



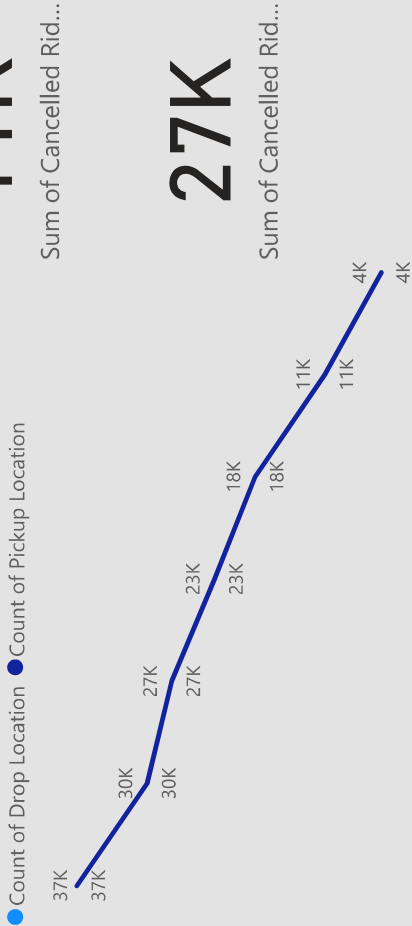
Date _____



Count of Customer ID by Vehicle Type



Count of Drop Location and Count of Pickup Location by Vehicle Type



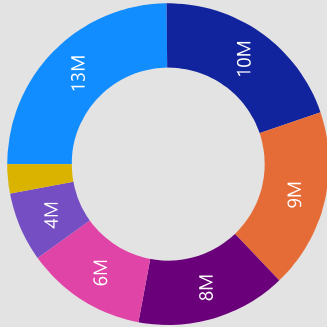
11K

Sum of Cancelled Rid...

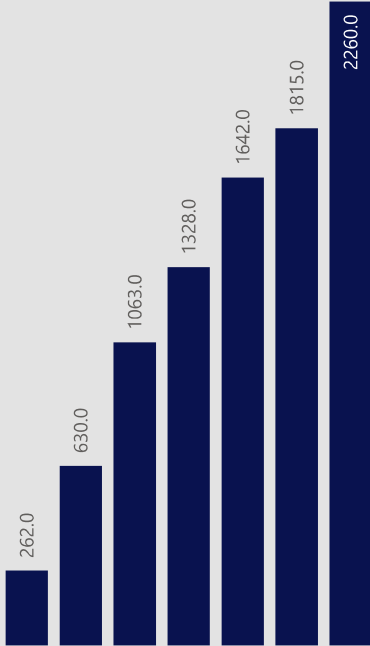
27K

Sum of Cancelled Rid...

Sum of Booking Value by Vehicle Type



Sum of Incomplete Rides by Vehicle Type




47M

Sum of Booking Value

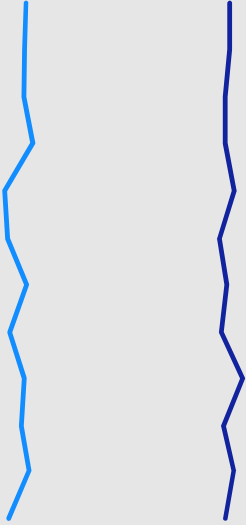
9K

Sum of Incomplete Ri...

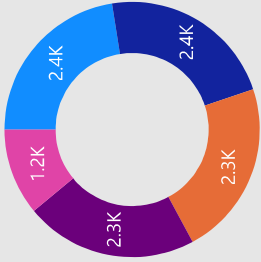
Count of Customer ID by Driver Ratings (bins) and Customer Rating (bins)



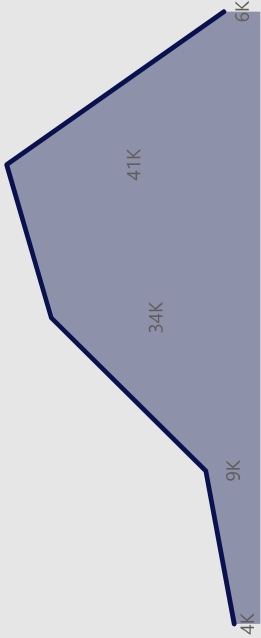
Sum of Cancelled Rides by Driver and Sum of Cancelled Rides by Customer by Year, Quarter and Month



customer cancellations



Count of Customer ID by Customer Rating (bins)



Customer ID	Sum of Customer Rating
"CID8727691"	14.40
"CID4523979"	13.70
"CID7828101"	12.50
"CID6294729"	10.00
"CID8644160"	10.00
Total	60.60

4

Average of Customer Rating

4

Average of Driver Ratings