





# IIT Madras B.S. Degree



## Hall Ticket for

2024 Oct27: IIT M AN EXAM QDF2  
MLT (Diploma Level)

Candidate Name	HEMENDRA KUMAR SHARMA				
Roll No	DS22F2000984	Seating Number	10100213		
Date of Birth	10-02-1972				
PwD Status	No	Compensatory Time Required	Yes	Scribe Required N.A	
Exam Date	Sunday, 27 October, 2024				
Reporting Time	01:00 P.M. IST	Gate Closure	02:30 P.M. IST		
Exam Timing	Refer to Table in Page 2	Shift	Afternoon		
Test Centre Name	iON Digital Zone iDZ 2 Sector 62				
Test Centre Address	C30/7A, SECTOR 62, , Noida, Uttar Pradesh, India - 201309				
					
IIT Madras B.S. Degree Coordinator					

## IITM B.S. Degree Exams - 27 October, 2024

### General Instructions for candidates

(All timings mentioned here are in IST)

**DRESS CODE:** Candidates are expected to come in professional attire to write the exams. Candidates wearing SHORTS will NOT be permitted inside the exam hall

**AT THE EXAM CENTRE:** If you encounter any issues with respect to the computer or exam officials, kindly contact the IIT MADRAS exam representative, who will be available at the centre.

### HALL TICKET AND ENTRY:

- The Hall Ticket must be presented for verification along with one original printed photo identification containing your Date of Birth (not photocopy or scanned copy). Examples of acceptable photo identification documents are B.S. degree ID card, College ID, Employee ID, Driving License, Passport, PAN card, Voter ID, Aadhaar-ID. Printed copy of the hall ticket and original photo id card should be brought to the exam centre. Hall ticket and id card copies on the phone will not be permitted.
- This Hall Ticket is valid only if the candidate's photograph and signature images are visible. To ensure this, print the Hall Ticket on A4 sized paper using a laser printer, preferably a colour photo printer.
- ON THE TOP PART OF YOUR SCREEN, YOU WILL SEE THE EXAM SUBJECTS SHOWN AS ONE OR MORE SECTIONS WITHIN THE QUESTION PAPER. CLICK ON THE ARROWS AT BOTH ENDS TO LOCATE YOUR SUBJECT(S) FOR THE EXAM. SELECT ONLY THE SECTIONS/SUBJECTS RELEVANT TO YOU AND ANSWER. IF YOU ANSWER ANY OTHER SUBJECTS NOT ELIGIBLE FOR YOU, IT WILL NOT BE CONSIDERED OR COUNTED.
- TIMELINE:** 1:00 pm - Report to the examination venue | 1:40 pm - Candidates will be permitted to occupy their allotted seats | 1:50 pm - Candidates can login and start reading instructions prior to the examination | 2:00 pm - Exam starts | 2:30 pm - Gate closes, candidates will not be allowed after this time | 3:30 pm Submit button will be enabled | The EXAM END TIME depends on the number of subjects you will be writing exams for.

AN	1 or 2 Subjects
Exam Duration	2 hrs
Exam Start Timing	2:00 PM
Exam End timing	4:00 PM
Submit Button	3:30 PM
Gate Close	2:30 PM

**All timings given here are in IST**

- Candidates will be permitted to appear for the examination ONLY after their credentials are verified by center officials.
- Candidates are advised to locate the examination center at least a day prior to the examination, so that they can reach the center on time for the examination.

#### **STATIONERY REQUIREMENTS:**

- A4 sheets will be provided to candidates for rough work. Candidates have to write their name and registration number on the A4 Sheets before they start using it. The A4 sheets must be returned to the invigilator at the end of the examination.
- On-screen calculator will be available during the exam. Candidates are advised to familiarize themselves with this virtual Scientific calculator well ahead of the exam. Link: <https://www.tcsion.com/OnlineAssessment/ScientificCalculator/Calculator.html>
- You should bring your own pen/pencil; it will NOT be given at the examination centre.

#### **PERMITTED:**

- You may bring non-electronic vehicle keys inside the exam hall.
- You are advised to carry your own drinking water in a transparent bottle.
- Candidates are allowed to bring sanitizer in a small transparent bottle.

#### **NOT PERMITTED:**

- Watches, wallets, mobile phones, Bluetooth devices, microphones, pagers, health bands or any other electronic gadgets, any printed/blank/handwritten paper, log tables, writing pads, scales, geometry/pencil-boxes, pouches, calculators, pen drives, electronic pens, handbags, goggles, electronic vehicle keys or similar such items are NOT allowed inside the examination centre. There may not be any facility for the safekeeping of these devices outside the examination hall; it will be prudent not to bring valuables to the examination center. Candidates will not be permitted to carry any food items in the exam centre. We suggest that you bring a bag to keep routine belongings outside the exam hall. Neither IIT Madras nor the exam provider takes responsibility for the bag and the belongings. You may keep it outside at your own risk.


#### **MANDATORY:**

- Hall tickets have to be returned to the invigilator before leaving the exam hall. No paper can be taken out of the exam hall.
- Press the SUBMIT button on the computer after you have completed the exam.

#### **IMPORTANT:**

- A basic code of conduct during the exam should be followed, failing which, IIT Madras reserves the right to take appropriate action.
- In case the exam is delayed due to any unforeseen circumstances, IIT Madras will decide on the appropriate course of action as it deems fit.

**I hereby acknowledge that I have read, understood and agree to follow the above mentioned instructions.**

  
Signature of the Candidate