

FLIPMART SALES DASHBOARD

Year, Quarter, Month,...

☐ Select all

✓ ☐ 2019

✓ ☐ 2020

✓ ☐ 2021

Shipping Mode

☒ Select all

☐ First Class

☒ Same Day

☐ Second Class

☐ Standard Class

Top 10 Sub Category

Sub-Category	Sum of Sales
Accessories	43,798.50
Appliances	64,026.13
Art	22,038.84
Bookcases	75,554.85
Chairs	81,402.43
Copiers	82,449.64
Machines	48,122.15
Phones	96,504.60
Total	5,85,558.56

667.20K

Total Sales

76.17K

Total Profit


9230

Total Quantity

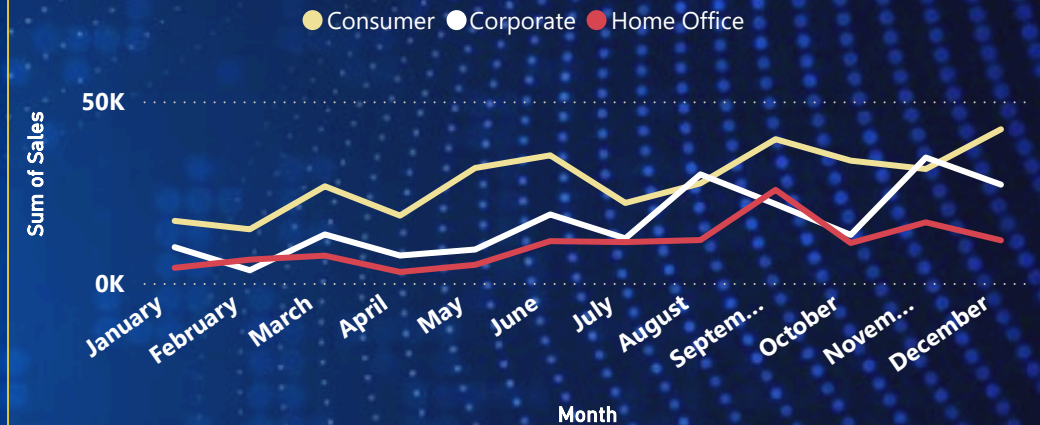
2701

Transaction

Total of Sales by Shipping Mode

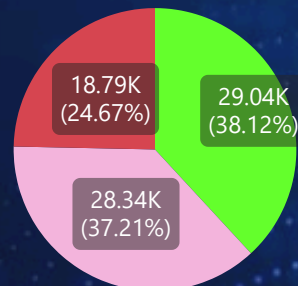


Sum of Sales by Month and Segment



Sum of Profit by Category

● Technology ● Office Supplies ● Furniture



Sum of Sales by Country

