



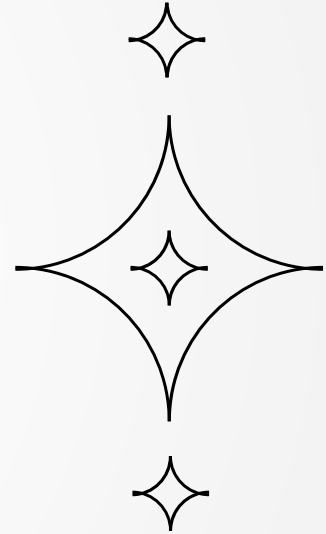
**TOPSTECHNOLOGIES**

Training | Outsourcing | Placement | Study Abroad

# Professional Grooming

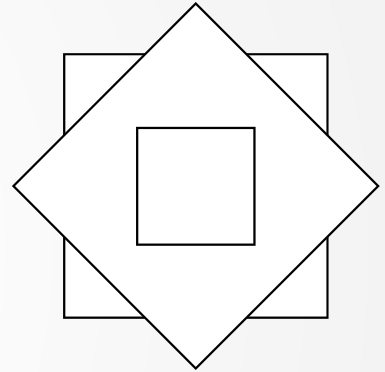
**Presented By:-**

**PATEL SAPNA OM.**



# Table of Content

- Introduction
- Why is Professional Grooming Important?
- Key Elements of Professional Grooming
- Personal Hygiene
- Dress Code – What to Wear?
- Accessories and Appearance
- Effective Body Language
- Communication & Etiquette
- Group Discussions (GD) Grooming
- Common Mistakes to Avoid
- Benefits of Good Grooming
- Final Grooming Checklist
- Conclusion



# Introduction

- ✓ Grooming and effective body language are essential components of making a positive impression in professional settings.
- ✓ By focusing on grooming tips, appropriate attire, and mastering body language, individuals can enhance their confidence and improve perceptions during interviews and professional interactions.
- ✓ "You never get a second chance to make a first impression."
- ✓ Professional grooming is about creating a lasting positive image.
- ✓ It reflects your discipline, attitude, and readiness for the corporate world.




# Why is Professional Grooming Important?

- ✓ Creates positive first impressions.
- ✓ Boosts self-confidence.
- ✓ Increases chances of selection in interviews and group discussions.
- ✓ Enhances professional credibility.
- ✓ Helps you fit into corporate culture.
- ✓ Maintaining a neat and clean appearance.
- ✓ Presenting yourself with confidence and professionalism.
- ✓ Developing positive body language.
- ✓ Enhancing communication skills.



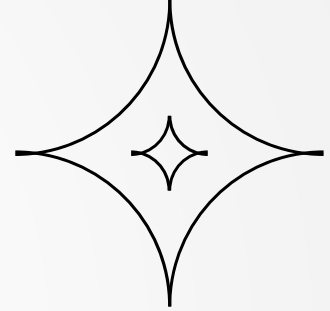
# Key Elements of Professional Grooming



Category	Key Tips
Appearance	Dress appropriately, hygiene
Communication	Clear, respectful language
Body Language	Eye contact, posture
Etiquette	Politeness, punctuality


# Personal Hygiene

- ✓ Daily shower and use of deodorant.
- ✓ Clean, trimmed nails.
- ✓ Fresh breath and oral hygiene.
- ✓ Well-groomed hair (neat style).
- ✓ Ironed clothes and clean shoes.



# Dress Code – What to Wear?

For Men	For Women
Formal shirt & trousers	Formal kurti, saree, or suit
Tie (optional but good)	Minimal, natural makeup
Polished formal shoes	Closed-toe formal shoes
Clean shave or trimmed beard	Simple jewelry

 **Tip:** Dress according to the company culture and job role.

## Accessories and Appearance

- ✓ Avoid loud or flashy accessories.
- ✓ Keep hairstyles professional.
- ✓ Wear a simple watch.
- ✓ Light perfume-nothing overpowering.

## Effective Body Language

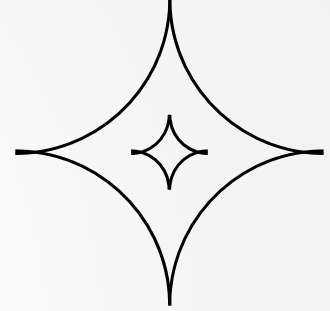
- ✓ Walk tall and confidently.
- ✓ Confident posture.
- ✓ Smile naturally.
- ✓ Maintain appropriate eye contact.
- ✓ Avoid nervous habits.
- ✓ Firm handshake.

**🔔 Remember:** Actions speak louder than words!



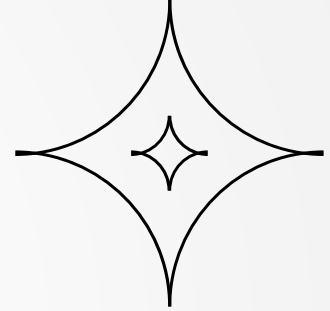
# Communication & Etiquette

- ✓ Greet politely and professional (Good Morning/Afternoon).
- ✓ Speak with clarity and confidence.
- ✓ Listen actively without interrupting.
- ✓ Thank the panel after the interview.
- ✓ Keep your phone silent/off during interactions.



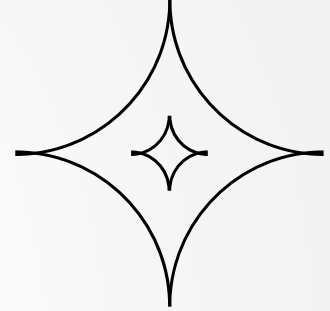
# Group Discussions (GD) Grooming

- ✓ Stay calm and composed.
- ✓ Do not interrupt others.
- ✓ Respect different opinions.
- ✓ Be assertive, not aggressive.
- ✓ Dress professionally-GD is also an assessment of personality.



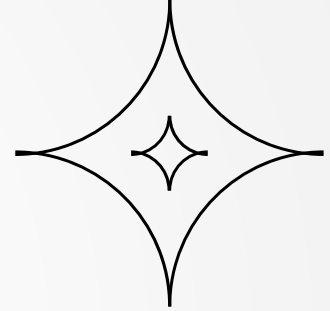
# Common Mistakes to Avoid

- ✓ Overdressing or underdressing.
- ✓ Poor hygiene.
- ✓ Negative body language.
- ✓ Interrupting the interviewer.
- ✓ Overusing technical jargon.
- ✓ Wearing wrinkled or casual clothes.
- ✓ Using slang or informal language.
- ✓ Overconfidence or arrogance.
- ✓ Poor time management on test/interview day.
- ✓ Ignoring small details (bad breath, unpolished shoes).



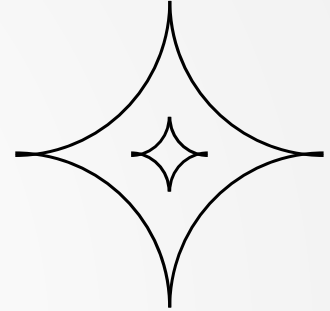
# Benefits of Good Grooming

- ✓ Increases your professional appeal.
- ✓ Builds trust and respect.
- ✓ Shows you value the opportunity.
- ✓ Helps reduce nervousness-when you look good, you feel good!
- ✓ Keeps you interview-ready anytime.
- ✓ Creates a positive mindset.
- ✓ Shows seriousness and preparation.
- ✓ Boosts self-confidence during group discussions and interviews.
- ✓ Improves overall performance.



# Final Grooming Checklist

- ✓ Clean, professional attire.
- ✓ Polite greetings.
- ✓ Positive body language.
- ✓ Well-organized documents.
- ✓ Calm and focused mindset.



# Conclusion

- ✓ Grooming is not just about looks; it's about attitude.
- ✓ Professional grooming opens doors.
- ✓ Be the best version of yourself, inside and out.
- ✓ Professional grooming is **not just about looks**, it's about:
  - Self-discipline.
  - Respect for yourself and others.
  - Being mentally, emotionally, and physically prepared for opportunities.

**"Dress for the job you want, not the job you have."**

