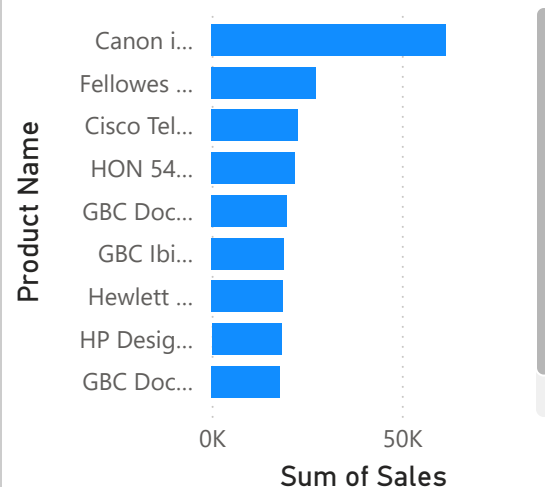
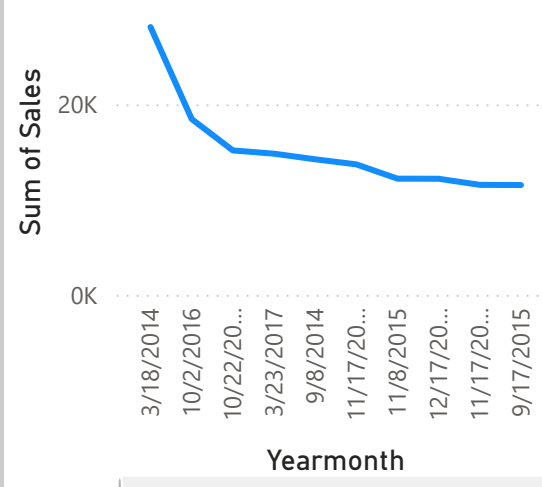


Superstore Sales Performance Dashboard

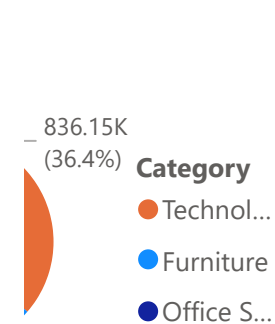
Sum of Sales by Product Name



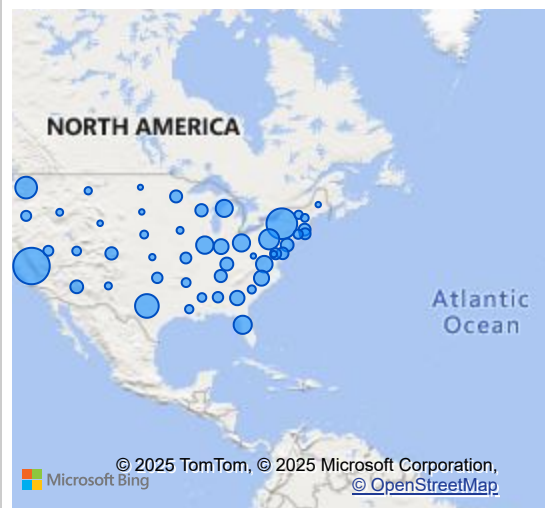
Sum of Sales by Yearmonth



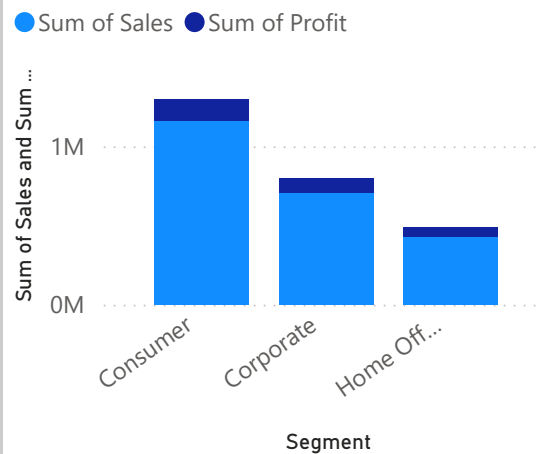
ategory



Sum of Sales by State



Sum of Sales and Sum of Profit by Segment



| Category | Sum of Profit | Sum of Sales |
|-------------------|--------------------|---------------------|
| + Furniture | 18,451.27 | 7,41,999.80 |
| + Office Supplies | 1,22,490.80 | 7,19,047.03 |
| + Technology | 1,45,454.95 | 8,36,154.03 |
| Total | 2,86,397.02 | 22,97,200.86 |