

Name: Nikitha B


Roll No: 230701211





WEB PROGRAMMING ASSIGNMENT 1

Title: Simple Travel Blog Website using HTML

The objective of this assignment is to create a simple web page that demonstrates the usage of common HTML tags such as <p>,
, , <hr>, comments, , , <header>, <footer>, <nav>, <aside>, and <article>. This project helps in understanding the structure and layout of a basic HTML page and how different tags contribute to the web content.

CODE:

> index.html >  html

```
1  <!DOCTYPE html>
2  <html lang="en">
3  <head>
4    <meta charset="UTF-8">
5    <title>My Travel Blog</title>
6    <style>
7      body {
8        font-family: Arial, sans-serif;
9        margin: 0;
10       padding: 0;
11     }
12
13     header, nav, footer, aside, article {
14       padding: 15px;
15       margin: 10px;
16       border-radius: 5px;
17     }
18
19     header {
20       background-color:  #f2b705;
21     }
22
23     nav {
24       background-color:  #ddd;
25     }
26
27     aside {
28       background-color:  #f7f7f7;
29     }
30
31     article {
32       background-color:  #e0f7fa;
33     }
```

```
<style>

  article {
    background-color: #e0f7fa;
  }

  footer {
    background-color: #555;
    color: white;
    text-align: center;
  }
</style>
</head>
<body>

  <!-- Header section: Usually includes the site title or logo -->
  <header>
    <h1>🌍 My Travel Blog</h1>
    <p>Exploring the world, one step at a time.</p>
  </header>

  <!-- Navigation bar for internal links -->
  <nav>
    <p><strong>Navigate:</strong></p>
    <ul>
      <li><a href="#japan">Trip to Japan</a></li>
      <li><a href="#france">Trip to France</a></li>
    </ul>
  </nav>

  <!-- Main content with articles -->
  <main>
```

```
body>
```

```
<!-- Main content with articles -->
```

```
<main>
```

```
<!-- Article: Japan Trip -->
```

```
<article id="japan">
```

```
<h2>Trip to Japan</h2>
```

```
<!-- Paragraphs with <br> for line breaks -->
```

```
<p>
```

```
  I visited Japan last year. <br>
```

```
  It was an amazing experience filled with culture and great food!
```

```
</p>
```

```
<!-- Adding an image -->
```

```

```

```
<!-- Unordered list -->
```

```
<p>My favorite things in Japan:</p>
```

```
<ul>
```

```
<li>Sushi</li>
```

```
<li>Mount Fuji</li>
```

```
<li>Bullet trains</li>
```

```
</ul>
```

```
<hr> <!-- Horizontal rule to separate sections -->
```

```
</article>
```

```
<!-- Article: France Trip -->
```

```
<article id="france">
```

```
<h2>Trip to France</h2>
```

```
<p>
```

```

<!-- Article: France Trip -->
<article id="france">
  <h2>Trip to France</h2>
  <p>
    France was full of art, fashion, and architecture. <br>
    The Eiffel Tower was stunning!
  </p>

  <img src="https://www.tripsavvy.com/thmb/GKyG-p3qSCWFgl9d-YBF6sLRIrY=/5760x3840/filters:fill(au

  <!-- Ordered list -->
  <p>Top 3 places I visited in France:</p>
  <ol>
    <li>Paris</li>
    <li>Louvre Museum</li>
    <li>Nice</li>
  </ol>

  <hr>
</article>
/main>

!-- Aside section for extra info or tips -->
<aside>
  <h3>Travel Tip 📌</h3>
  <p>Always carry a portable charger and a water bottle while exploring!</p>
</aside>

!-- Footer section -->
<footer>

```

```

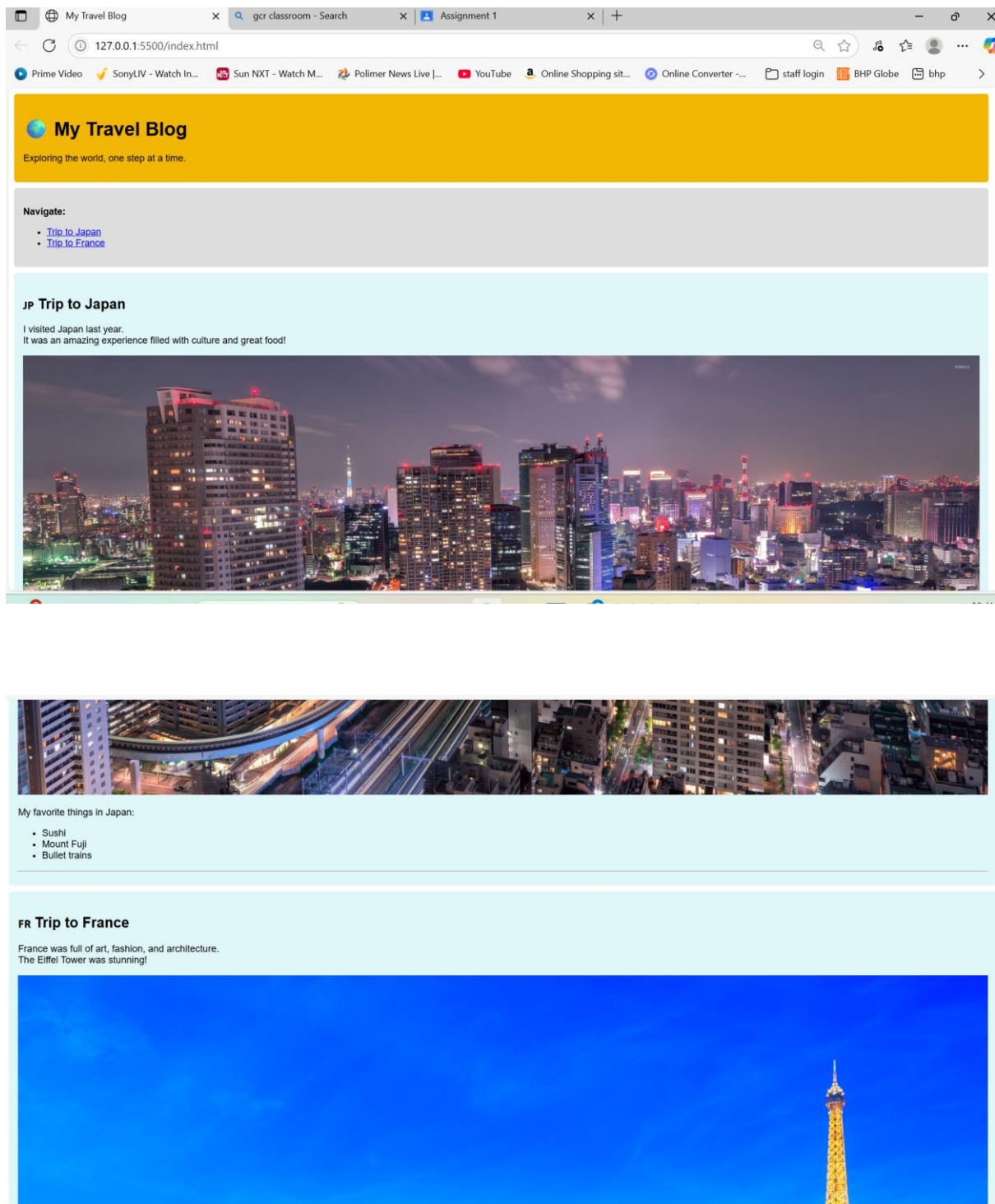
</aside>

<!-- Footer section -->
<footer>
  <p>&copy; 2025 My Travel Blog | All Rights Reserved</p>
</footer>

<!-- This is an HTML comment. It's not visible in the browser, but helps explain the code. -->
</body>
</html>

```

OUTPUT:





Top 3 places I visited in France:

1. Paris
2. Louvre Museum
3. Nice

Travel Tip

Always carry a portable charger and a water bottle while exploring!

