



Department of Computer Technology

Vision of the Department

To be a well-known centre for pursuing computer education through innovative pedagogy, value-based education and industry collaboration.

Mission of the Department

To establish learning ambience for ushering in computer engineering professionals in core and multidisciplinary area by developing Problem-solving skills through emerging technologies.

Session 2025-2026

| | |
|---|---|
| Vision: Dream of where you want. | Mission: Means to achieve Vision |
|---|---|

Program Educational Objectives of the program (PEO): (broad statements that describe the professional and career accomplishments)

| | | | |
|------|-----------------------------|---|--|
| PEO1 | Preparation | P: Preparation | Pep-CL abbreviation pronounce as Pep-si-IL easy to recall |
| PEO2 | Core Competence | E: Environment (Learning Environment) | |
| PEO3 | Breadth | P: Professionalism | |
| PEO4 | Professionalism | C: Core Competence | |
| PEO5 | Learning Environment | L: Breadth (Learning in diverse areas) | |

Program Outcomes (PO): (statements that describe what a student should be able to do and know by the end of a program)

Keywords of POs:

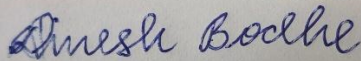

Engineering knowledge, Problem analysis, Design/development of solutions, Conduct Investigations of Complex Problems, Engineering Tool Usage, The Engineer and The World, Ethics, Individual and Collaborative Team work, Communication, Project Management and Finance, Life-Long Learning

PSO Keywords: Cutting edge technologies, Research

“I am an engineer, and I know how to apply engineering knowledge to investigate, analyse and design solutions to complex problems using tools for entire world following all ethics in a collaborative way with proper management skills throughout my life.” to contribute to the development of cutting-edge technologies and Research.

Integrity: I will adhere to the Laboratory Code of Conduct and ethics in its entirety.

Name and Signature of Student and Date (Signature and Date in Handwritten)



30/08/25



Department of Computer Technology

Vision of the Department

To be a well-known centre for pursuing computer education through innovative pedagogy, value-based education and industry collaboration.

Mission of the Department


To establish learning ambience for ushering in computer engineering professionals in core and multidisciplinary area by developing Problem-solving skills through emerging technologies.

| | | | |
|-----------------|----------------------|------------------------|----------------------------|
| Session | 2025-26 (ODD) | Course Name | Computer vision Lab |
| Semester | 5 | Course Code | CT |
| Roll No | 45 | Name of Student | Dinesh Bodhe |

| | |
|--------------------|---|
| Practical Number | 2 |
| Course Outcome | Upon successful completion of the course the students will be able to 1. Apply image enhancement and smoothing techniques to improve image quality for further analysis. 2. Extract meaningful features from images using descriptors such as HOG and SIFT. 3. Implement and evaluate modern object detection methods including YOLO and R-CNN. 4. Analyze and develop solutions for motion estimation, object recognition, and facial expression recognition using classical and learning-based methods. |
| Aim | Write a program to apply convolution process on an input image for image smoothing |
| Problem Definition | Use Matlab and Google colab for doing image soothing using Guassian filter and Average filter. |
| Theory (100 words) | Filters for image smoothing. The averaging filter is a simple smoothing technique where each pixel value is replaced by the mean of its neighbors. For example, a 3×3 averaging filter (ones(3,3)/9) assigns equal weight (1/9) to all surrounding pixels, resulting in uniform blurring and noise reduction, though edges may become less sharp. In contrast, the Gaussian filter uses a weighted average based on the Gaussian distribution (fspecial('gaussian',[5 5],1.5)), where central pixels are given higher importance than distant ones. This produces a |



| | |
|--|---|
| | smoother and more natural blur, effectively reducing noise while preserving edges better than the averaging filter. |
| Procedure and Execution (100 Words) | <p>Algorithm:</p> <ul style="list-style-type: none">• Start• Read the input image.• Convert it to grayscale and double format.• Define a 3×3 averaging filter and apply convolution.• Define a 5×5 Gaussian filter with $\sigma = 1.5$ and apply convolution.• Normalize both filtered results for display.• Display Original, Averaging Filter, and Gaussian Filter outputs side by side.• End |

| | |
|-----------------|--|
| | <pre> Code: clear; clc; close all; original_image_rgb = imread('pp.jpg'); original_image_gray = rgb2gray(original_image_rgb); original_image_double = double(original_image_gray); averaging_filter = ones(3,3) / 9; smoothed_image_avg = conv2(original_image_double, averaging_filter, 'same'); gaussian_filter = fspecial('gaussian', [5 5], 8); smoothed_image_gaussian = conv2(original_image_double, gaussian_filter, 'same'); smoothed_image_avg_norm = mat2gray(smoothed_image_avg); smoothed_image_gaussian_norm = mat2gray(smoothed_image_gaussian); figure; subplot(1,3,1), imshow(original_image_gray), title('Original Grayscale'); subplot(1,3,2), imshow(smoothed_image_avg_norm), title('Averaging Filter'); subplot(1,3,3), imshow(smoothed_image_gaussian_norm), title('Gaussian Filter'); </pre> |
| | <p>Output:</p>  |
| Output Analysis | <p>The results clearly show the effect of both filters on the image. The Averaging filter produces a uniformly blurred image where all pixels in the neighborhood contribute equally, leading to loss of sharpness but still retaining basic structures. On the other hand, the Gaussian filter provides a smoother and more natural blur because it assigns higher weights to central pixels and lower weights to those farther away.</p> |



Nagar Yuwak Shikshan Sanstha's
Yeshwantrao Chavan College of Engineering
(An Autonomous Institution affiliated to Rashtrasant Tukadoji Maharaj Nagpur University)
Hingna Road, Wanadongri, Nagpur - 441 110
NAAC A++



Ph.: 07104-237919, 234623, 329249, 329250 Fax: 07104-232376, Website: www.ycce.edu

| | |
|--|---|
| Link of student Github profile where lab assignment has | https://github.com/23070134-cmd |
|--|---|



Nagar Yuwak Shikshan Sanstha's
Yeshwantrao Chavan College of Engineering
(An Autonomous Institution affiliated to Rashtrasant Tukadoji Maharaj Nagpur University)
Hingna Road, Wanadongri, Nagpur - 441 110



NAAC A++

Ph.: 07104-237919, 234623, 329249, 329250 Fax: 07104-232376, Website: www.ycce.edu

Department of Computer Technology

Vision of the Department

To be a well-known centre for pursuing computer education through innovative pedagogy, value-based education and industry collaboration.

Mission of the Department

To establish learning ambience for ushering in computer engineering professionals in core and multidisciplinary area by developing Problem-solving skills through emerging technologies.

| been uploaded | | | | | | | | | |
|---|--|---------|------------|--|----|---|----|---|----|
| Conclusion | Both filters reduce noise, but their effects differ. The Averaging filter is simple and effective for basic smoothing, though it reduces image details. The Gaussian filter provides smoother results with less distortion, making it more suitable for practical image processing applications. | | | | | | | | |
| Plag Report (Similarity index < 12%) | <div><div><div>Sentence wise results</div><div>Matched Sources</div></div><div><table><thead><tr><th>Sources</th><th>Similarity</th></tr></thead><tbody><tr><td>Priyadarshini J L College of Engineering PULCE Nagpur http://pulce.edu.in/ Compare text</td><td>2%</td></tr><tr><td>Nagar Yuwak Shikshan Sanstha's Yeshwantrao Chavan College of Engineering https://www.ycce.edu/wp-content/uploads/2023/01/principa-dl... Compare text</td><td>2%</td></tr><tr><td>138 ML Pract1 PDF Python (Programming Language) - Scribd https://www.scribd.com/document/867363264/138-ML-pract1 Compare text</td><td>4%</td></tr></tbody></table></div><div><div>Save Report</div><div>Download Report</div><div><div>90%</div><div>Unique Content</div></div><div><div>10%</div><div>Plagiarized content</div></div><div>✓ COMPLETED</div><div>100%</div></div></div> | Sources | Similarity | Priyadarshini J L College of Engineering PULCE Nagpur http://pulce.edu.in/ Compare text | 2% | Nagar Yuwak Shikshan Sanstha's Yeshwantrao Chavan College of Engineering https://www.ycce.edu/wp-content/uploads/2023/01/principa-dl... Compare text | 2% | 138 ML Pract1 PDF Python (Programming Language) - Scribd https://www.scribd.com/document/867363264/138-ML-pract1 Compare text | 4% |
| Sources | Similarity | | | | | | | | |
| Priyadarshini J L College of Engineering PULCE Nagpur http://pulce.edu.in/ Compare text | 2% | | | | | | | | |
| Nagar Yuwak Shikshan Sanstha's Yeshwantrao Chavan College of Engineering https://www.ycce.edu/wp-content/uploads/2023/01/principa-dl... Compare text | 2% | | | | | | | | |
| 138 ML Pract1 PDF Python (Programming Language) - Scribd https://www.scribd.com/document/867363264/138-ML-pract1 Compare text | 4% | | | | | | | | |
| Date | 30/08/25 | | | | | | | | |