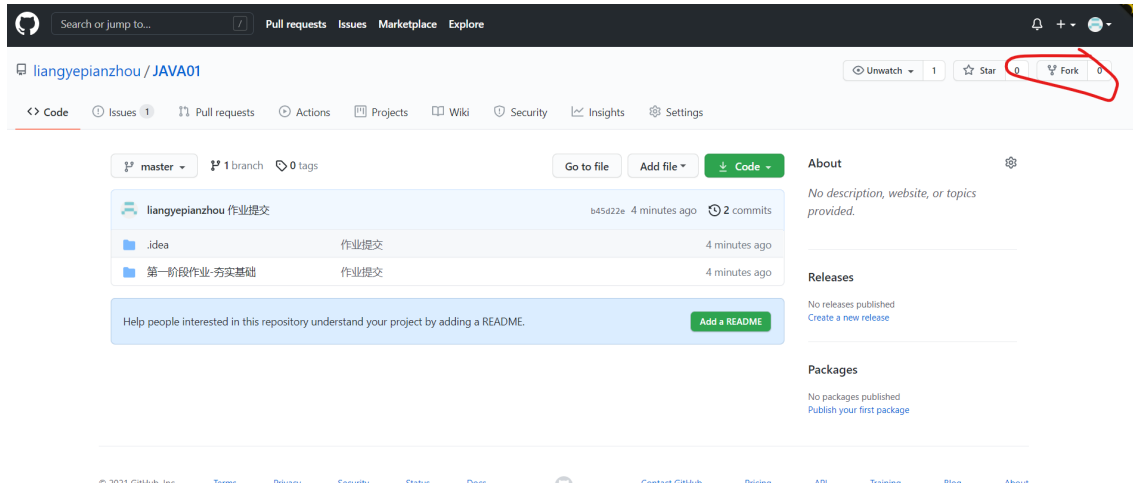
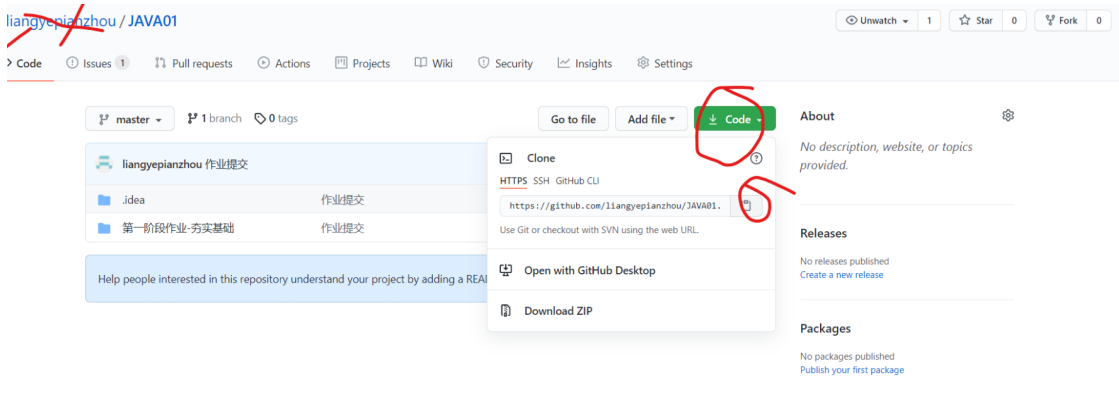


作业提交流程

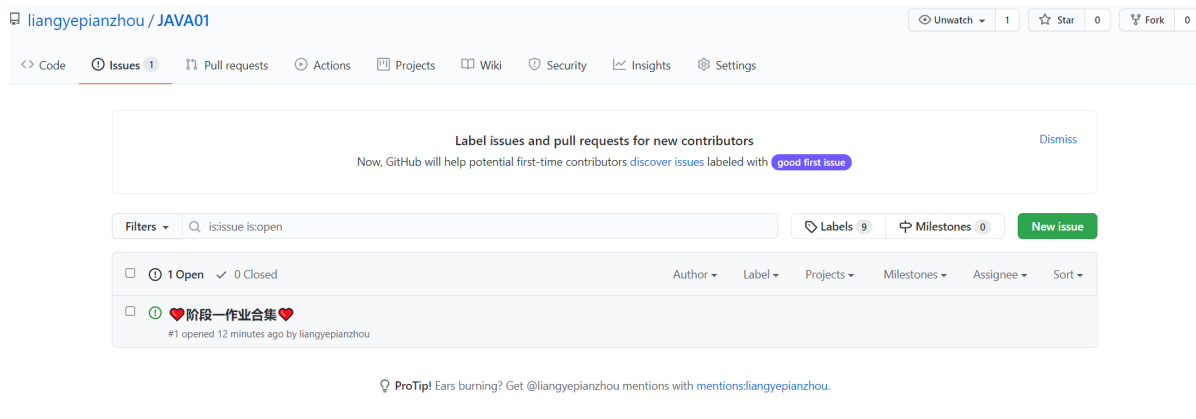
- 将作业仓库fork到自己的github上去，在自己的github的仓库分支上进行操作



- 将自己github上的此作业仓库的分支 clone到本地，修改后push到github上去（此时这里显示的不再是liangyepianzhou而是你的github账号名）



- 作业完成后将作业链接提交到issue下，点进去后拉到下方评论



❤️阶段一作业合集❤️ #1

Edit New issue

🔓 Open liangyepianzhou opened this issue 13 minutes ago · 0 comments



liangyepianzhou commented 13 minutes ago

Owner 🗨️ ⋮

将你的阶段一的作业提交到此issue下



Write Preview

H B I @ ↩

姓名: 孟祥迎
导师: 孟祥迎
作业地址: <https://github.com/liangyepianzhou/JAVA01>

Attach files by dragging & dropping, selecting or pasting them.

🔒 Close with comment

Comment

Assignees

No one—assign yourself

Labels

None yet

Projects

None yet

Milestone

No milestone

Linked pull requests

Successfully merging a pull request may close this