


# Economic Survey of Top Countries Dashboard

1991 2020

- China
- Germany
- India
- Japan
- United Kingdom
- United States

Poverty to Population Growth



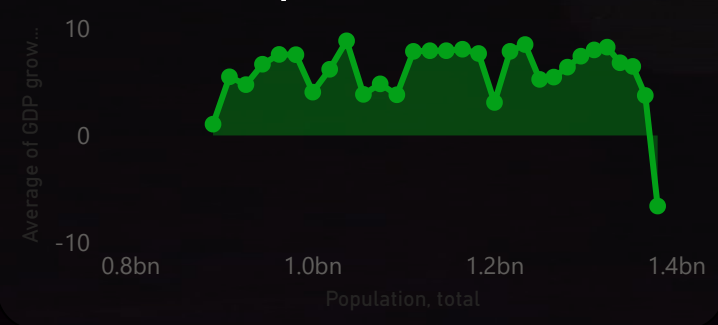
Unemployment to Population Growth



Average of GDP growth (annual %) by GDP per capita (current US\$)



Average of GDP growth (annual %) by Population, total



Unemployment, rate year wise



Country Name



0.03M

GDP per capita (current US\$)

45.76

Population growth (annual %)

142.80

Poverty headcount ratio (current US\$)

35.99T

GDP (current US\$)

# Economic Survey of Top Countries Dashboard

China

Germany

India

Japan

United Kingdom

United States

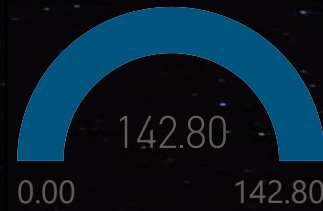
Imports



Exports



Poverty Count



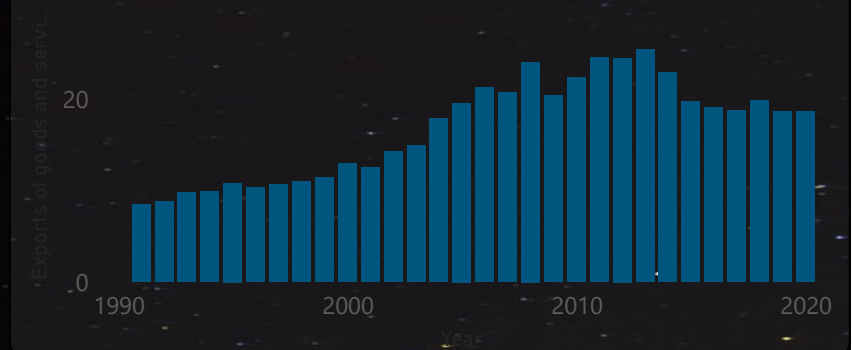
Unemployment



1991

2020

Exports of goods and services (% of GDP) by Year



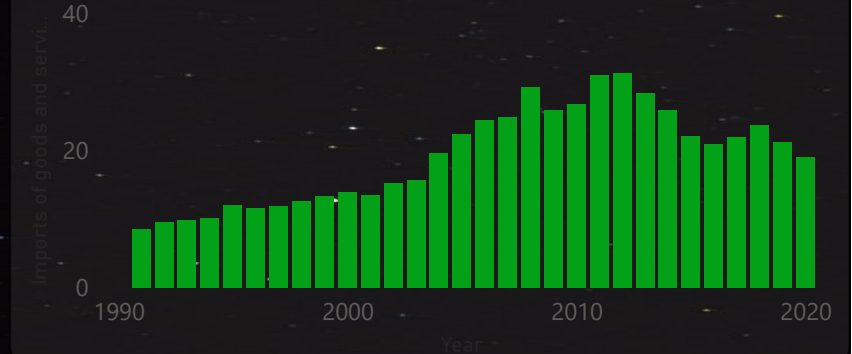
GDP by Inflation



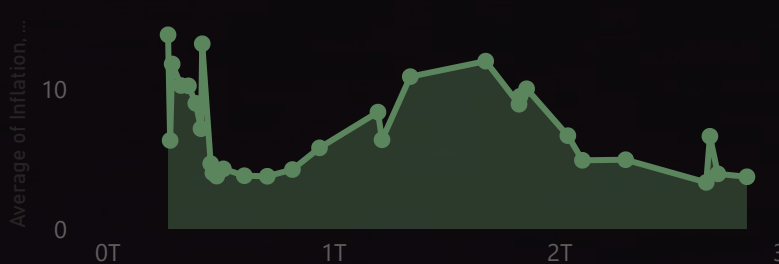
GDP by Personal Remittance



Imports of goods and services (% of GDP) by Year



GDP by Inflation



GDP by Total reserves



Life expectancy year wise

