

# **DRAWING TOOL**

## **A MINI PROJECT REPORT**

*Submitted by*

**Group/Team No: G2/T13**

**ARCHI, 2310990124,  
ARIHANT JAIN, 2310990125,  
ARMAN KALRA, 2310990126,**

*in partial fulfillment for the award of the degree*

*of*

**BACHELOR OF ENGINEERING**

*in*

**COMPUTER SCIENCE & ENGINEERING**



**CHITKARA UNIVERSITY**

**CHANDIGARH-PATIALA NATIONAL HIGHWAY  
RAJPURA (PATIALA) PUNJAB-140401 (INDIA)**

**DECEMBER,2023**

## **ABSTRACT**

Drawing tools are essential for artists, designers, and individuals who engage in creative activities. These tools enable users to express their ideas and emotions onto paper or digital media, allowing for the creation of visually appealing and meaningful artwork. This abstract explores the importance and functionality of drawing tools in facilitating artistic expression and promoting creativity.

Drawing tools encompass a wide range of instruments, such as pencils, pens, brushes, markers, charcoals, and digital styluses. Each tool offers a unique experience and produces distinct effects, enabling artists to experiment with various techniques and styles. The versatility of these tools empowers artists to bring their imagination to life, whether it be through realistic representations, abstract concepts, or imaginative creations.

Drawing tools not only aid in translating artistic visions onto a canvas, but they also help artists develop their technical skills. By utilizing different tools, artists can refine their understanding of lines, shapes, shading, and texture, enhancing their ability to convey depth and form. Moreover, the tactile nature of traditional drawing tools allows artists to establish a connection with their artwork, providing a sense of control and intimacy.

In recent years, the emergence of digital drawing tools has revolutionized the way art is created. Digital styluses and graphic tablets, coupled with software applications, have expanded the possibilities of artistic expression. These tools offer a wide range of features, including pressure sensitivity, color palettes, layering options, and the ability to easily undo or make precise adjustments. Additionally, digital drawing tools enable artists to work seamlessly across multiple platforms, facilitating collaboration and enabling the creation of complex artworks.

Drawing tools serve as vehicles for self-expression, enabling individuals to communicate their thoughts, emotions, and perspectives visually. They allow for the exploration of personal narratives and the representation of cultural, social, and political themes. Drawing tools have also been instrumental in advancing other creative fields, including architecture, industrial design, fashion design, and animation. Their application extends beyond the realm of art, permeating various aspects of human expression and innovation.

In conclusion, drawing tools are indispensable for artists and creative individuals seeking to communicate through visuals. Whether traditional or digital, these tools facilitate the transformation of artistic ideas into tangible forms. By enabling diverse techniques, enhancing technical skills, and promoting self-expression, drawing tools play a crucial role in fostering creativity and enriching the artistic landscape.

**TABLE OF CONTENTS**

<b>Sr.no</b>	<b>Section</b>	<b>Page no</b>
<b>1</b>	<b>INTRODUCTION</b>	<b>1</b>
<b>2</b>	<b>PROBLEM SOLVING</b>	<b>2</b>
<b>3</b>	<b>TECHNICAL DETAILS</b>	<b>3</b>
<b>4</b>	<b>KEY FEATUES</b>	<b>4</b>
<b>5</b>	<b>PROJECT ADVANTAGES</b>	<b>5</b>
<b>6</b>	<b>RESULTS</b>	<b>6to8</b>
<b>7</b>	<b>CONCLUSION</b>	<b>9</b>
<b>8</b>	<b>REFERANCE</b>	<b>10</b>

## 1. Introduction

Drawing tools are instruments used to create artwork or sketches by applying different types of marks on a surface. These tools vary in their purpose, materials, and techniques. Whether you are a professional artist or a hobbyist, drawing tools are essential for expressing and communicating ideas visually.

Pencils are one of the most common and versatile drawing tools. They come in various hardness levels, from soft to hard, allowing for different levels of shading and precision. Charcoal sticks and pencils are popular for creating expressive and dramatic drawings with darker tones.

Ink pens, markers, and felt-tip pens are excellent tools for creating bold, defined lines and adding vibrant colors to your drawings. They can be used for both outlining and filling in areas.

For artists looking to add texture and dimension to their artwork, different types of brushes in varying thicknesses and bristle types can be used with mediums like watercolor, acrylic, or oil paint. These brushes give artists control over stroke widths, blending colors, and creating various textures.

Other commonly used tools include erasers, which are used to remove mistakes or lighten areas of a drawing, and blending tools like tortillons or blending stumps, which help achieve smooth transitions and gradients between different tones.

Digital drawing has also become popular due to advancements in technology. Drawing tablets and software applications allow artists to create digital artwork using a stylus or a pen tool. These tools offer a wide range of digital brushes, texture options, and layers for increased flexibility and ease of editing.

Overall, drawing tools serve as a means to express creativity and bring ideas to life on paper or digitally. They offer a multitude of options for artists to experiment with different techniques and materials, making the process of drawing a truly enjoyable and fulfilling experience.

## **2. PROBLEM SOLVING**

Some problems that can be solved by using a drawing tool include:

- 1. Designing and planning:** Drawing tools are commonly used in design and planning phases of various projects, such as creating architectural blueprints, engineering designs, or graphic layouts.
- 2. Visualizing data:** Drawing tools can be used to create charts, graphs, and other visual representations of data, making it easier to interpret and analyze complex information.
- 3. Problem-solving:** Drawing tools can aid in problem-solving by allowing individuals to brainstorm and visualize potential solutions or strategies.
- 4. Artistic expression:** Drawing tools provide a medium for artists and creative individuals to express their ideas, emotions, and imagination through visual art.
- 5. Teaching and learning:** Drawing tools can be used in educational settings to illustrate concepts, create visual aids, and engage students in interactive learning activities.
- 6. Documentation and record-keeping:** Drawing tools can be used to create diagrams, sketches, or illustrations to document processes, procedures, or events for future reference.
- 7. Spatial awareness and visualization:** Drawing tools can help individuals understand and visualize spatial relationships, such as room layouts, product designs, or landscape plans.
- 8. Individual expression and enjoyment:** Drawing tools can simply be used for personal enjoyment, allowing individuals to create artwork, doodle, or express themselves visually.

### 3. TECHNICAL DETAILS

HTML, CSS, and JavaScript are used in drawing tools to provide the necessary functionality and design elements for creating and manipulating drawings on a web platform. Each of these technologies plays a specific role:

**1. HTML (Hypertext Markup Language):** HTML is used for structuring the content and layout of a drawing tool. It defines the different elements on the page, such as canvas, buttons, menus, and input fields. HTML provides the foundation for organizing and displaying the different components of the drawing tool's user interface.

**2. CSS (Cascading Style Sheets):** CSS is responsible for styling the elements defined in HTML. It allows developers to select the fonts, colors, sizes, and positioning of different UI components. CSS ensures that the drawing tool has an appealing visual design, making it attractive and easier to use.

**3. JavaScript:** JavaScript is a scripting language used to add interactivity and dynamic behavior to the drawing tool. It allows developers to program the drawing canvas and implement various functionalities, such as drawing shapes, resizing, moving, and deleting objects, and providing tools like brushes, pens, and erasers. JavaScript enables user interaction, event handling, and manipulation of the drawing canvas in real-time.

Together, HTML, CSS, and JavaScript solve several problems in a drawing tool:

**1. User Interface:** HTML provides the structure, and CSS enhances the visual appearance, resulting in a user-friendly and visually appealing interface.

**2. Canvas Manipulation:** JavaScript allows developers to create an interactive canvas, enabling users to draw, edit, and manipulate objects within the drawing tool.

**3. Tool Customization:** JavaScript helps implement various drawing tools and customization options, such as selecting different colors, brush sizes, and shapes.

**4. Saving and Exporting:** These technologies facilitate saving drawings in different formats, such as images or vector files, allowing users to download or share their creations.

Overall, HTML, CSS, and JavaScript work together to create a functional, visually appealing, and interactive drawing tool that solves the challenges of providing a web-based drawing experience.

#### 4. KEY FEATUES

The paint tool is a digital software program that allows users to create and edit images using various painting tools and techniques. It is often used by artists, designers, and illustrators to create digital artwork, illustrations, and graphics.

Some key features of paint tools include:

- 1. Brush selection:** Users can choose from a wide range of brush types such as pencil, airbrush, watercolor, and oil paint. Each brush has different characteristics and produces different effects.
- 2. Color palette:** Paint tools typically have a color palette that allows users to choose colors for their artwork. They can select colors manually or use tools like color picker to capture colors from existing images.
- 3. Layers:** Paint tools support working with layers, which are like transparent sheets that can be stacked on top of each other. This allows users to easily edit different elements of an image separately without affecting the rest of the artwork.
- 4. Effects and filters:** Paint tools often provide various effects and filters that can be applied to images, such as blurring, sharpening, adding texture, or adjusting the colors.
- 5. Import and export options:** Images created using paint tools can be saved in different file formats such as JPEG, PNG, or GIF. They can also be exported to other design software or printed.
- 6. Selection tools:** Paint tools offer different selection tools, like lasso, magic wand, or rectangular selection, to isolate specific parts of an image for editing.
- 7. Transformations:** Users can resize, rotate, flip, or distort their artwork using transformation tools. This allows them to manipulate the image to fit their desired composition.
- 8. Text tools:** Paint tools often have text tools that enable users to add and format text within their artwork.

Overall, paint tools provide a digital platform for creative expression, offering a wide range of tools and functionalities to bring ideas to life.

## 5. PROJECT ADVANTAGES

1. **Improved creativity:** Drawing tools can help improve one's creative skills by allowing them to express their thoughts and ideas visually. They provide a medium through which individuals can conceptualize and communicate complex concepts and emotions.
2. **Development of fine motor skills:** Using drawing tools requires a certain level of fine motor skills and hand-eye coordination. Regular practice with drawing tools can help improve these skills, leading to better dexterity and precision in other areas of life.
3. **Stress relief and relaxation:** Engaging in drawing activities can serve as a form of stress relief and relaxation. It allows individuals to focus their attention on the task at hand, diverting their thoughts from daily worries and providing a sense of calm and tranquility.
4. **Personal expression:** Drawing tools offer an outlet for personal expression and creativity, providing individuals with a means to visually communicate their unique perspectives and ideas. This can boost self-confidence and allow for self-discovery.
5. **Improved problem-solving skills:** Drawing tools can be used to sketch and visualize ideas, aiding in the problem-solving process. They provide a platform for brainstorming and exploring different possibilities, helping individuals think more critically and come up with innovative solutions.
6. **Versatility:** Drawing tools come in various forms, such as pencils, pens, markers, pastels, and digital drawing tablets. This versatility allows individuals to choose the medium that best suits their needs and preferences for different artistic styles and applications.
7. **Increased observation skills:** Drawing tools encourage individuals to observe their surroundings more closely, as they need to pay attention to detail and accurately represent what they see. This can enhance observational skills and improve overall attention to detail in various aspects of life.
8. **Better memory retention:** Studies have shown that drawing aids in memory retention as it engages both the creative and logical parts of the brain. Using drawing tools can help individuals remember information more effectively and make connections between different ideas.



## 6. RESULTS

Drawing app tools are essential features found in digital drawing applications that allow users to create artwork digitally. Below is an explanation of commonly used drawing app tools:

**1. Erase:** The erase tool allows users to remove parts or all of their artwork by dragging the tool over the areas they want to erase.



**2. Pencil:** The pencil tool is similar to a traditional pencil, allowing users to sketch or draw in a freehand manner.

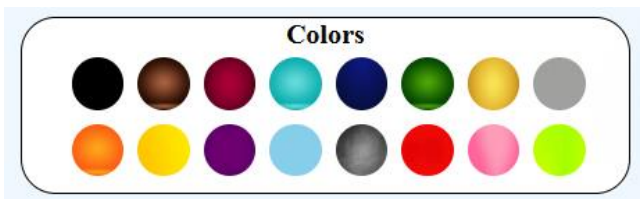


**3. Pen:** The pen tool provides a smoother and more refined stroke compared to a pencil. It's often used for detailed drawings or clean outlines.

**4. Paint:** The paint tool applies solid colors to selected areas, enabling users to fill their artwork with vibrant shades.



**5. Colors:** Drawing apps usually offer a variety of color options, such as a color wheel or a selection of pre-defined swatches, allowing users to choose their desired color for drawing.



**6. Options:** Drawing apps provide various tools and customizable options, allowing users to adjust brush sizes, opacity, blending modes, and more.


**7. Shape Tool:** The shape tool enables users to create perfect geometric shapes such as squares, circles, triangles, rectangles, and others. It ensures accurate and symmetrical drawings.



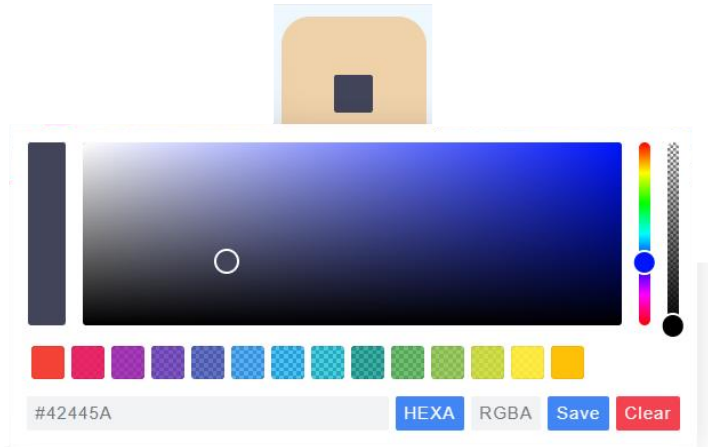
**8. Undo/Redo:** These tools allow users to revert their changes or restore previously undone actions, providing a safety net if mistakes occur during the drawing process.



**9. Brush Tool:** The brush tool allows users to create different brushstrokes and textures. It often offers a selection of brush styles, sizes, and settings to achieve desired effects.



**10. Background Color Changer:** This tool allows users to change the background color of their drawing canvas, providing flexibility to set the tone and ambiance of the artwork.



They offer a wide range of options and functionalities, empowering artists and hobbyists to create artwork digitally with precision, flexibility, and creativity.

## 7. CONCLUSION

In conclusion, a drawing tool is a valuable asset for any creative individual or team. It allows for precise and efficient creation of detailed images, illustrations, and designs. Additionally, having a dedicated team behind the development and maintenance of the tool is crucial for its success.

A dedicated team ensures that the drawing tool is regularly updated, improving its functionality and addressing any bugs or issues that may arise. They also provide technical support, helping users troubleshoot problems and make the most of the tool's features.

Moreover, a dedicated team continuously innovates and adds new features to the drawing tool, keeping it relevant and competitive in the ever-evolving creative industry. They listen to user feedback and incorporate it into future updates, ensuring that the tool meets the evolving needs and expectations of its users.

The collaboration between the dedicated team and the users is crucial for the success of the drawing tool. Through regular communication channels, such as user forums or feedback forms, users can provide their input, suggest improvements, and report any challenges they face while using the tool. This feedback loop allows the team to understand user requirements better and make the necessary adjustments to enhance the overall user experience.

Ultimately, a drawing tool with a dedicated team behind it provides a solid foundation for creative expression and productivity. It empowers artists and designers to bring their ideas to life efficiently and effectively, fostering their creativity and helping them achieve their goals.

## **8. REFERENCE**

HTML Canvas (w3schools.com)

<https://youtu.be/y84tBZo8GFo?si=zPr8vC8g6wm0ZkCf>

<https://youtu.be/FX1xb1cim7E?si=Tr5ooNL5SNZRjXIs>

JavaScript Canvas (javascripttutorial.net)