

Name : Prerana Prakash Shete.

Div : C

Roll No: 53

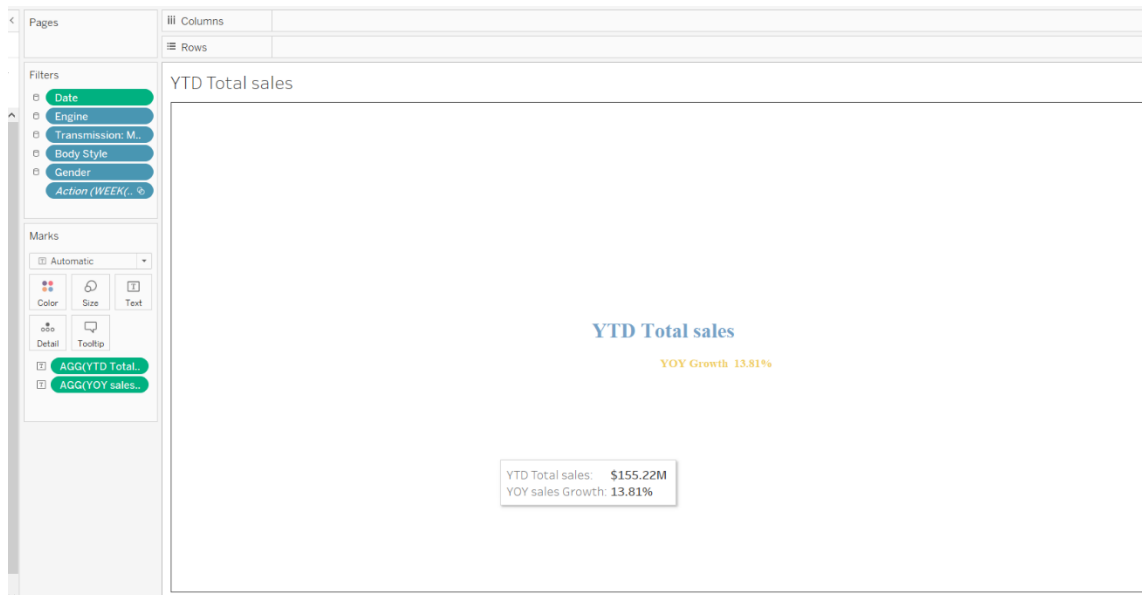
PRN : 2223010038

ISE 2 COMPONENT 1

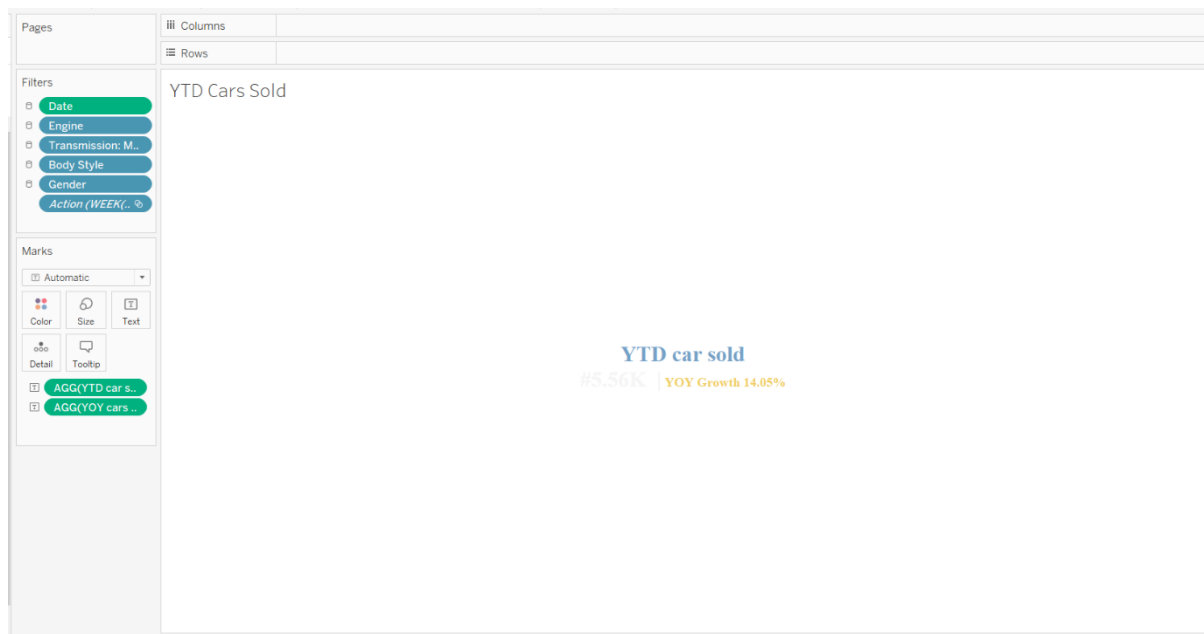
Tableau Dashboard

Sub : Car Sales Dashboard

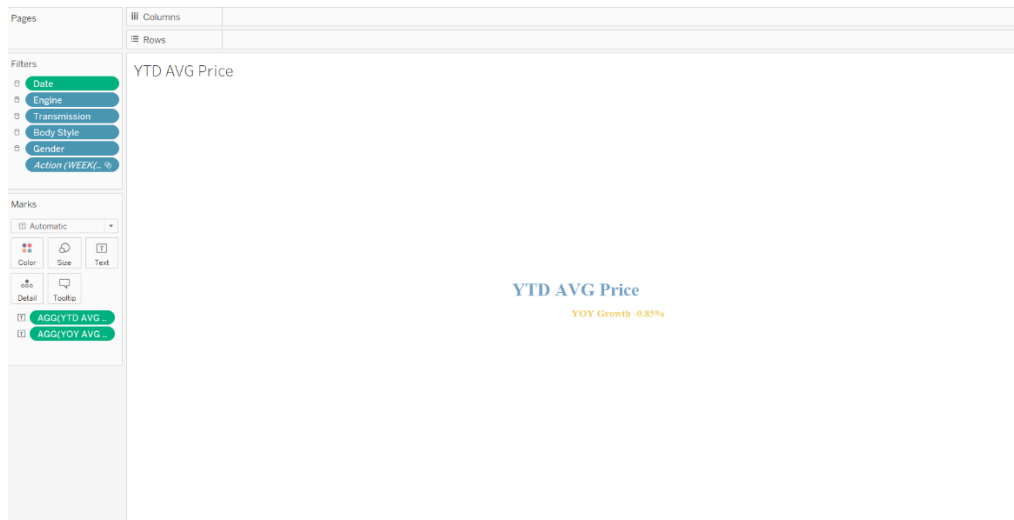
Sheet 1 :



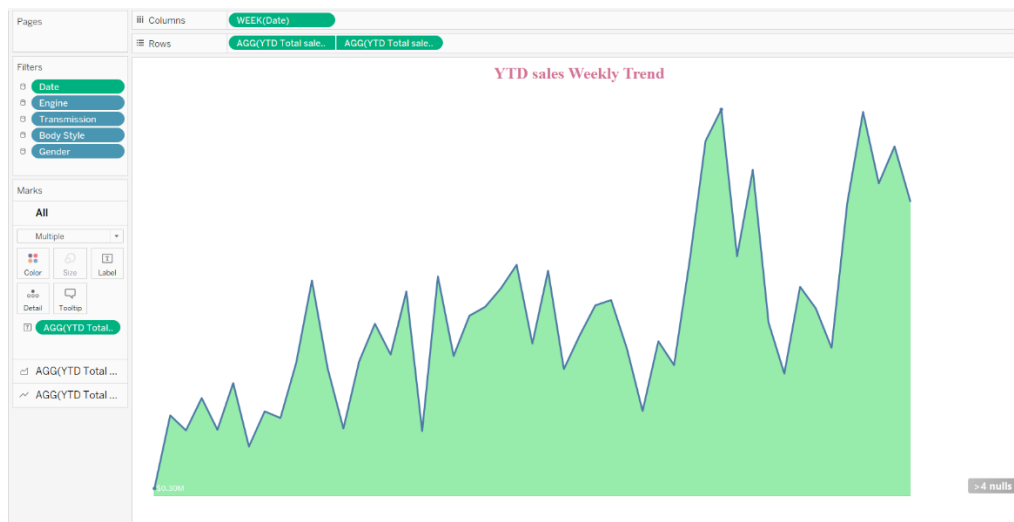
Sheet 2 :



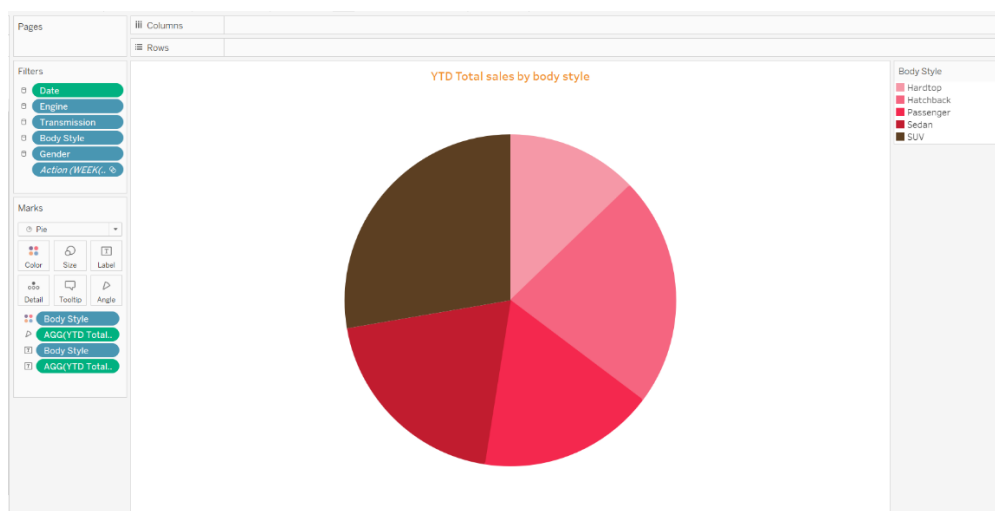
Sheet 3 :



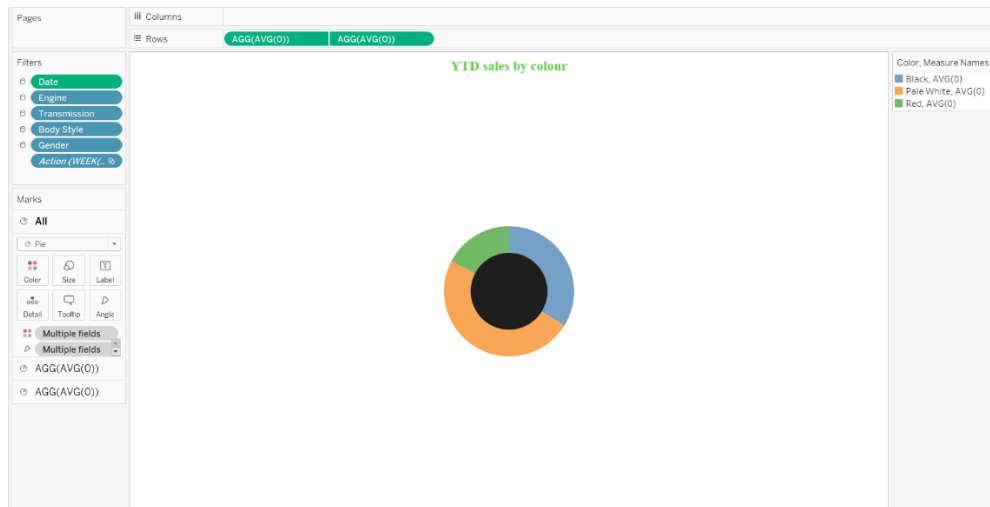
Sheet 4 :



Sheet 5 :



Sheet 6 :



Sheet 7 :



Sheet 8:

Company Wise sales Trend

Measure Names	YTD AVG Price	YTD Total sales	% YTD car sold
AGG(YTD AVG Price)	₹24.83K	\$8.07M	44.83%
AGG(YTD Total sales)	₹22.51K	\$5.09M	27.59%
AGG(YTD car sold)	₹25.97K	\$10.15M	58.62%
	₹31.85K	\$6.88M	24.14%
	₹42.17K	\$13.45M	41.38%
	₹26.12K	\$23.82M	100.00%
	₹26.17K	\$14.42M	79.31%
	₹26.46K	\$22.09M	96.59%
	₹28.56K	\$22.16M	93.10%
	₹27.47K	\$9.48M	48.28%
	₹19.15K	\$2.22M	10.34%
	₹29.82K	\$3.16M	6.90%
	₹24.39K	\$2.29M	0.00%
	₹20.86K	\$3.67M	13.79%
	₹34.02K	\$13.27M	55.17%
	₹31.77K	\$7.24M	31.03%
	₹26.66K	\$16.58M	86.21%
	₹29.12K	\$12.40M	65.52%
	₹26.21K	\$15.91M	82.76%
	₹27.02K	\$11.62M	68.97%
	₹31.44K	\$17.01M	75.86%
	₹28.88K	\$8.23M	34.48%
	₹29.54K	\$11.43M	51.72%
	₹22.50K	\$4.12M	17.24%
	₹37.26K	\$3.54M	3.45%
	₹30.32K	\$8.73M	37.93%
	₹27.86K	\$5.52M	20.69%
	₹29.28K	\$15.31M	72.41%

AGG(YTD AVG Price)

₹19.15K ₹42.17K

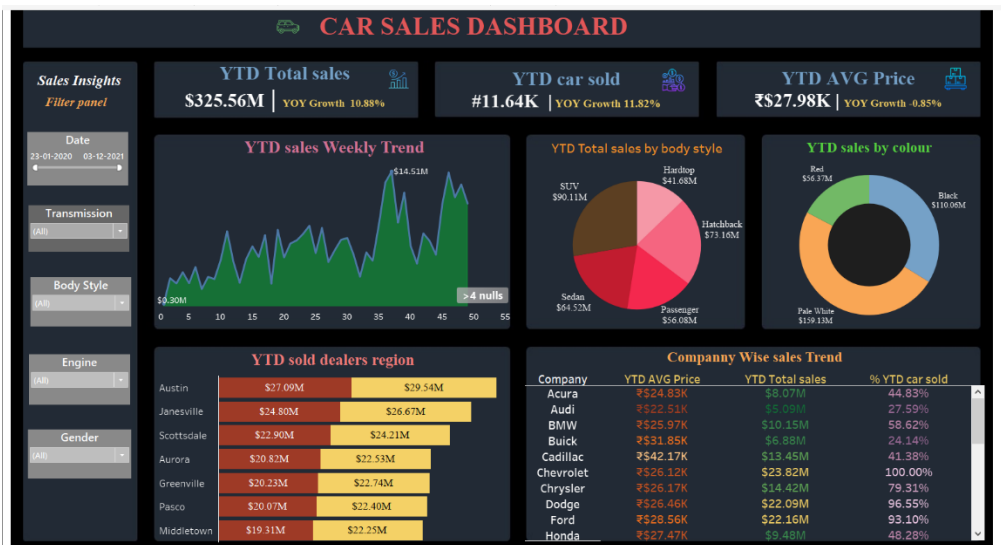
AGG(YTD Total sales)

\$2.22M \$23.82M

Percentile of AGG(YTD ...)

0.0% 100.0%

Car Sales Dashboard :



According to changes changing charts :

