



SUMMARY

OVERVIEW

DETAILS

State

Multiple selections

Grade

All

Purpose

All

BANK LOAN REPORT | SUMMARY

Total Loan Applications

30.9K

MTD

3.4K

MoM

5.8%

Total Funded Amount

\$348.3M

MTD

\$42.6M

MoM

11.3%

Total Amount Received

\$379.3M

MTD

\$46.0M

MoM

14.5%

Avg Interest Rate

12.03%

MTD

12.3%

MoM

3.6%

Avg DTI

13.43%

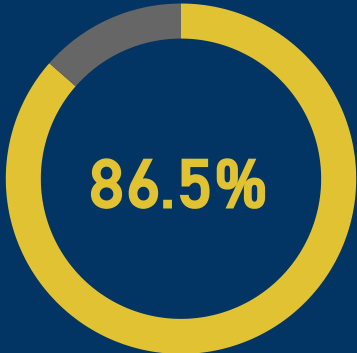
MTD

13.8%

MoM

2.6%

GOOD LOAN ISSUED



Good Loan Applications

26.7K

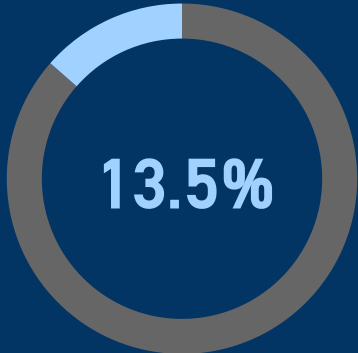
Good Loan Funded Amount

\$297.1M

Good Loan Total Received

\$349.9M

BAD LOAN ISSUED



Bad Loan Applications

4.2K

Bad Loan Funded Amount

\$51.2M

Bad Loan Total Received

\$29.4M

LOAN STATUS

Loan Status	Total Loan Applications	Total Funded Amount	Total Amount Received	MTD Funded Amount	MTD Amount Received	Avg Interest Rate	Avg DTI
Current	929	\$1,61,01,050	\$2,06,64,781	\$34,05,775	\$42,78,737	15.13%	14.86%
Charged Off	4185	\$5,12,25,150	\$2,93,99,448	\$66,29,175	\$40,53,873	13.90%	14.12%
Fully Paid	25798	\$28,09,70,750	\$32,92,59,660	\$3,25,30,400	\$3,76,71,869	11.62%	13.26%
Grand Total	30912	\$34,82,96,950	\$37,93,23,889	\$4,25,65,350	\$4,60,04,479	12.03%	13.43%



BANK LOAN REPORT | OVERVIEW



SUMMARY

OVERVIEW

DETAILS

Select Measure

Total Funded Amo... ▾

State

All ▾

Grade

All ▾

Good Loan v Bad Loan

Good Loan ▾

Total Loan Applications

33.2K

MTD

3.7K

MoM

5.5%

Total Funded Amount

\$370.2M

MTD

\$45.2M

MoM

12.4%

Total Amount Received

\$435.8M

MTD

\$52.8M

MoM

14.3%

Avg Interest Rate

11.76%

MTD

12.0%

MoM

4.0%

Avg DTI

13.22%

MTD

13.5%

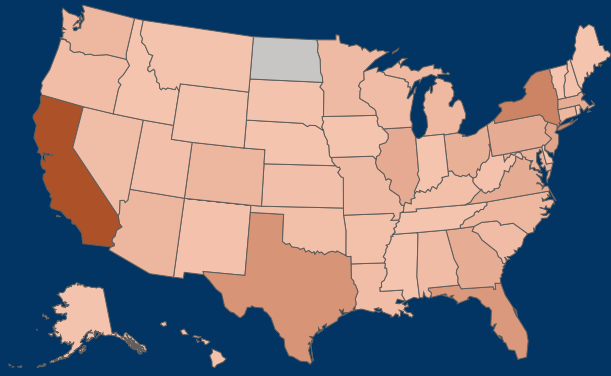
MoM

2.3%

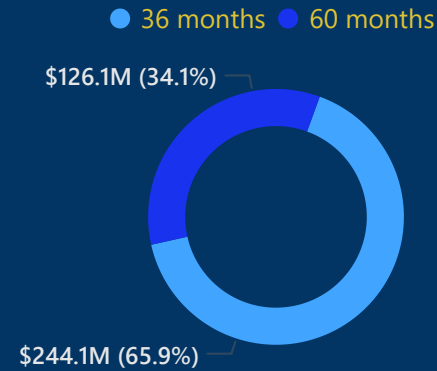
Total Funded Amount by Month



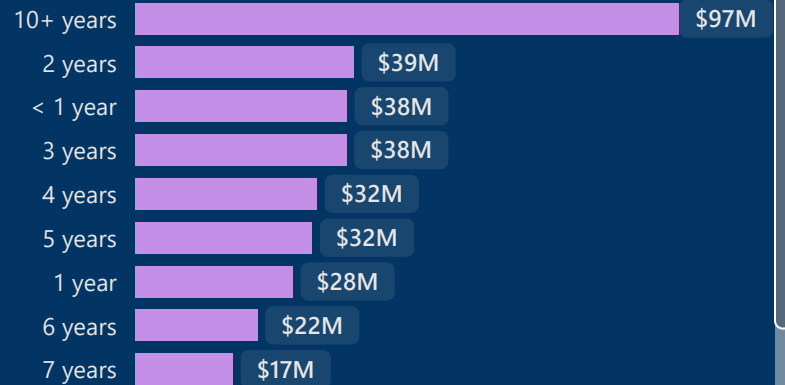
Total Funded Amount by State



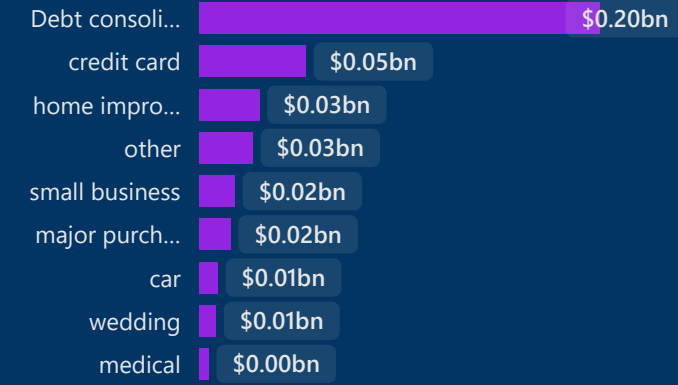
Total Funded Amount by term




Total Funded Amount by Employee Length



Total Funded Amount by Purpose



Total Funded Amount by Home Ownership





BANK LOAN REPORT | DETAILS



SUMMARY

OVERVIEW

DETAILS

State

AZ

Grade

D

Good Loan v Bad Loan

All

Total Loan Applications

111

MTD

MoM

0.0K

20.0%

Total Funded Amount

\$1.4M

MTD

MoM

\$173.0K

26.7%

Total Amount Received

\$1.5M

MTD

MoM

\$0.2M

35.3%

Avg Interest Rate

15.59%

MTD

MoM

15.4%

-5.0%

Avg DTI

13.98%

MTD

MoM

11.6%

-11.2%

Id	Purpose	Home Ownership	Grade	Sub Grade	Issue Date	Funded Amount	Int Rate	Installment	Amount Collection
69550	Debt consolidation	RENT	D	D3	10-05-2021	\$11,200	15.33%	\$268.4	\$15,924
168222	small business	RENT	D	D1	07-12-2021	\$25,000	11.86%	\$828.69	\$27,392
204428	Debt consolidation	RENT	D	D1	08-01-2021	\$4,000	12.36%	\$133.55	\$4,808
225054	Debt consolidation	MORTGAGE	D	D1	08-01-2021	\$9,000	12.36%	\$300.48	\$10,817
307293	Debt consolidation	MORTGAGE	D	D3	08-04-2021	\$6,600	13.24%	\$223.15	\$7,360
352873	credit card	MORTGAGE	D	D1	08-08-2021	\$7,500	12.86%	\$162.25	\$5,815
362365	Debt consolidation	MORTGAGE	D	D1	08-11-2021	\$21,000	13.36%	\$711.22	\$6,456
364557	moving	RENT	D	D2	08-12-2021	\$3,000	13.67%	\$102.06	\$3,508
373398	Debt consolidation	RENT	D	D2	09-01-2021	\$7,500	14.42%	\$257.87	\$7,478
374254	credit card	RENT	D	D2	09-01-2021	\$15,000	14.42%	\$515.74	\$16,886
387195	Debt consolidation	MORTGAGE	D	D1	09-03-2021	\$4,900	14.11%	\$167.73	\$6,038
391635	other	OWN	D	D2	09-04-2021	\$5,600	14.42%	\$192.55	\$6,566
414481	Debt consolidation	RENT	D	D1	09-06-2021	\$3,000	14.11%	\$102.69	\$3,697
432377	Debt consolidation	MORTGAGE	D	D2	09-08-2021	\$8,000	14.96%	\$277.16	\$9,978
433320	small business	MORTGAGE	D	D3	09-08-2021	\$15,250	15.31%	\$530.94	\$16,842
449378	other	RENT	D	D3	09-10-2021	\$2,800	15.31%	\$97.49	\$3,403
452326	small business	MORTGAGE	D	D1	09-11-2021	\$19,000	14.61%	\$655.03	\$20,105
454553	other	RENT	D	D2	09-11-2021	\$6,000	14.96%	\$207.87	\$7,486
457675	home improvement	OWN	D	D4	09-11-2021	\$15,000	15.65%	\$524.8	\$18,892
467292	other	OWN	D	D2	09-12-2021	\$5,000	14.96%	\$173.23	\$393
472730	Debt consolidation	OWN	D	D3	10-01-2021	\$10,000	15.31%	\$348.16	\$11,683
478126	small business	RENT	D	D1	10-01-2021	\$25,000	15.65%	\$874.66	\$24,488