



Step 1

Locate the volume and power buttons behind the iPad case
They are usually near the top left




Step 2

Quickly press the volume up button




Step 3

Quickly press the volume down button



Step 4

Hold the power button until the screen turns off



Step 5

Follow any further instructions given by the iPad
and Sign back into SmartPass if necessary

bit.ly/FRCSSmartpass