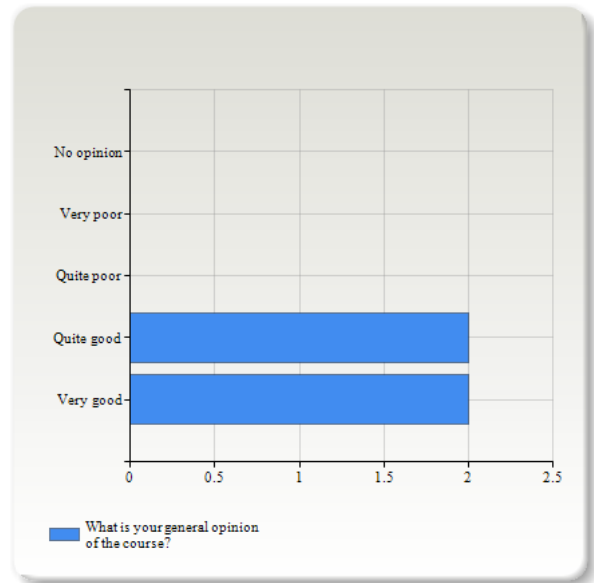


**HT17-2DV611-7,5hp-KALMAR-50%-Normal**  
**/HT17-2DV611-7,5hp-Ortsoberoende-50%-Distan**  
**/HT17-2DV611-7,5hp-Ortsoberoende-100%-IT-distan**  
**/HT17-2DV611-7,5hp-KALMAR-100%-Normal**

Respondents: 10  
Answer Count: 4  
Answer Frequency: 40.00 %

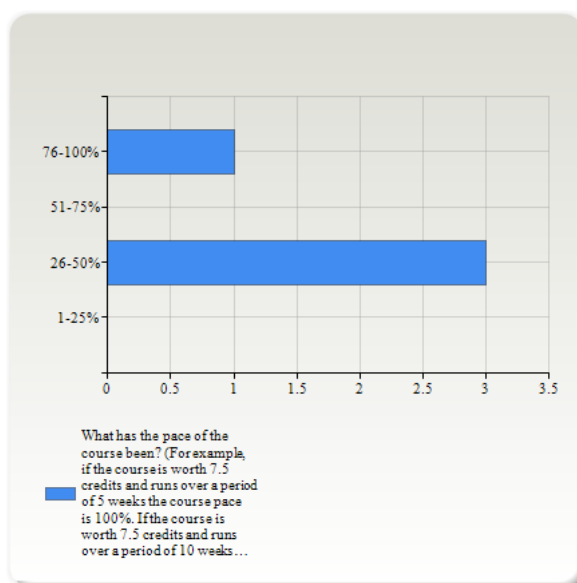
**What is your general opinion of the course?**

What is your general opinion of the course?	Number of Responses
Very good	2 (50.0%)
Quite good	2 (50.0%)
Quite poor	0 (0.0%)
Very poor	0 (0.0%)
No opinion	0 (0.0%)
Total	4 (100.0%)



**What has the pace of the course been? (For example, if the course is worth 7.5 credits and runs over a period of 5 weeks the course pace is 100%. If the course is worth 7.5 credits and runs over a period of 10 weeks the course pace is 50%.)**

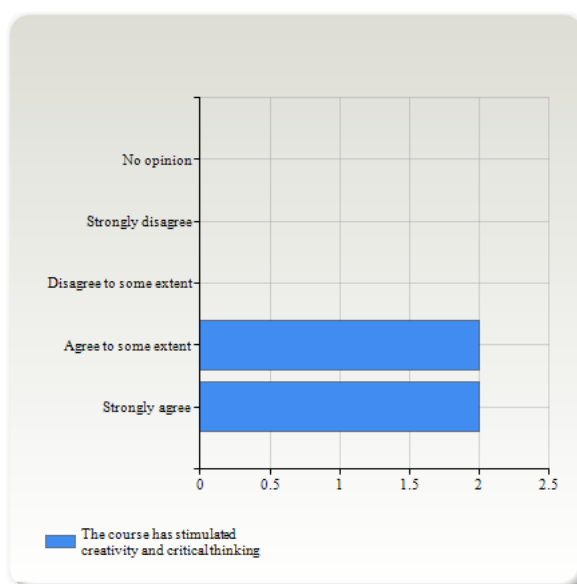
What has the pace of the course been? (For example, if the course is worth 7.5 credits and runs over a period of 5 weeks the course pace is 100%. If the course is worth 7.5 credits and runs over a period of 10 weeks the course pace is 50%.)	Number of Responses
1-25%	0 (0.0%)
26-50%	3 (75.0%)
51-75%	0 (0.0%)
76-100%	1 (25.0%)
Total	4 (100.0%)



**Below are some statements relating to the educational and knowledge environment of the course you have just read, please indicate your level of agreement with each statement:**

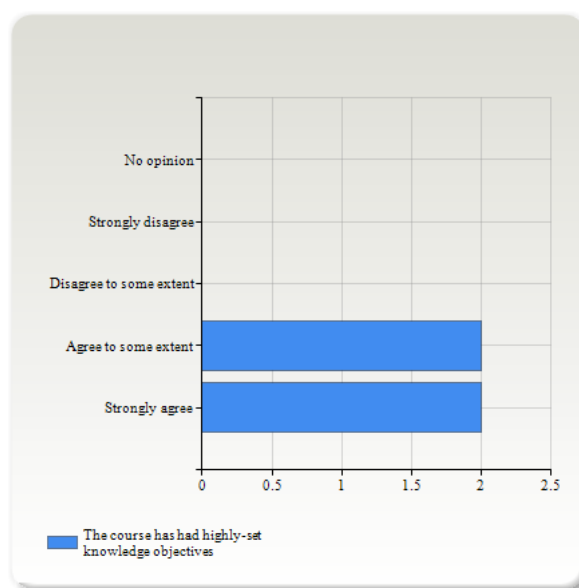
**The course has stimulated creativity and critical thinking**

The course has stimulated creativity and critical thinking	Number of Responses
Strongly agree	2 (50.0%)
Agree to some extent	2 (50.0%)
Disagree to some extent	0 (0.0%)
Strongly disagree	0 (0.0%)
No opinion	0 (0.0%)
Total	4 (100.0%)



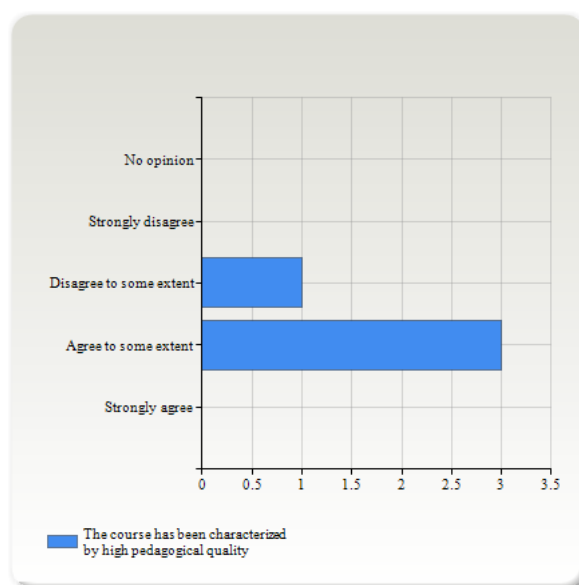
### The course has had highly-set knowledge objectives

The course has had highly-set knowledge objectives	Number of Responses
Strongly agree	2 (50.0%)
Agree to some extent	2 (50.0%)
Disagree to some extent	0 (0.0%)
Strongly disagree	0 (0.0%)
No opinion	0 (0.0%)
Total	4 (100.0%)



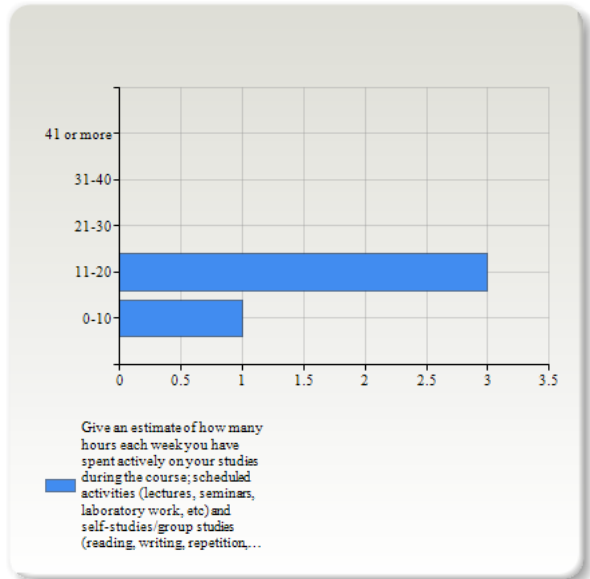
### The course has been characterized by high pedagogical quality

The course has been characterized by high pedagogical quality	Number of Responses
Strongly agree	0 (0.0%)
Agree to some extent	3 (75.0%)
Disagree to some extent	1 (25.0%)
Strongly disagree	0 (0.0%)
No opinion	0 (0.0%)
Total	4 (100.0%)



**Give an estimate of how many hours each week you have spent actively on your studies during the course; scheduled activities (lectures, seminars, laboratory work, etc) and self-studies/group studies (reading, writing, repetition, preparation).**

Give an estimate of how many hours each week you have spent actively on your studies during the course; scheduled activities (lectures, seminars, laboratory work, etc) and self-studies/group studies (reading, writing, repetition, preparation).	Number of Responses
0-10	1 (25.0%)
11-20	3 (75.0%)
21-30	0 (0.0%)
31-40	0 (0.0%)
41 or more	0 (0.0%)
Total	4 (100.0%)

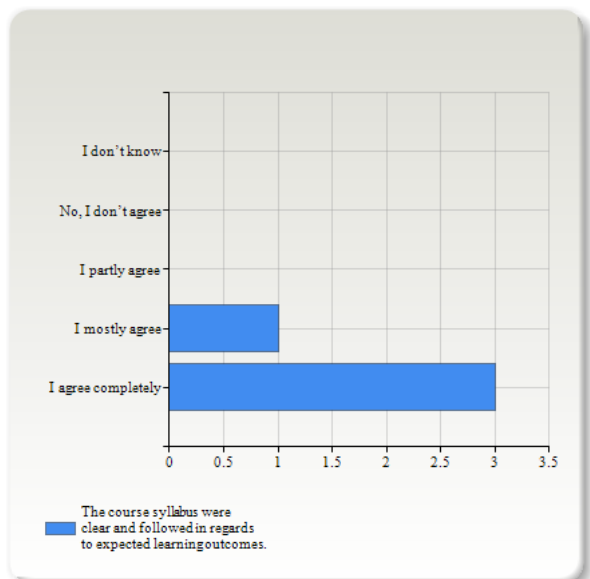


**Computer Science has the following questions**

**Learning content and examination:**

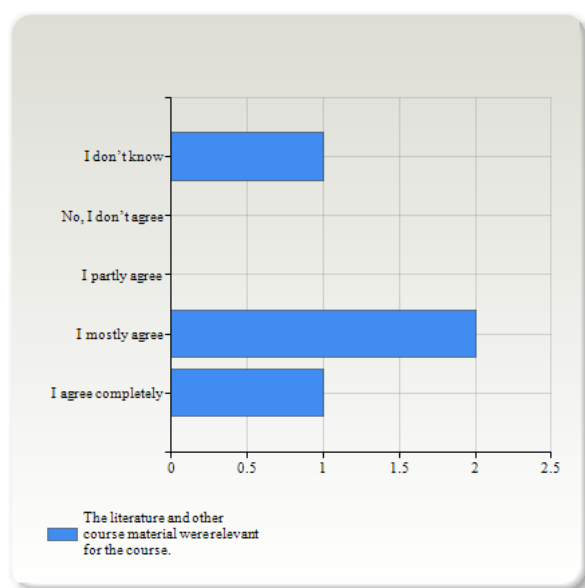
**The course syllabus were clear and followed in regards to expected learning outcomes.**

The course syllabus were clear and followed in regards to expected learning outcomes.	Number of Responses
I agree completely	3 (75.0%)
I mostly agree	1 (25.0%)
I partly agree	0 (0.0%)
No, I don't agree	0 (0.0%)
I don't know	0 (0.0%)
Total	4 (100.0%)



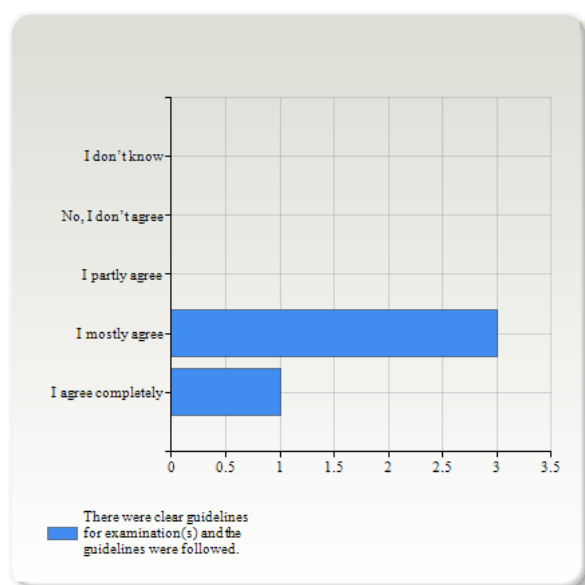
### The literature and other course material were relevant for the course.

The literature and other course material were relevant for the course.	Number of Responses
I agree completely	1 (25.0%)
I mostly agree	2 (50.0%)
I partly agree	0 (0.0%)
No, I don't agree	0 (0.0%)
I don't know	1 (25.0%)
Total	4 (100.0%)



### There were clear guidelines for examination(s) and the guidelines were followed.

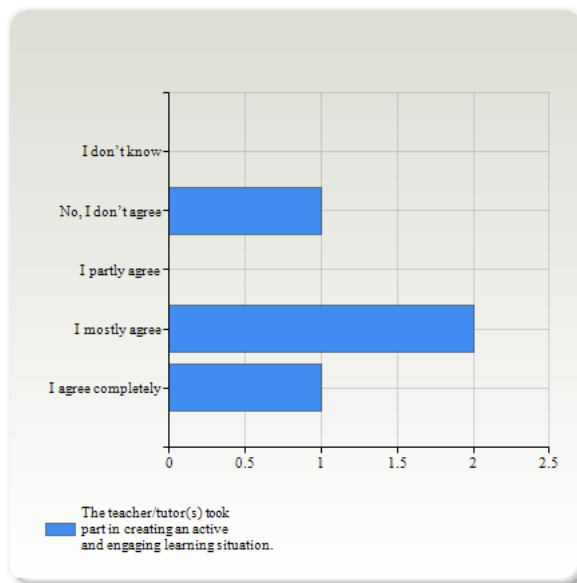
There were clear guidelines for examination(s) and the guidelines were followed.	Number of Responses
I agree completely	1 (25.0%)
I mostly agree	3 (75.0%)
I partly agree	0 (0.0%)
No, I don't agree	0 (0.0%)
I don't know	0 (0.0%)
Total	4 (100.0%)



## Learning situation:

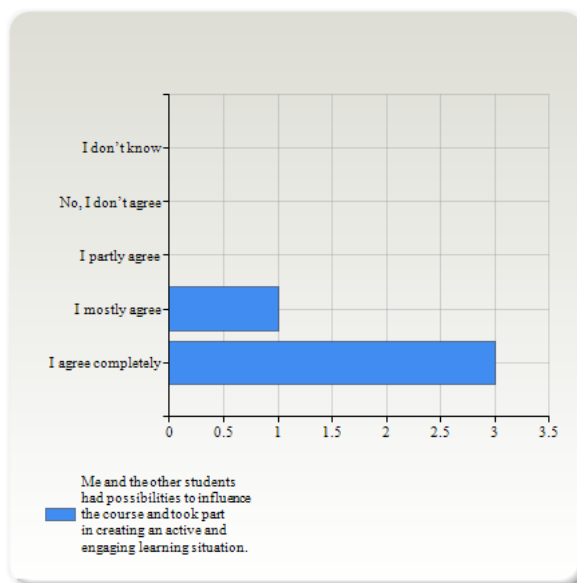
**The teacher/tutor(s) took part in creating an active and engaging learning situation.**

The teacher/tutor(s) took part in creating an active and engaging learning situation.	Number of Responses
I agree completely	1 (25.0%)
I mostly agree	2 (50.0%)
I partly agree	0 (0.0%)
No, I don't agree	1 (25.0%)
I don't know	0 (0.0%)
Total	4 (100.0%)



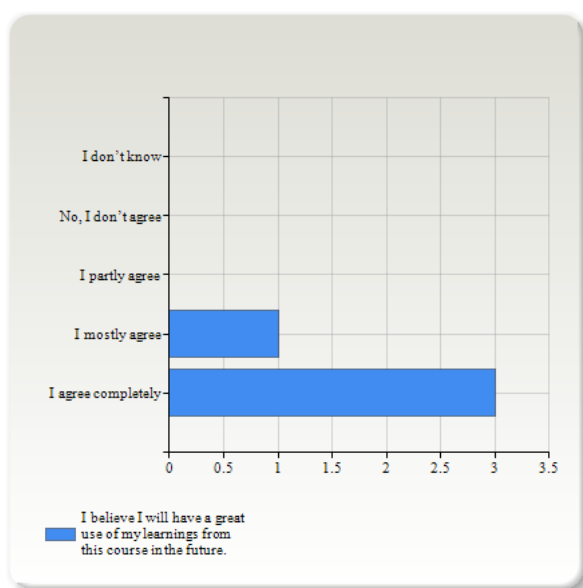
**Me and the other students had possibilities to influence the course and took part in creating an active and engaging learning situation.**

Me and the other students had possibilities to influence the course and took part in creating an active and engaging learning situation.	Number of Responses
I agree completely	3 (75.0%)
I mostly agree	1 (25.0%)
I partly agree	0 (0.0%)
No, I don't agree	0 (0.0%)
I don't know	0 (0.0%)
Total	4 (100.0%)



## I believe I will have a great use of my learnings from this course in the future.

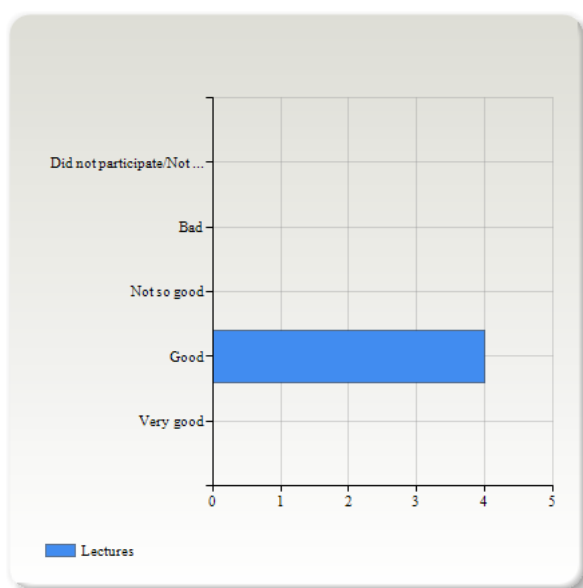
I believe I will have a great use of my learnings from this course in the future.	Number of Responses
I agree completely	3 (75.0%)
I mostly agree	1 (25.0%)
I partly agree	0 (0.0%)
No, I don't agree	0 (0.0%)
I don't know	0 (0.0%)
Total	4 (100.0%)



## How do you value the different course elements?

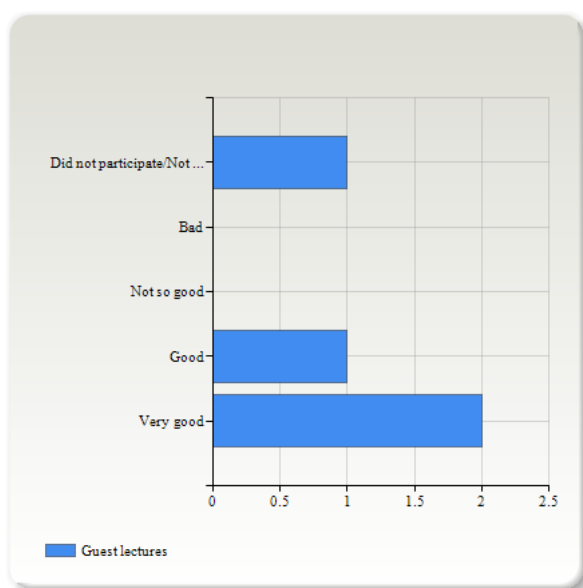
### Lectures

Lectures	Number of Responses
Very good	0 (0.0%)
Good	4 (100.0%)
Not so good	0 (0.0%)
Bad	0 (0.0%)
Did not participate/Not applicable	0 (0.0%)
Total	4 (100.0%)



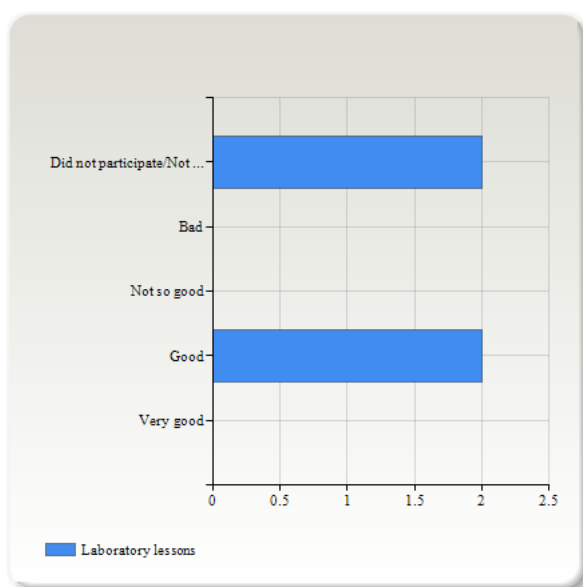
## Guest lectures

Guest lectures	Number of Responses
Very good	2 (50.0%)
Good	1 (25.0%)
Not so good	0 (0.0%)
Bad	0 (0.0%)
Did not participate/Not applicable	1 (25.0%)
Total	4 (100.0%)



## Laboratory lessons

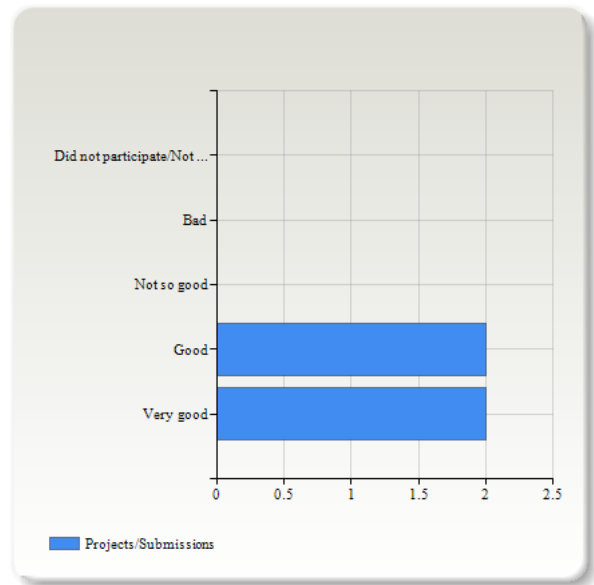
Laboratory lessons	Number of Responses
Very good	0 (0.0%)
Good	2 (50.0%)
Not so good	0 (0.0%)
Bad	0 (0.0%)
Did not participate/Not applicable	2 (50.0%)
Total	4 (100.0%)





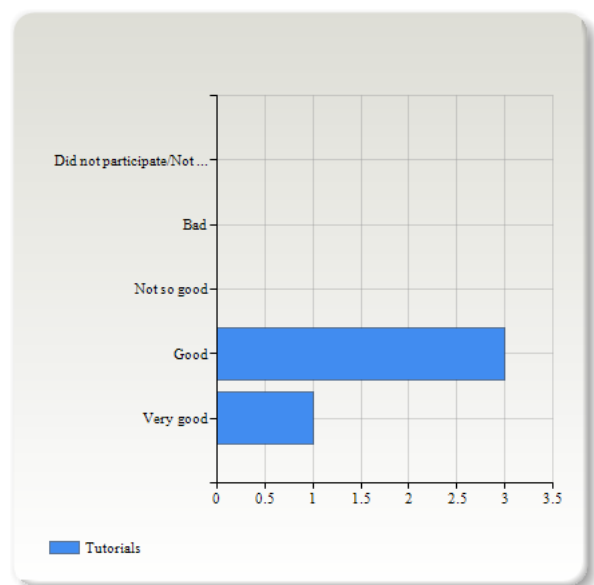
## Projects/Submissions

Projects/Submissions	Number of Responses
Very good	2 (50.0%)
Good	2 (50.0%)
Not so good	0 (0.0%)
Bad	0 (0.0%)
Did not participate/Not applicable	0 (0.0%)
Total	4 (100.0%)



## Tutorials

Tutorials	Number of Responses
Very good	1 (25.0%)
Good	3 (75.0%)
Not so good	0 (0.0%)
Bad	0 (0.0%)
Did not participate/Not applicable	0 (0.0%)
Total	4 (100.0%)



**Is there something else you would like to describe? Did you have any extra positive experiences from the course? In what way can the course be improved? Tell freely! What do you think?**