


	$y = \sin(2\pi t) + 0.75$
	$y = \sin(2\pi t) + 0.25$
	$y = \cos(2\pi t) - 0.25$
	$y = \cos(2\pi t) - 0.75$