

--- Ethernet Connection

→ Logical Action

- - - Power Supply



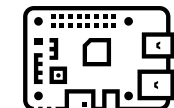
Network Switch



Device (e.g.
Raspberry Pi)



Network Switch

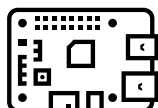


Database Server




OTII Ace Pro

Database Calls



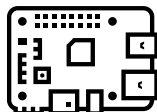
Web Server

Collect Temperature
Readings

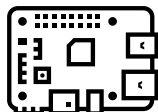


Controller Computer

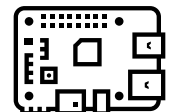
Playwright MiniTwit Interactions



Client Device 1



Client Device 2



Client Device 3

Trigger Scenario

Reset Database

Start/Stop/Collect
Power Readings

