

# Credit Card Transaction Report

Revenue

55M

Total Interest

7.8M

Amount

45M

Count

656K

Card_Category	Sum of Revenue	Sum of Total_Trans_Amt	Sum of Interest_Earned
Blue	46139398	36957875	6495887.7
Gold	2454072	2024078	373784.2
Platinum	1135608	953314	161629.1
Silver	5586332	4586746	812081.3
Total	55315410	44522013	7843382.2

Q4

Q3

Q2

Q1

Med

Low

High

Week\_Start\_Date

All

F

M

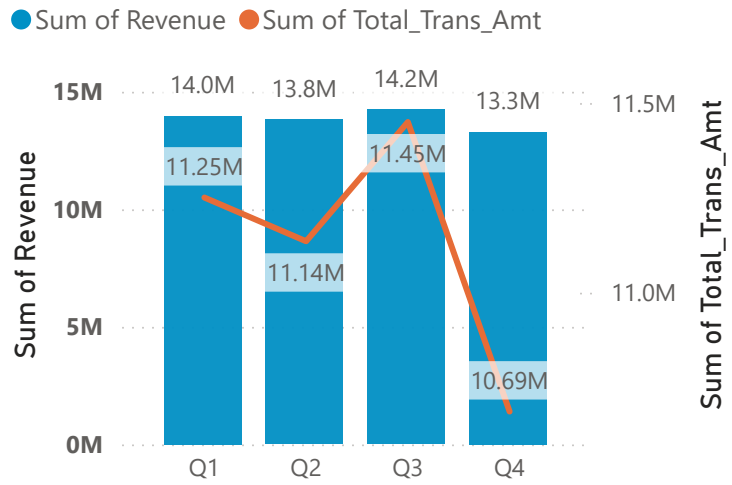
Silver

Blue

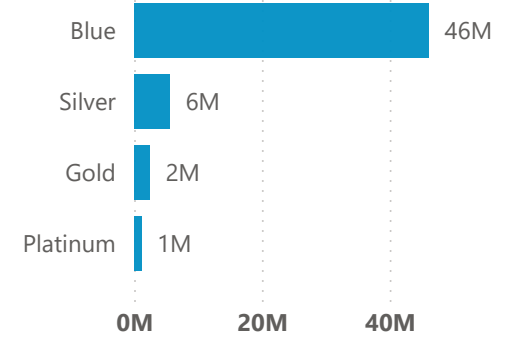
Gold

Platinum

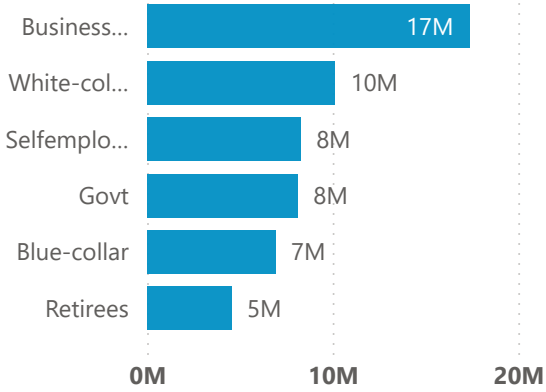
QTR Revenue and total trans count



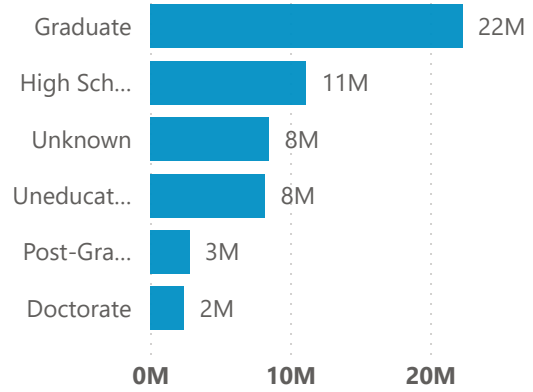
Revenue By Card Category



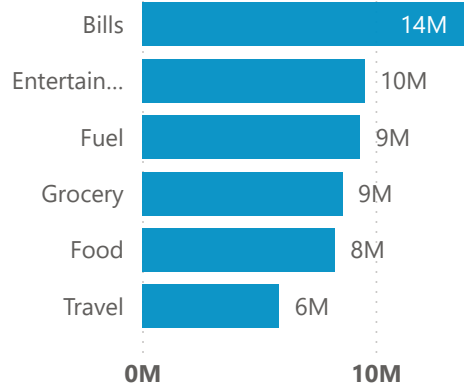
Revenue By Job



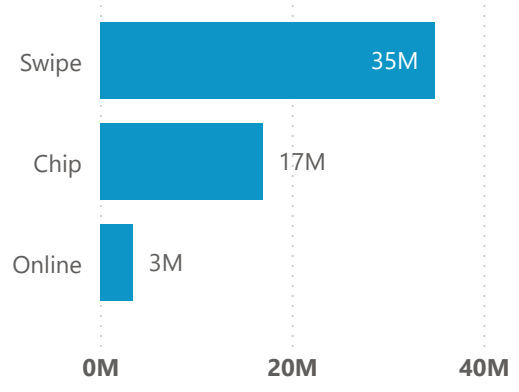
Revenue By Education



Revenue By Expenditure type



Revenue By Chip



# Credit Card Customer Report

Revenue

55M

Total Interest

7.8M

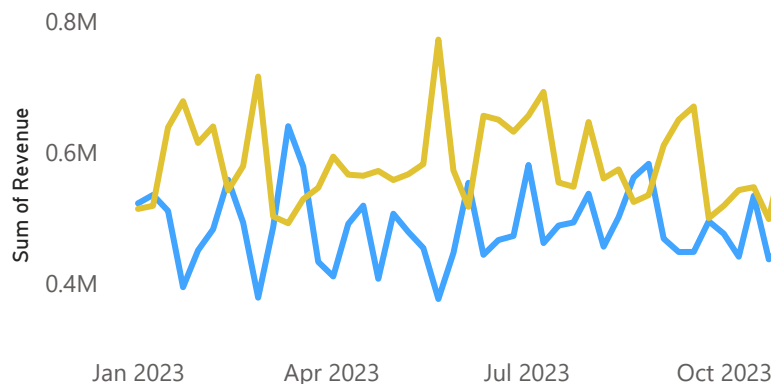
Income

576M

CSS

3.19

Revenue By Week



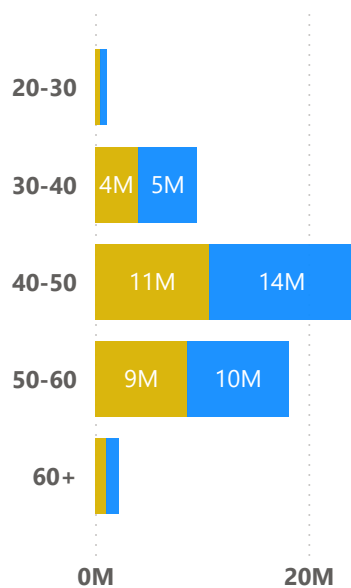
Q4

Q3

Q2

Q1

Revenue By Age Group



Week\_Start\_Date

All

Swipe

Online

Chip

Silver

Blue

Gold

Platinum

M

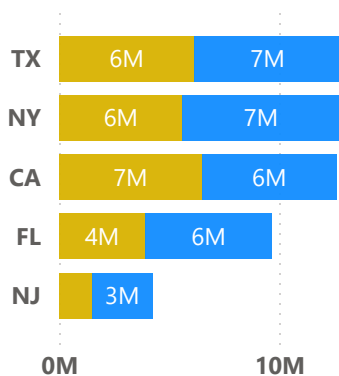
30M

F

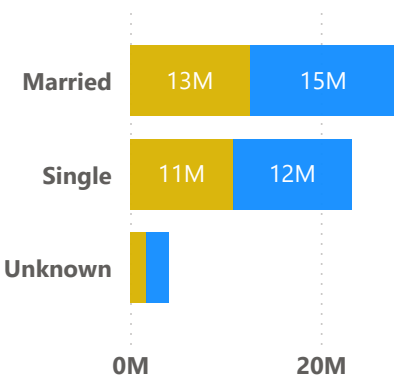
25M

Customer_Job	Sum of Revenue	Sum of Income	Sum of Interest_Earned
Blue-collar	6904279	72262158	952800.6
Businessman	17387832	186959919	2539390.3
Govt	8111701	88773989	1160016.4
Retirees	4535184	48675030	630359.2
Selfemployed	8261758	75313288	1119741.8
White-collar	10114656	103930055	1441073.9
<b>Total</b>	<b>55315410</b>	<b>575914439</b>	<b>7843382.2</b>

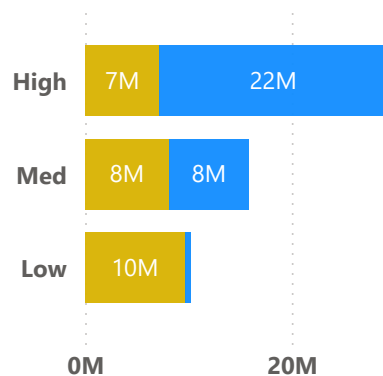
Top 5 States



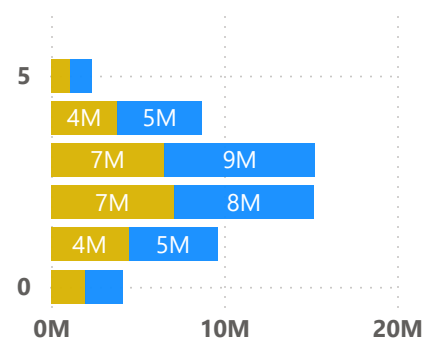
Revenue By Marital Status



Revenue By Income Group



Revenue By Dependant Count



Revenue By Education

