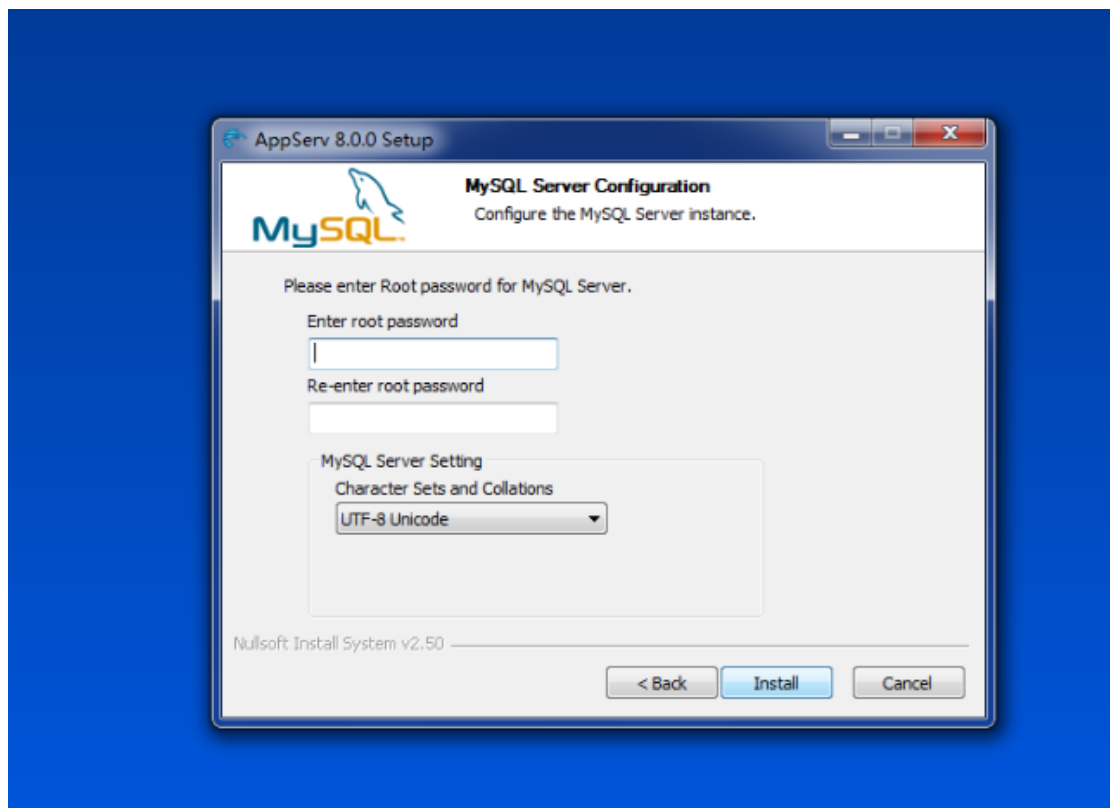


1、下载下面的集成软件：

http://dlsw.baidu.com/sw-search-sp/soft/c5/15668/appserv_8.0.0.1454401891.exe

点击安装，看到下面的界面时

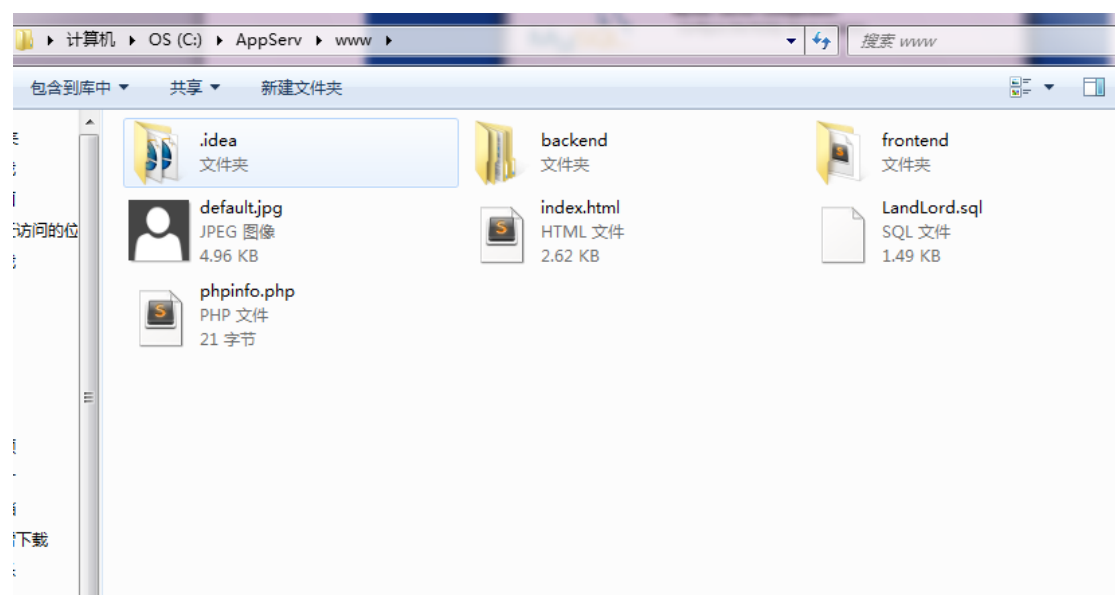


输入密码为：12341234

然后一路安装到底

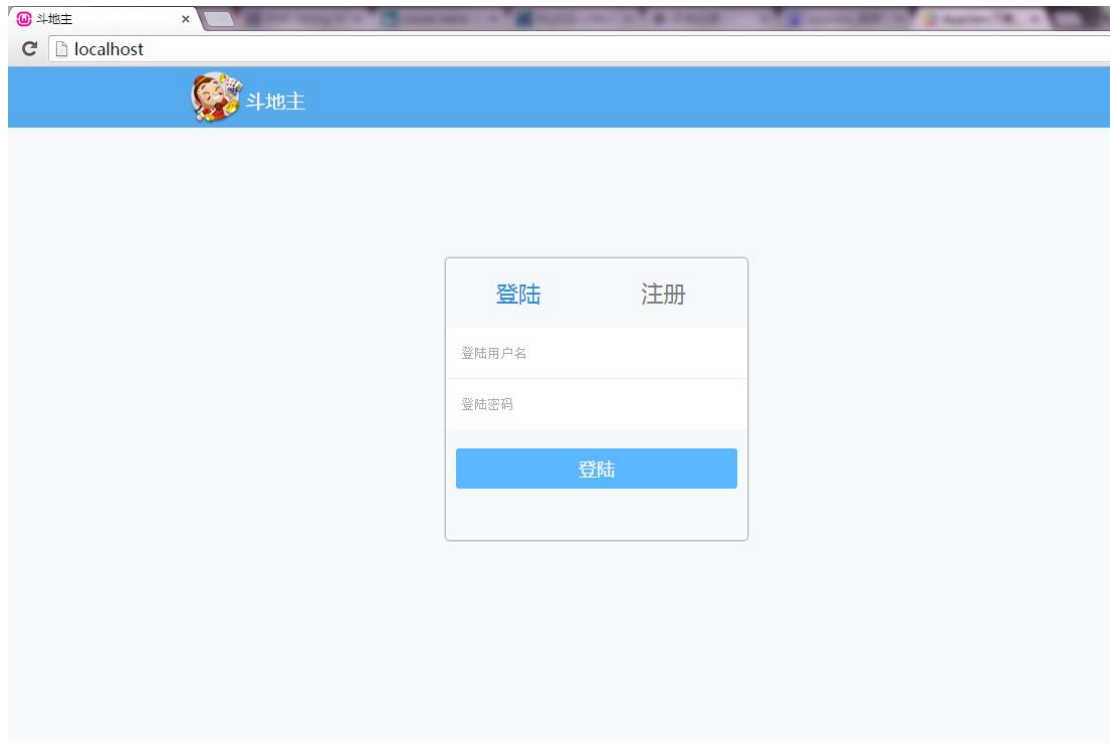
2、进入 C:\AppServ\www 目录下将文件全部删除

然后将写好的代码解压放入，最终效果如下图所示：



3、打开浏览器输入 localhost 回车，进入登陆界面

先注册用户，然后添加房间，然后换个浏览器再注册登录，一共需要三个浏览器，因为要识别三个玩家



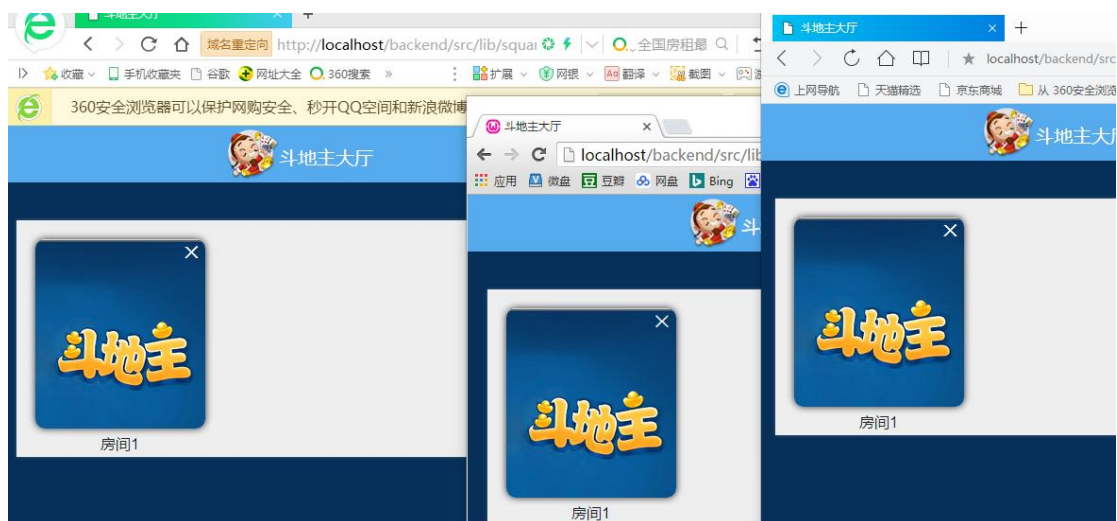
注册处于选中状态



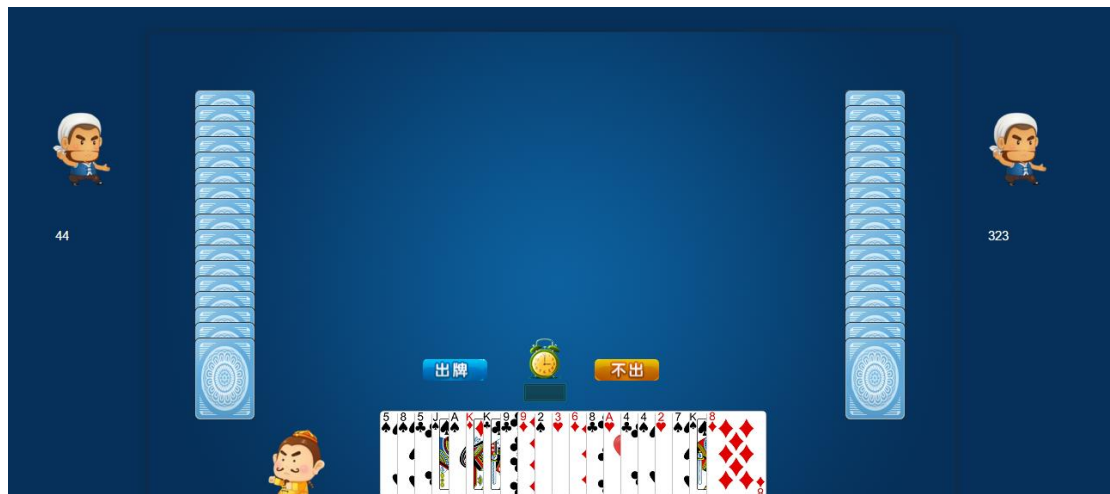
添加房间添加一个就好，因为会自动同步到其他浏览器窗口



三个浏览器分别打开，然后依次点击进入



开撸吧，同学，



如果有任何问题可以参考下面的方法，清空上次的数据：

第一步：关闭所有浏览器

第二步：打开 cmd 输入： `mysql -u root -p`



然后输入密码 12341234

```
命令提示符 - mysql -u root -p

C:\Users\mao>mysql -u root -p
Enter password: *****
```

然后输入 `drop database landlord;`

```
命令提示符 - mysql -u root -p

C:\Users\mao>mysql -u root -p
Enter password: *****
Welcome to the MySQL monitor.  Commands end with ; or \g.
Your MySQL connection id is 216306
Server version: 5.7.10-log MySQL Community Server (GPL)

Copyright (c) 2000, 2015, Oracle and/or its affiliates. All rights reserved.

Oracle is a registered trademark of Oracle Corporation and/or its
affiliates. Other names may be trademarks of their respective
owners.

Type 'help;' or '\h' for help. Type '\c' to clear the current input statement.

mysql> drop database landlord;
```

```
命令提示符 - mysql -u root -p

C:\Users\mao>mysql -u root -p
Enter password: *****
Welcome to the MySQL monitor.  Commands end with ; or \g.
Your MySQL connection id is 216306
Server version: 5.7.10-log MySQL Community Server (GPL)

Copyright (c) 2000, 2015, Oracle and/or its affiliates. All rights reserved.

Oracle is a registered trademark of Oracle Corporation and/or its
affiliates. Other names may be trademarks of their respective
owners.

Type 'help;' or '\h' for help. Type '\c' to clear the current input statement.

mysql> drop database landlord;
Query OK, 5 rows affected (0.50 sec)

mysql> _
```

Ok 了

然后再打开浏览器登录游戏