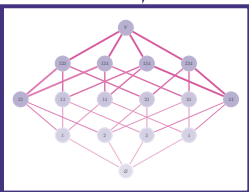


# Investigate the use of sampling to perform approximate inference in PSMs

Theory

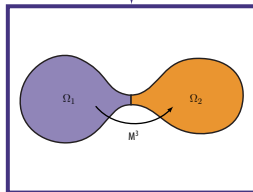
Algorithms

Applications



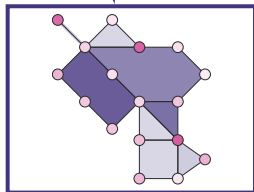
with

H. Hassani and A. Krause



with

H. Hassani, A. Krause, and S. Jegelka



with

A. Krause and the ETH BMI lab