































EVOLUTION OF FORM

	< 1600	1600-1700	1700-1800	1800-1900	1900-2000
Cluster 46					
	100% accessory	No data	100% ensembles	79% ensembles 12.9% bottoms 4.8% accessory 3.2% tops	100% ensembles
Cluster 17					
	100% accessory	100% accessory	75% accessory 8.3% ensembles 8.3% tops 4.2% headwear 4.2% bottoms	79.8% accessory 1.6% bottoms 4% footwear 6.5% ensembles 4.8% headwear 3.2% tops	100% accessory
Cluster 4					
Cluster 43					
Cluster 0					
Cluster 1					
	80% accessory 20% footwear	50% accessory 50% footwear	54% footwear 29% accessory 8.1% ensembles 5.4% tops 2.7% bottoms	49.4% footwear 23.6% ensembles 19.1% accessory 4.5% headwear 2.3% tops 1.1% bottoms	83.3% footwear 16.7% ensembles