

CLOUD NATIVE TRAIL MAP

The Cloud Native Landscape [L.cncf.io](https://landscape.cncf.io) has a large number of options. This Cloud Native Trail Map is a recommended process for leveraging open source, cloud native technologies. At each step, you can choose a vendor-supported offering or do it yourself, and everything after step #3 is optional based on your circumstances.

HELP ALONG THE WAY

A. Training and Certification

Consider training offerings from CNCF and then take the exam to become a Certified Kubernetes Administrator or a Certified Kubernetes Application Developer

cncf.io/training

B. Consulting Help

If you want assistance with Kubernetes and the surrounding ecosystem, consider leveraging a Kubernetes Certified Service Provider

cncf.io/kcsp

C. Join CNCF's End User Community

For companies that don't offer cloud native services externally

cncf.io/enduser

WHAT IS CLOUD NATIVE?

Cloud native technologies empower organizations to build and run scalable applications in modern, dynamic environments such as public, private, and hybrid clouds. Containers, service meshes, microservices, immutable infrastructure, and declarative APIs exemplify this approach.

These techniques enable loosely coupled systems that are resilient, manageable, and observable. Combined with robust automation, they allow engineers to make high-impact changes frequently and predictably with minimal toil.

The Cloud Native Computing Foundation seeks to drive adoption of this paradigm by fostering and sustaining an ecosystem of open source, vendor-neutral projects. We democratize state-of-the-art patterns to make these innovations accessible for everyone.

l.cncf.io

v20180925



1. CONTAINERIZATION

- Commonly done with Docker containers
- Any size application and dependencies (even PDP-11 code running on an emulator) can be containerized
- Over time, you should aspire towards splitting suitable applications and writing future functionality as microservices



3. ORCHESTRATION & APPLICATION DEFINITION

- Kubernetes is the market-leading orchestration solution
- You should select a Certified Kubernetes Distribution, Hosted Platform, or Installer: cncf.io/ck
- Helm Charts help you define, install, and upgrade even the most complex Kubernetes application




5. SERVICE MESH AND DISCOVERY

- CoreDNS is a fast and flexible tool that is useful for service discovery
- Envoy and Linkerd each enable service mesh architectures
- They offer health checking, routing, and load balancing




7. DISTRIBUTED DATABASE AND STORAGE

When you need more resiliency and scalability than you can get from a single database, Vitess is a good option for running MySQL at scale through sharding. Rook is a storage orchestrator that integrates a diverse set of storage solutions into Kubernetes.



9. CONTAINER RUNTIME

You can use alternative container runtimes. The most common, all of which are OCI-compliant, are containerd, rkt and CRI-O.



2. CI/CD

- Setup Continuous Integration/Continuous Delivery (CI/CD) so that changes to your source code automatically result in a new container being built, tested, and deployed to staging and eventually, perhaps, to production
- Setup automated rollouts, roll backs and testing



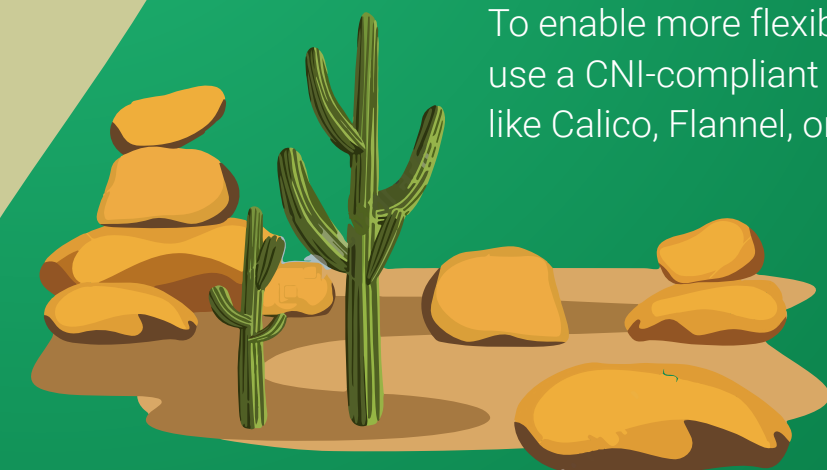
4. OBSERVABILITY & ANALYSIS

- Pick solutions for monitoring, logging and tracing
- Consider CNCF projects Prometheus for monitoring, Fluentd for logging and Jaeger for Tracing
- For tracing, look for an OpenTracing-compatible implementation like Jaeger



6. NETWORKING

To enable more flexible networking, use a CNI-compliant network project like Calico, Flannel, or Weave Net.



8. STREAMING AND MESSAGING

When you need higher performance than JSON-REST, consider using gRPC. NATS is publish/subscribe message-oriented middleware.



10. SOFTWARE DISTRIBUTION

If you need to do secure software distribution, evaluate Notary, an implementation of The Update Framework.

