



\$817.86K

Revenue

49,574

Number of Pizza

21,350

Number of orders

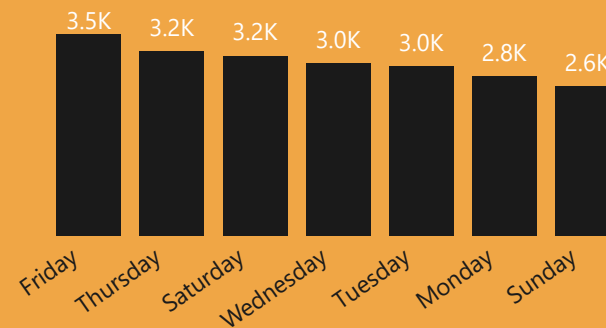
category

All

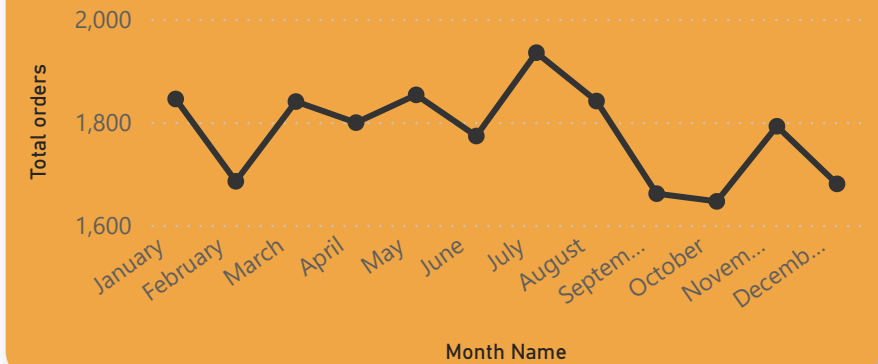
Total quantity by size



Total orders by Day Name



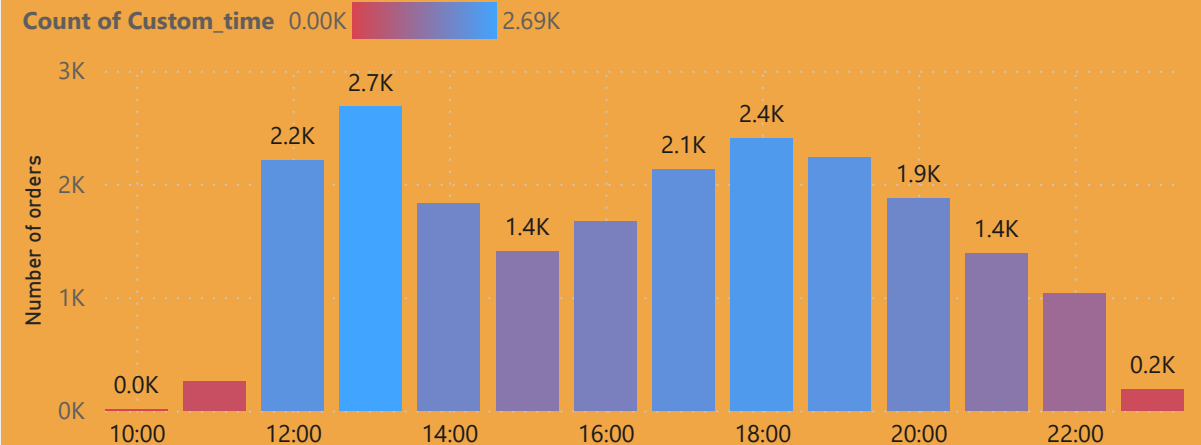
Total orders by Month Name



Top 5 Name by Sales and quantity

Name	Sales	Quantity
The Thai Chicken Pizza	\$43,434.25	2,371
The Barbecue Chicken Pizza	\$42,768.00	2,432
The Classic Deluxe Pizza	\$38,180.50	2,453
The Hawaiian Pizza	\$32,273.25	2,422
The Pepperoni Pizza	\$30,161.75	2,418
Total	\$1,86,817.75	12,096

Number of orders by Every hour



Day Name	10:00:00	11:00:00	12:00:00	13:00:00	14:00:00	15:00:00	16:00:00	17:00:00	18:00:00	19:00:00	20:00:00	21:00:00	22:00:00	23:00:00	Total
Friday		48	344	458	302	179	228	278	383	387	327	287	243	74	3,538
Monday		57	379	393	225	167	229	273	326	267	224	139	105	10	2,794
Saturday		1	186	250	231	250	255	313	348	367	376	306	212	63	3,158
Sunday		2	195	234	242	233	227	301	338	302	233	181	126	10	2,624
Thursday	1	55	382	472	307	210	262	331	388	312	249	159	98	13	3,239
Tuesday	1	49	339	437	261	191	227	315	300	309	245	158	130	11	2,973
Wednesday		47	387	442	268	181	241	319	326	294	221	163	127	8	3,024
Total	2	259	2,212	2,686	1,836	1,411	1,669	2,130	2,409	2,238	1,875	1,393	1,041	189	21,350

