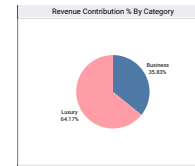
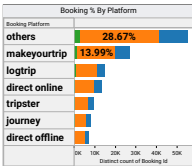
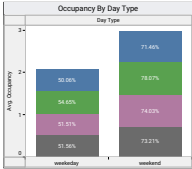
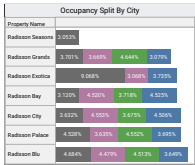
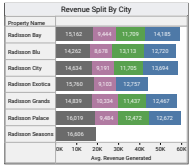


RADISSION HOSPITALITY ANALYSIS



Property By Key Metrics							
Property Name	Property ID	Revenue	Capacity	Successful Bookings	Occupancy	Cancelled Bookings	Cancelled Booking %
Radisson Bay	16582	\$0.00M	9,816	4,820	50.40%	0.00%	
	17542	\$0.00M	7,486	3,424	44.80%	0.00%	
	18542	\$0.00M	11,132	7,333	65.87%	0.00%	
Radisson Bu	19542	\$0.00M	8,902	5,812	65.21%	0.00%	
	16541	\$0.00M	6,716	4,418	65.78%	0.00%	
	17541	\$0.00M	7,820	5,183	66.28%	0.00%	
Radisson City	18541	\$0.00M	9,844	6,408	65.00%	0.00%	
	19541	\$0.00M	10,764	5,736	53.29%	0.00%	
	16540	\$0.00M	8,740	4,693	53.70%	0.00%	
Radisson Esica	17540	\$0.00M	11,316	6,913	61.14%	0.00%	
	18540	\$0.00M	10,028	6,638	66.19%	0.00%	
	19540	\$0.00M	9,108	5,979	65.65%	0.00%	
Radisson Grands	16539	\$0.00M	11,132	7,358	65.92%	0.00%	
	17539	\$0.00M	9,292	6,142	66.10%	0.00%	
	18539	\$0.00M	11,778	6,356	53.60%	0.00%	
Radisson Palace	19539	\$0.00M	8,740	4,705	53.82%	0.00%	
	16538	\$0.00M	4,784	3,153	65.91%	0.00%	
	17538	\$0.00M	9,384	5,036	53.67%	0.00%	
Radisson Seasons	18538	\$0.00M	8,972	4,475	50.40%	0.00%	
	19538	\$0.00M	9,844	4,371	44.40%	0.00%	
	16543	\$0.00M	10,764	7,147	66.40%	0.00%	
Radisson Esica	17543	\$0.00M	9,548	6,337	66.23%	0.00%	
	18543	\$0.00M	8,924	4,728	53.08%	0.00%	
	19543	\$0.00M	10,120	5,413	53.49%	0.00%	
Radisson Seasons	17544	\$0.00M	8,924	5,982	66.62%	0.00%	

