

Sales Performance Dashboard

Select date range

ProductName

PaymentMethod

City

StoreType

Total Revenue

10.2B

Total Transactions

500.0K

Total Quantity sold

3.7M

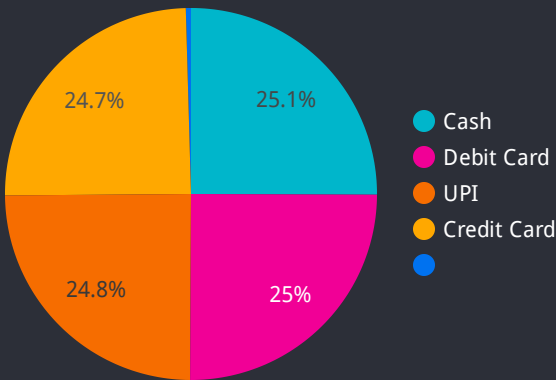
Average Discount Applied

25.0

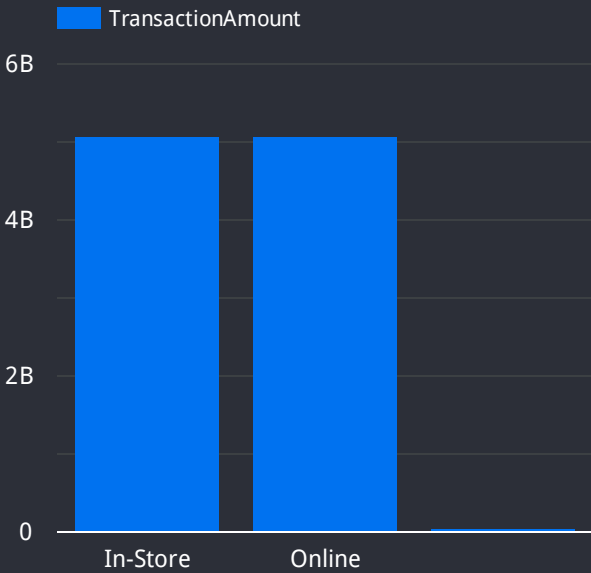
Average Transction Value

20.4K

Sales by Payment Method



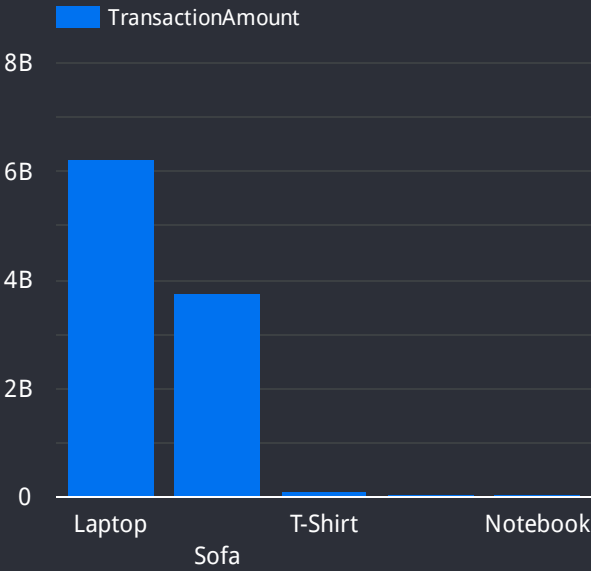
Sales by Store Type



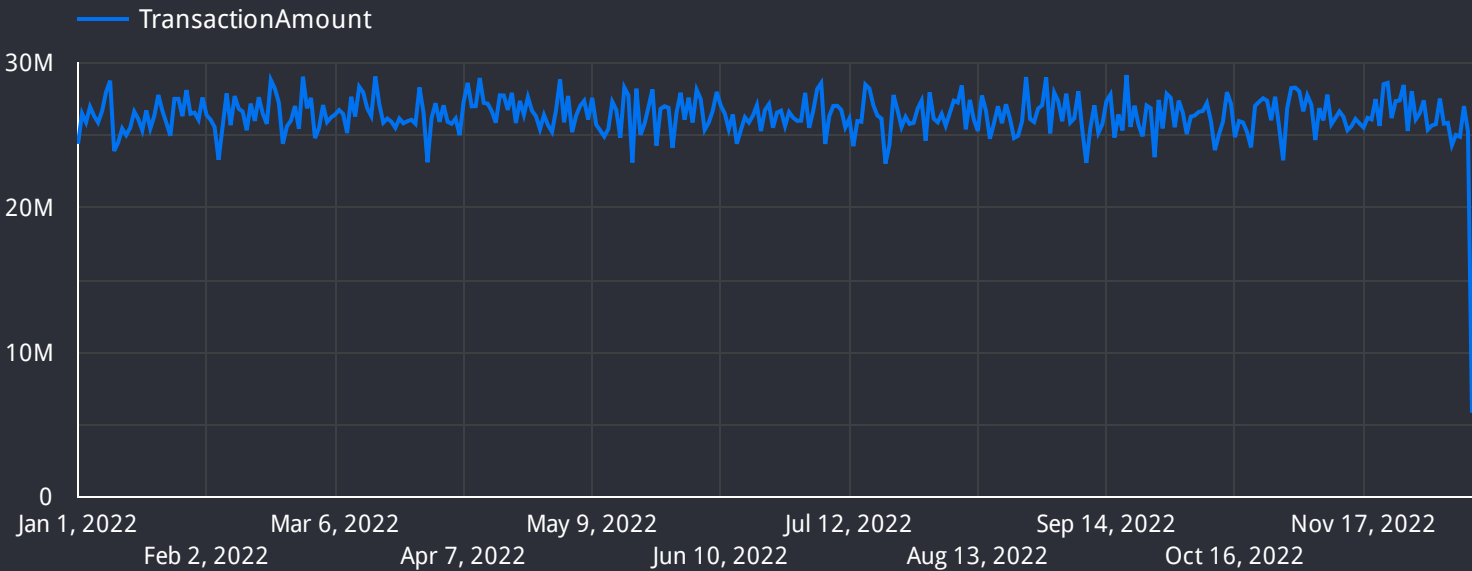
Revenue by City



Top 5 Best-Selling Products



Sales Trend Over Time



Transaction Details

	Transa...	Custo...	Transactio...	Transaction...	Payment...	Quantity	CustomerAge	CustomerGe...	LoyaltyPoi...	ProductN...	TransactionA...
1.	45094	45121	Feb 1, 2022, 7...	1249.21	Credit Card	3	35	Male	3564	T-Shirt	1,249.21
2.	250000		null	1567.78	Debit Card	3	25	Male	3829	T-Shirt	1,567.78
3.	499997	20933	Dec 14, 2022, ...	852.55	Debit Card	3	60	Female	2998	T-Shirt	852.55
4.	499993	48675	Dec 14, 2022, ...	1547.78	Cash	1	39	Male	7531	T-Shirt	1,547.78
5.	499978	37978	Dec 14, 2022, ...	411.69	Cash	3	43	Male	2678	T-Shirt	411.69
6.	6	7265	Jan 1, 2022, 1...	450.4	Credit Card	2	58	Female	1798	T-Shirt	450.4
7.	499971	18826	Dec 14, 2022, ...	1107.83	Debit Card	2	54	Female	246	T-Shirt	1,107.83
8.	499967	17405	Dec 14, 2022, ...	504.54	Debit Card	3	25	Male	1915	T-Shirt	504.54
9.	499966	3800	Dec 14, 2022, ...	388.03	Cash	5	61	Male	1144	T-Shirt	388.03
10.	499959	4409	Dec 14, 2022, ...	1997.62	Debit Card	2	72	Other	9337	T-Shirt	1,997.62
11	499956	4066	Dec 14, 2022	1384.37	Debit Card	5	48	Male	6566	T-Shirt	1,384.37

1 - 100 / 500000<>