

Credit Card Transaction Report

Total Transactions
656K

Transaction Amount
45M

Revenue
55M

Interest Earned
8M

week_start_date

1/1/2023

12/24/2023

Silver

Gold

Q4

Q3

Q2

Q1

F

M

Blue

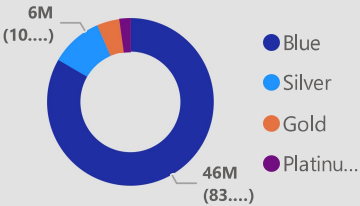
Platin...

Medium

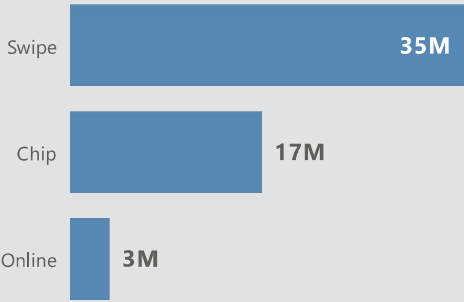
Low

High

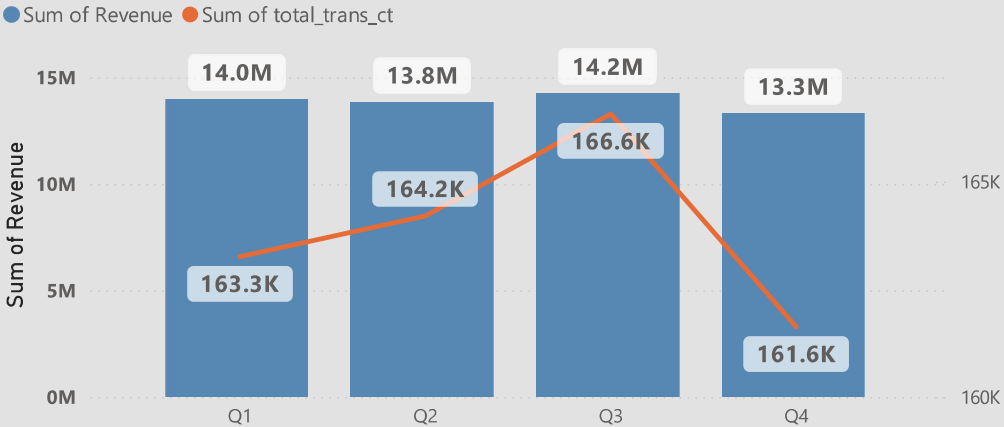
Revenue By Card Category



Revenue By Chip Type

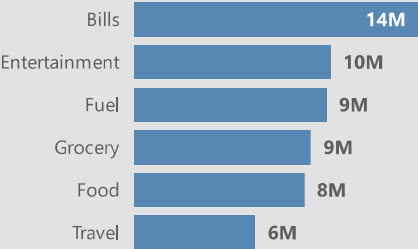


QTR Revenue and Total trans count

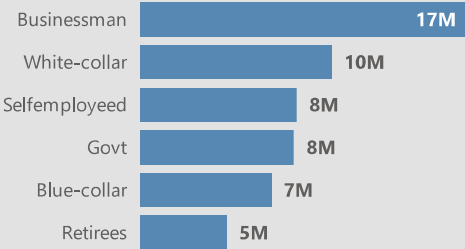


card_category	Sum of Revenue	Sum of total_trans_amt	Sum of interest_earned
Blue	46139398	36957875	6,495,887.74
Gold	2454072	2024078	373,784.16
Platinum	1135608	953314	161,629.05
Silver	5586332	4586746	812,081.28
Total	55315410	44522013	7,843,382.23

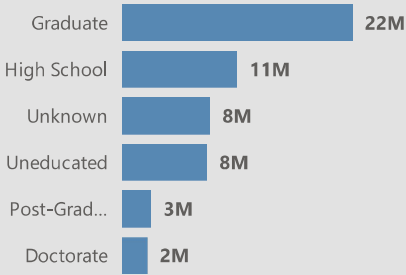
Revenue by expenditure type



Revenue by Job Type



Revenue by education Level



Revenue By Card Catagory

