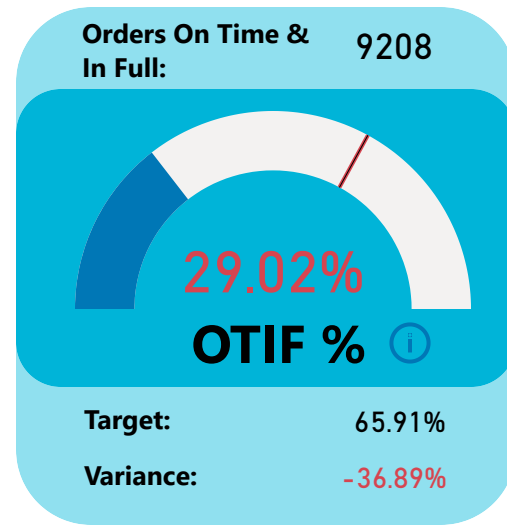
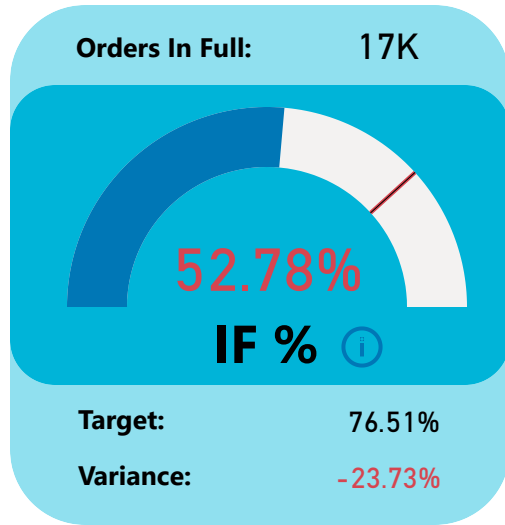


Glance at KPIs

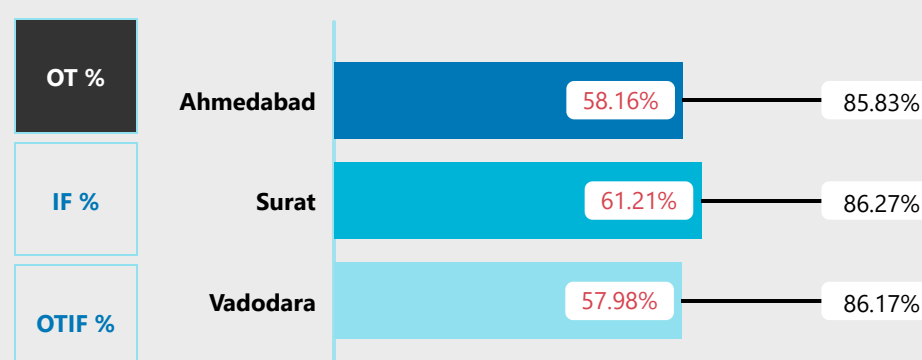
Select Month

All

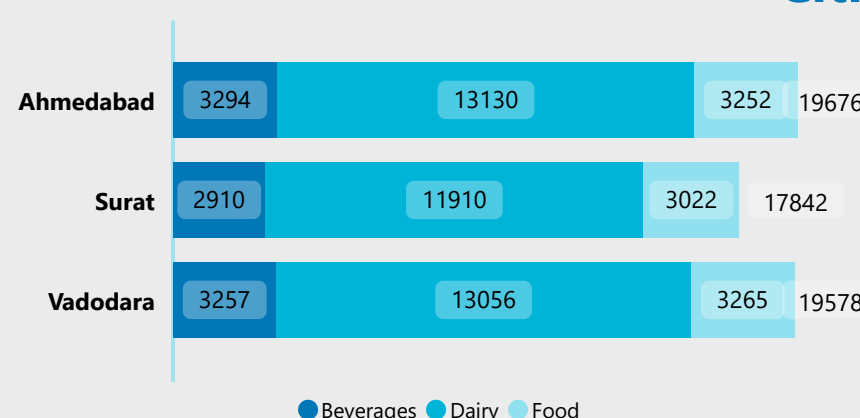


Glance at Cities

OT % vs Target by City



Product Category Orders by City



Gaze at KPI Trends

OT %

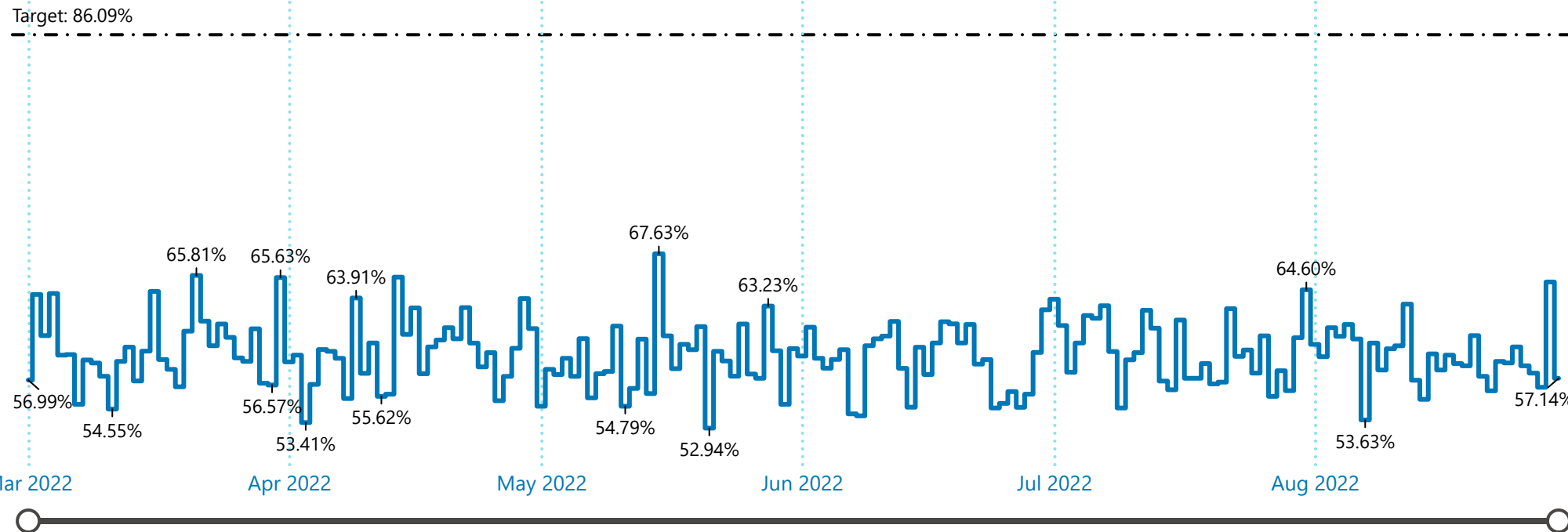
IF %

OTIF %

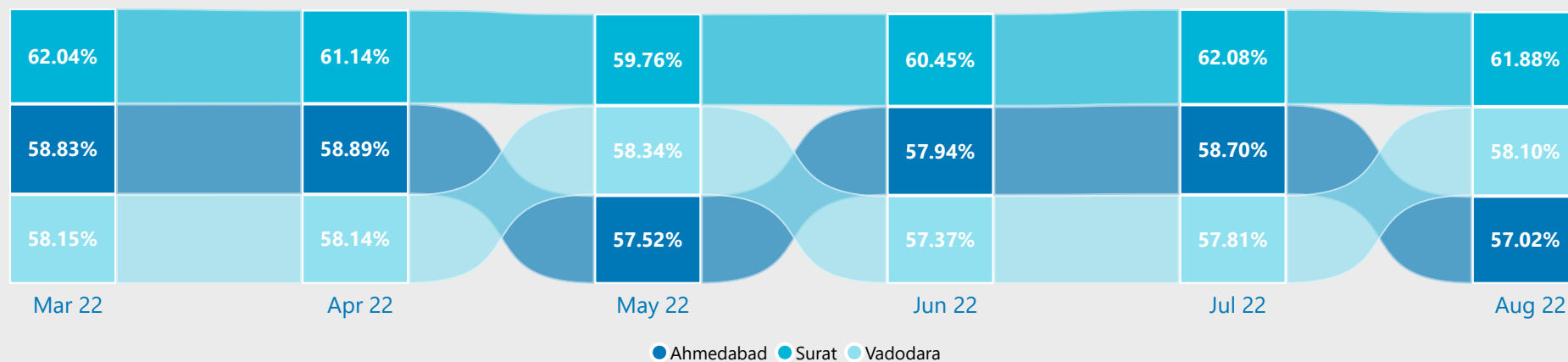
LiFR %

VoFR %

OT % Trend over Time



OT % Breakdown Trend by City



Gaze at Customers

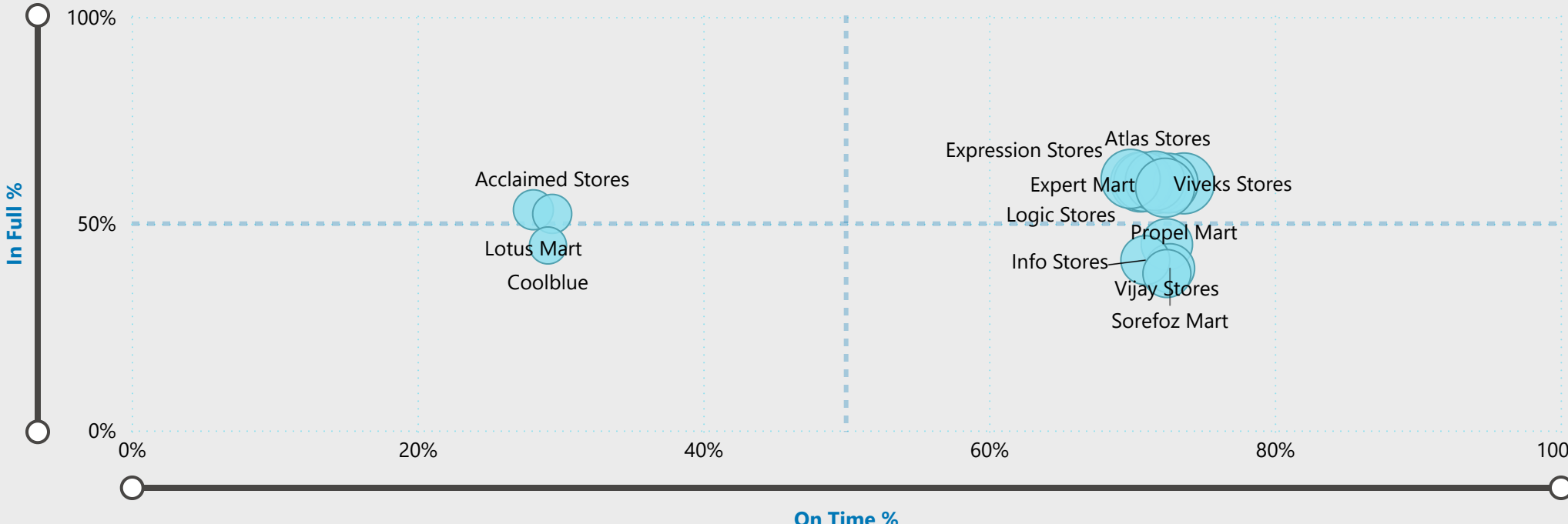
Ahmedabad

Surat

Vadodara

	Acclaimed Stores	Atlas Stores	Chiptec Stores	Coolblue	Elite Mart	Expert Mart	Expression Stores	Info Stores	Logic Stores	Lotus Mart	Propel Mart	Rel Fresh	Sorefoz Mart	Vijay Stores	Viveks Stores
OT %	29.43%	71.81%	71.62%	29.13%	72.45%	72.54%	69.92%	70.94%	70.82%	28.11%	73.64%	72.32%	72.67%	72.45%	70.61%
IF %	52.36%	59.78%	60.35%	44.73%	37.94%	59.81%	60.83%	41.16%	60.14%	53.35%	59.74%	58.69%	39.19%	44.98%	60.07%
OTIF %	15.47%	39.55%	38.73%	13.75%	24.37%	39.11%	38.39%	25.52%	38.78%	16.34%	40.92%	38.18%	25.89%	28.28%	39.44%
LiFR %	58.93%	75.48%	75.61%	51.53%	52.74%	75.48%	75.28%	53.05%	74.39%	60.08%	75.62%	74.54%	53.40%	59.23%	75.06%
VoFR %	95.85%	97.58%	97.58%	95.08%	95.29%	97.44%	97.54%	95.24%	97.45%	96.01%	97.70%	97.43%	95.33%	95.87%	97.57%

OT % vs IF % Segmentation



Gaze at Products

Select Month

All

Category

Food

Dairy

Beverages

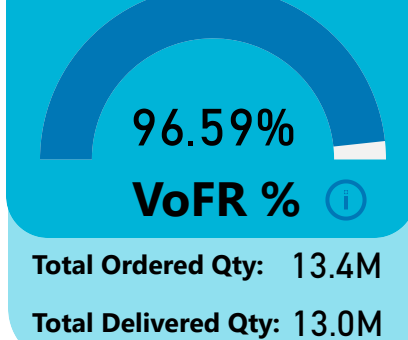
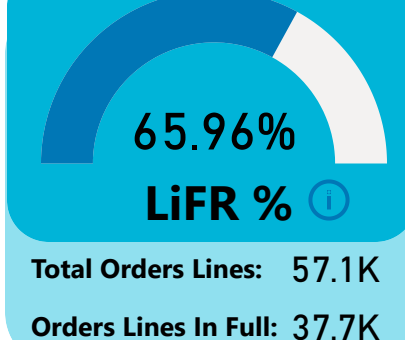
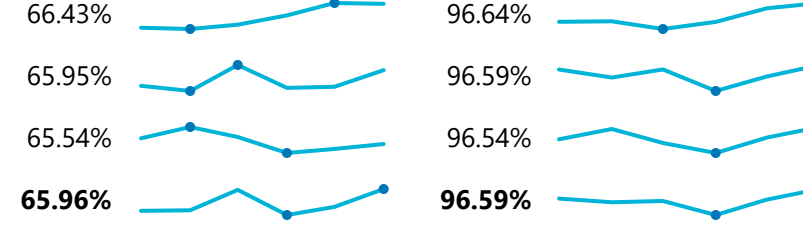
Total

LiFR %

LiFR % by month

VoFR %

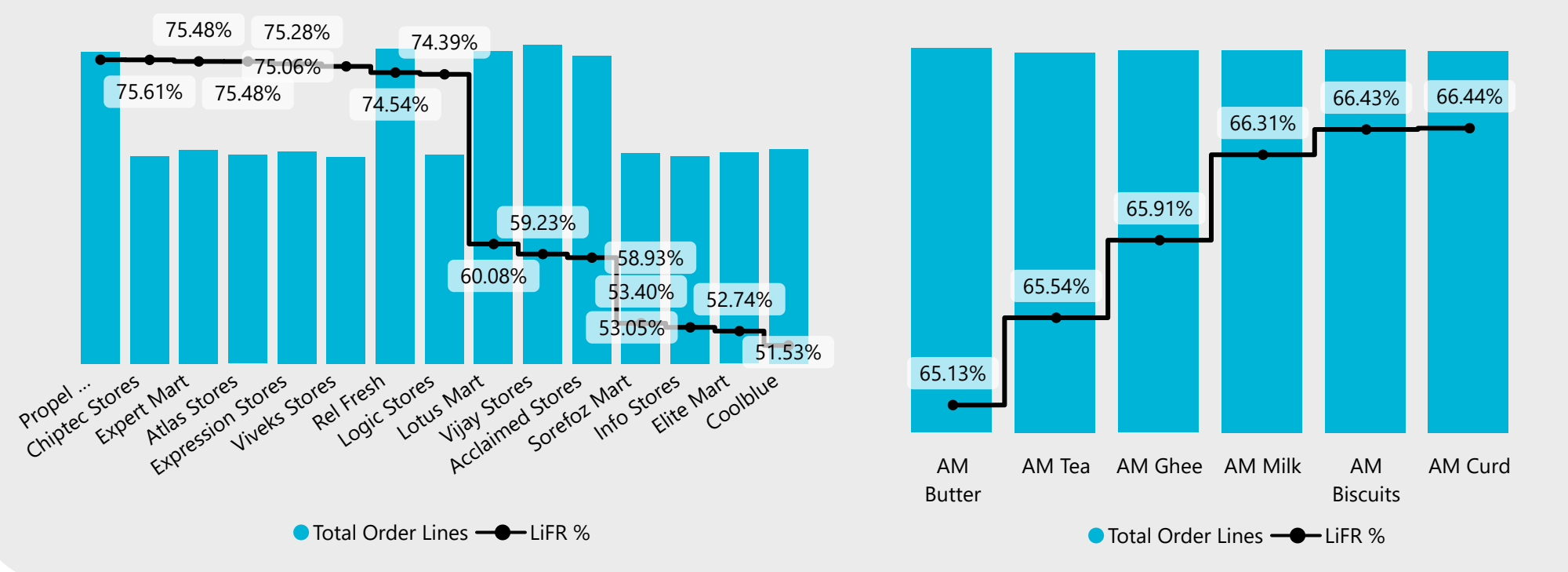
VoFR % by month



LiFR %


VoFR %

LiFR % Trend by Customers & Products



Gaze at Customer Lead Times

Delivery Delay Days by City



Total Delay Orders: 12999

1.69
ADD

3D Delay Orders: 2611

2D Delay Orders: 3998

1D Delay Orders: 6390

Delivery Delay Days & ADD by Customers

