


# Credit Card Transaction Report



Week\_Start\_Date ▼

All ▼

Clear

Revenue  
**55M**

Amount  
**45M**

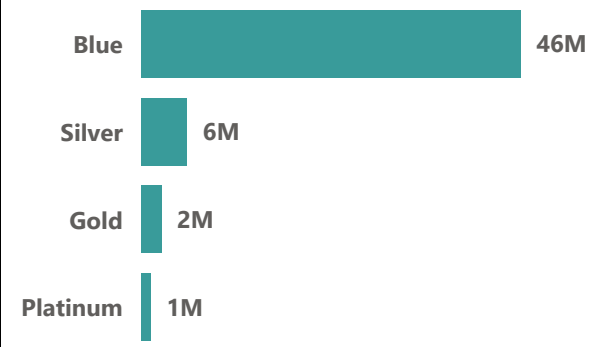
Interest  
**8M**

Count  
**656K**

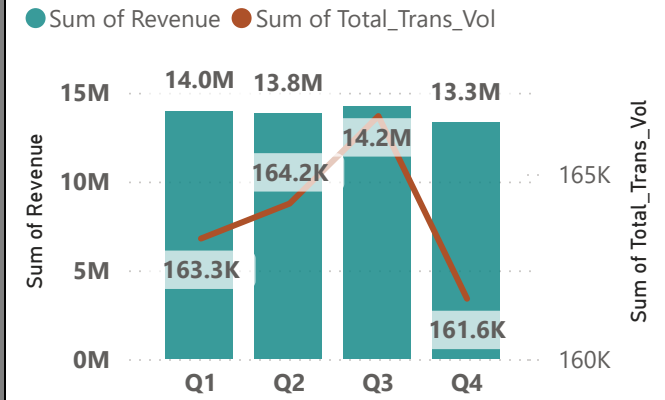


Card_Category	Sum of Revenue	Sum of Total_Trans_Amt	Sum of Interest_Ea
Platinum	1135608	953314	16
Gold	2454072	2024078	37
Silver	5586332	4586746	81
Blue	46139398	36957875	649
Total	55315410	44522013	784

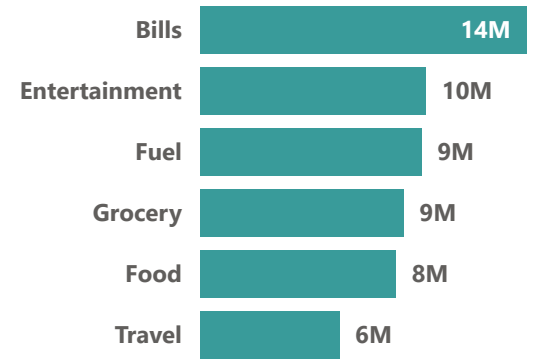
Revenue By Customer Job



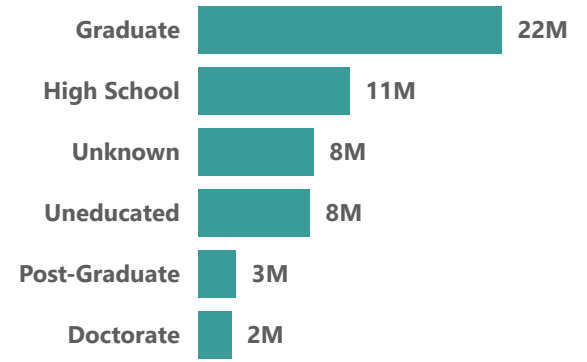
Qtr Revenue and Total Transaction Count



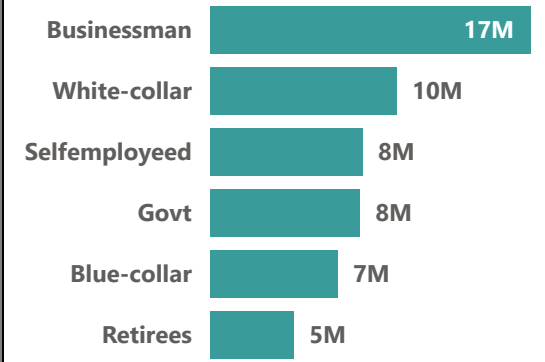
Revenue By Exp Type



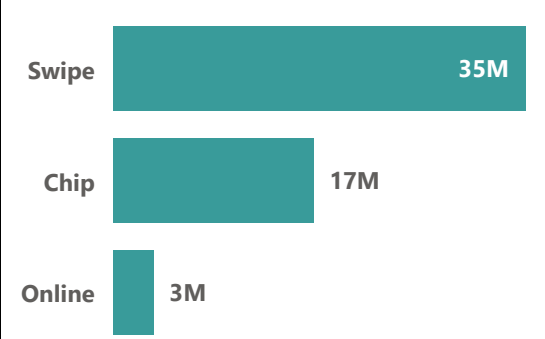
Revenue By Education Level



Revenue By Customer Job



Revenue By Customer Job



# Credit Card Customer

Revenue

55M

Total Income

576M

Interest

8M

CSS

3.19

Q4

Q3

Q2

Q1

Week\_Start\_Date

All

Swipe

Online

Chip

M

30M

F

25M

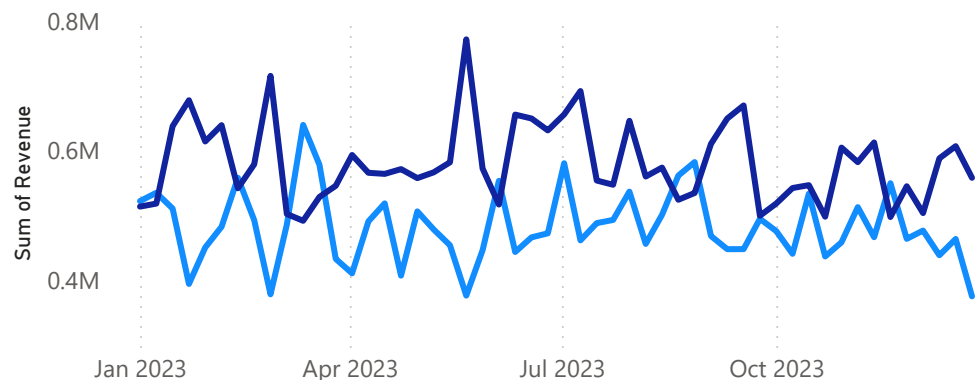
Silver

Blue

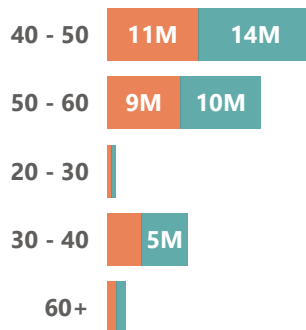
Gold

Platin...

Revenue by week



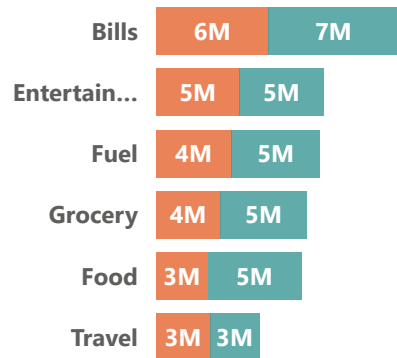
Revenue By Age Group



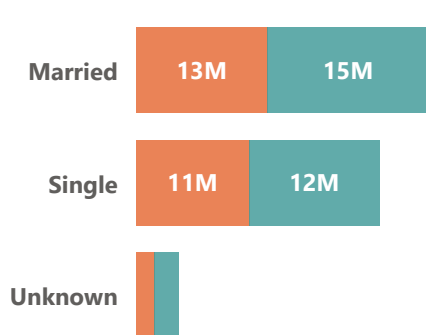
Customer\_Job Sum of Revenue Sum of Income Sum of Interest

Businessman	17387832	186959919
White-collar	10114656	103930055
Selfemployed	8261758	75313288
Govt	8111701	88773989
Blue-collar	6904279	72262158
Retirees	4535184	48675030
Total	55315410	575914439

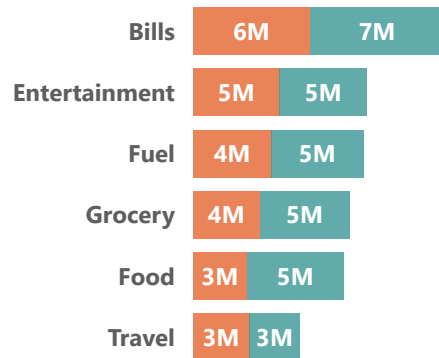
Revenue By Exp Type



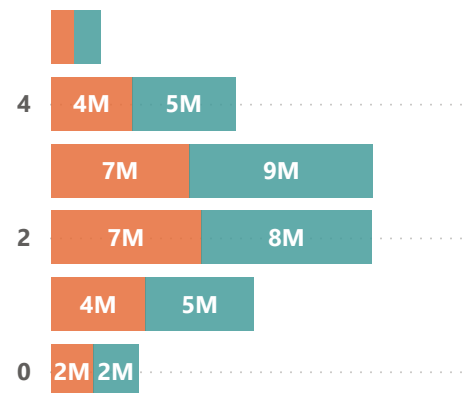
Revenue By marital Status



Revenue By Exp Type



Revenue By Dependent



Top % States

