

the 1990s, the incidence of *S. flexneri* has increased in the United Kingdom [10]. In the United States, *S. flexneri* has been reported as the most common serotype in the 1990s [11].

There is a paucity of data on the epidemiology of *S. flexneri* in the United Kingdom. In the 1980s, *S. flexneri* was the most commonly isolated serotype in the United Kingdom [12]. In the 1990s, *S. flexneri* was the most commonly isolated serotype in the United Kingdom [13]. In the 1990s, *S. flexneri* was the most commonly isolated serotype in the United Kingdom [14].

In the 1990s, *S. flexneri* was the most commonly isolated serotype in the United Kingdom [15]. In the 1990s, *S. flexneri* was the most commonly isolated serotype in the United Kingdom [16]. In the 1990s, *S. flexneri* was the most commonly isolated serotype in the United Kingdom [17].

In the 1990s, *S. flexneri* was the most commonly isolated serotype in the United Kingdom [18]. In the 1990s, *S. flexneri* was the most commonly isolated serotype in the United Kingdom [19]. In the 1990s, *S. flexneri* was the most commonly isolated serotype in the United Kingdom [20].


In the 1990s, *S. flexneri* was the most commonly isolated serotype in the United Kingdom [21]. In the 1990s, *S. flexneri* was the most commonly isolated serotype in the United Kingdom [22]. In the 1990s, *S. flexneri* was the most commonly isolated serotype in the United Kingdom [23].


In the 1990s, *S. flexneri* was the most commonly isolated serotype in the United Kingdom [24]. In the 1990s, *S. flexneri* was the most commonly isolated serotype in the United Kingdom [25]. In the 1990s, *S. flexneri* was the most commonly isolated serotype in the United Kingdom [26].

In the 1990s, *S. flexneri* was the most commonly isolated serotype in the United Kingdom [27]. In the 1990s, *S. flexneri* was the most commonly isolated serotype in the United Kingdom [28]. In the 1990s, *S. flexneri* was the most commonly isolated serotype in the United Kingdom [29].

In the 1990s, *S. flexneri* was the most commonly isolated serotype in the United Kingdom [30]. In the 1990s, *S. flexneri* was the most commonly isolated serotype in the United Kingdom [31]. In the 1990s, *S. flexneri* was the most commonly isolated serotype in the United Kingdom [32].


In the 1990s, *S. flexneri* was the most commonly isolated serotype in the United Kingdom [33]. In the 1990s, *S. flexneri* was the most commonly isolated serotype in the United Kingdom [34]. In the 1990s, *S. flexneri* was the most commonly isolated serotype in the United Kingdom [35].







五、六十年代初的北京城








圖 3-1



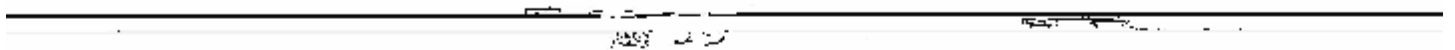





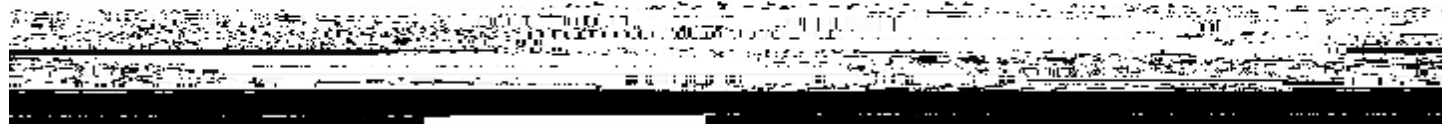


圖 3-2







1. The first part of the document is a list of the names of the persons who were present at the meeting. The names are listed in alphabetical order.

2. The second part of the document is a list of the topics that were discussed at the meeting. The topics are listed in alphabetical order.

3. The third part of the document is a list of the actions that were taken at the meeting. The actions are listed in alphabetical order.

4. The fourth part of the document is a list of the decisions that were made at the meeting. The decisions are listed in alphabetical order.

5. The fifth part of the document is a list of the recommendations that were made at the meeting. The recommendations are listed in alphabetical order.

6. The sixth part of the document is a list of the conclusions that were reached at the meeting. The conclusions are listed in alphabetical order.

7. The seventh part of the document is a list of the next steps that will be taken. The next steps are listed in alphabetical order.

8. The eighth part of the document is a list of the people who were responsible for the work that was done at the meeting. The people are listed in alphabetical order.

9. The ninth part of the document is a list of the people who were present at the meeting. The people are listed in alphabetical order.

10. The tenth part of the document is a list of the people who were present at the meeting. The people are listed in alphabetical order.

