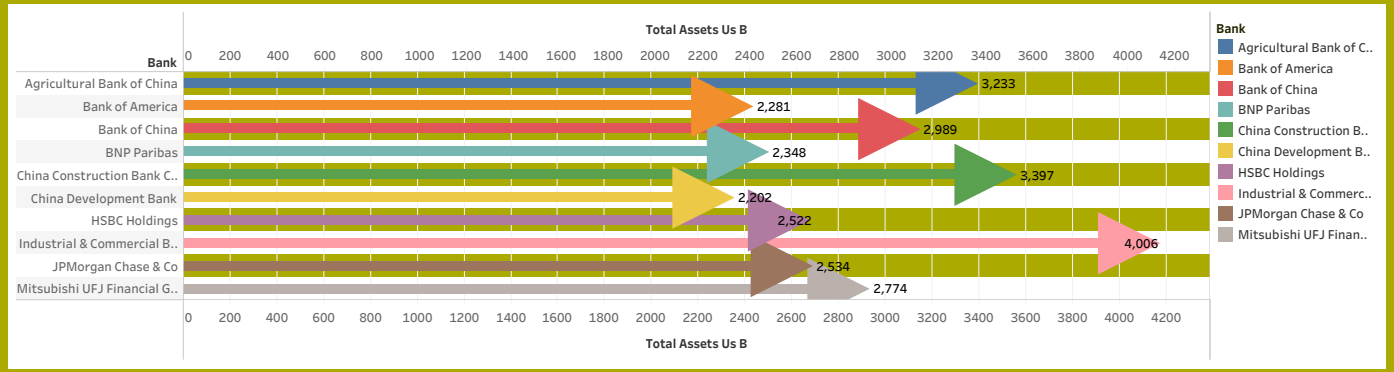


Story board

This graph explains on about the total asses..

Total assests of the banks around the wor..



Story board

This graph explains on
about the total asses..

Total assests of the
banks around the wor..

Barclays PLC Banco SantanderGroupe BPCE
Royal Bank of CanadaBank of AmericaDeutsche Bank
Postal Savings Bank of ChinaBNP Paribas
China Development BankMitsubishi UFJ Financial Group
Bank of ChinaAgricultural Bank of China
Industrial & Commercial Bank of China
Mizuho Financial GroupChina Construction Bank Corp
Sumitomo Mitsui Financial GroupCredit Agricole Group
JPMorgan Chase & CoSociete Generale
HSBC HoldingsBank of CommunicationsLloyds Banking Group
Citigroup IncJapan Post BankWells Fargo

Bank

Agricultural Bank of C..
Banco Santander
Bank of America
Bank of China
Bank of Communicati..
Barclays PLC
BNP Paribas
China Construction B..
China Development B..
Citigroup Inc
Credit Agricole Group
Deutsche Bank
Groupe BPCE
HSBC Holdings
Industrial & Commerc..

Story board

This graph explains on about the total asses..

Total assets of the banks around the wor..

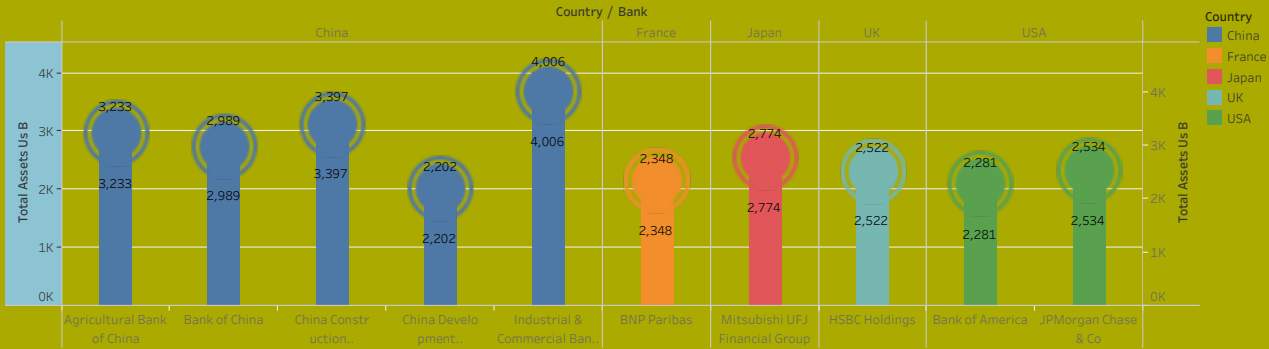
China

France

Japan

UK

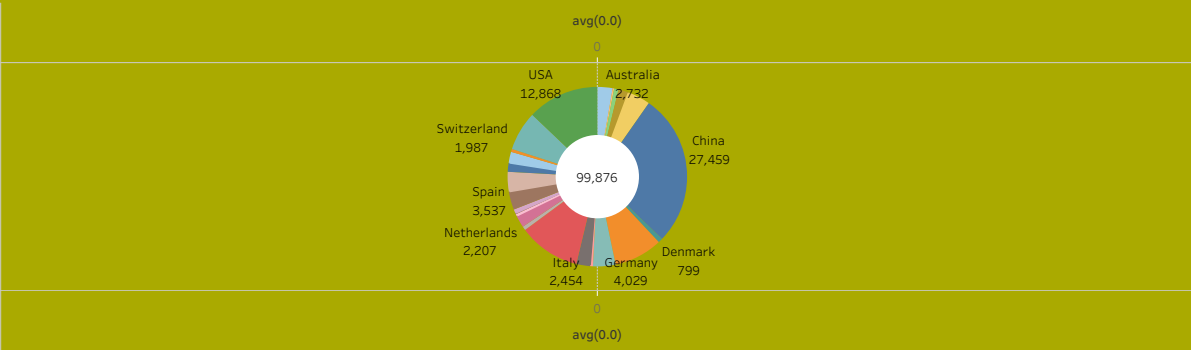
USA



Story board

This graph explains on about the total asses..

Total assests of the banks around the wor..



- Country
- Australia
 - Austria
 - Belgium
 - Brazil
 - Canada
 - China
 - Denmark
 - France
 - Germany
 - India
 - Italy
 - Japan
 - Luxembourg

Total Assets Us B

99,876

Story board

This graph explains on about the total asses..	Total assests of the banks around the wor..				
--	---	--	--	--	--

Story board

This graph explains on about the total asses...

Total assests of the banks around the wor...

