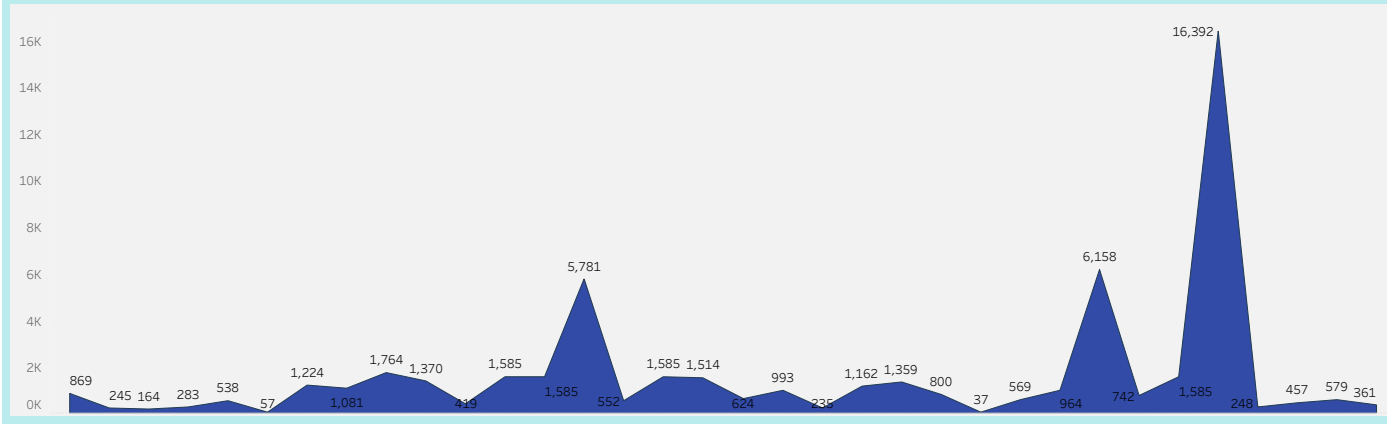


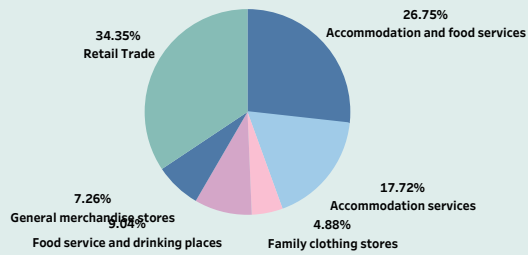
Expenses 2

Transportation:This density map potrays ..	Taxes & Licenses: This Pie Chart illustrates t..	Employee Cost: This split bar represent th..	Fuel: This Piechart illustrates expenditur..	Maintenance : This line chart illustrates the ..
--	--	--	--	--



Expenses 2

Transportation:This density map potrays ..	Taxes & Licenses: This Pie Chart illustrates t..	Employee Cost: This split bar represent th..	Fuel: This Piechart illustrates expenditur..	Maintenance : This line chart illustrates the ..
--	--	--	--	--



Expenses 2

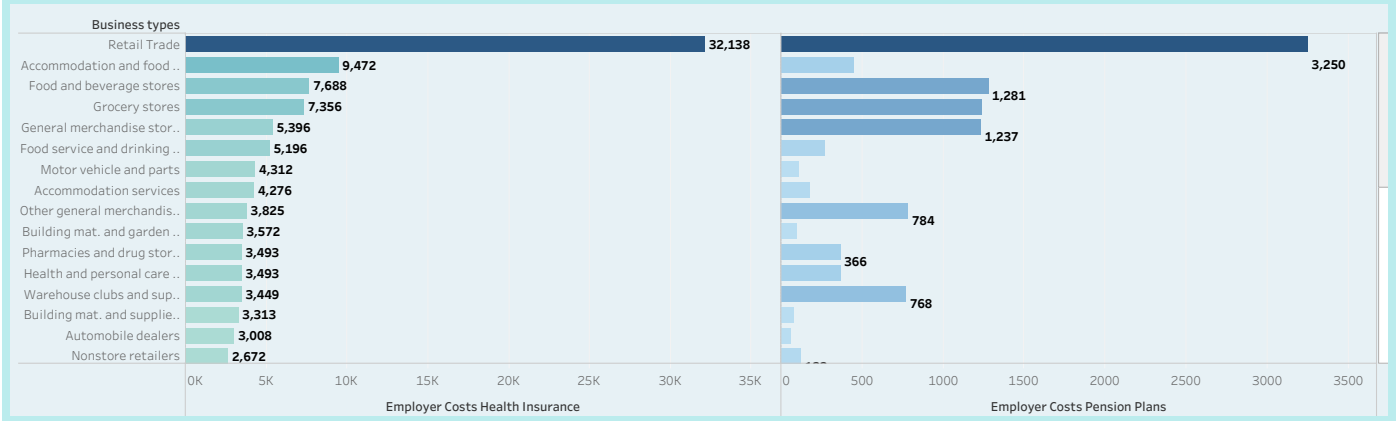
Transportation:This density map potrays ..

Taxes & Licenses: This Pie Chart illustrates t..

Employee Cost: This split bar represent th..

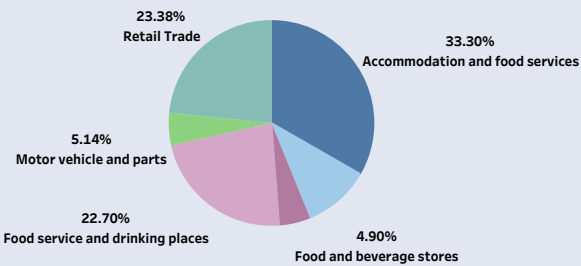
Fuel: This Piechart illustrates expenditur..

Maintenance : This line chart illustrates the ..



Expenses 2

Transportation:This density map potrays ..	Taxes & Licenses: This Pie Chart illustrates t..	Employee Cost: This split bar represent th..	Fuel: This Piechart illustrates expenditur..	Maintenance : This line chart illustrates the ..
--	--	--	--	--



Expenses 2

Transportation:This density map portrays ..	Taxes & Licenses: This Pie Chart illustrates t..	Employee Cost: This split bar represent th..	Fuel: This Piechart illustrates expenditur..	Maintenance : This line chart illustrates the ..
---	--	--	--	--

