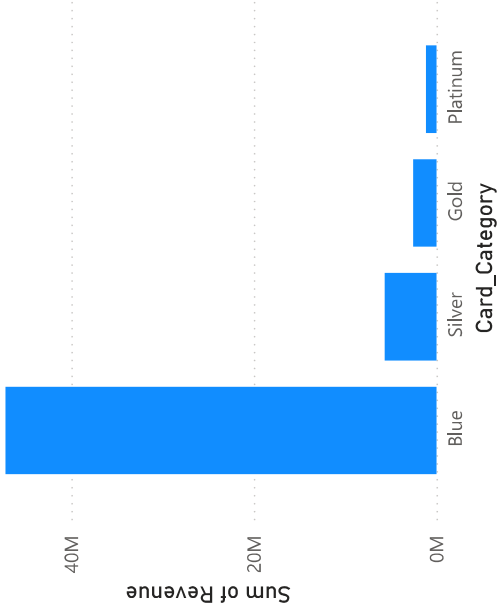


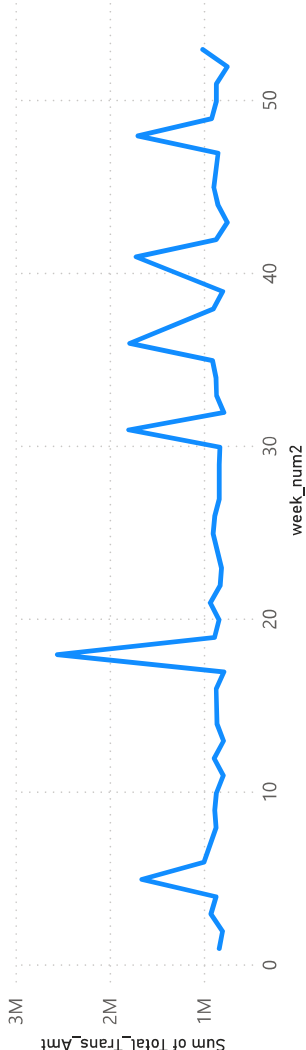


Sum of Revenue by Card\_Category



week_num2	Previous_week_Revenue	Current_week_Revenue	wow_revenue
53	933134	1201601	28.8%
52	1070439	933134	-12.8%
51	1078915	1070439	-0.8%
50	1131281	1078915	-4.6%
49	2108686	1131281	-46.4%
48	1047120	2108686	101.4%
47		1047120	
45	1063063	1099070	3.4%
44	1021631	1063063	4.0%

Sum of Total\_Trans\_Amt by week\_num2



Delinquent_Acc	%GT Count of Delinquent_Acc
0	93.94%
1	6.06%
Total	100.00%

Activation_30_Days	%GT Count of Activation_30_Days
0	42.54%
1	57.46%
Total	100.00%

# Credit Card Transaction Report

Week Start Date

31-12-2023

Blue

Gold

Silver

Total Revenue

1M

Total Transc Amount

1M

Total Interest Earned

139K

Total Transc count

12K

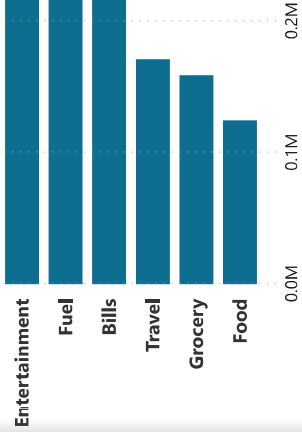
F

M

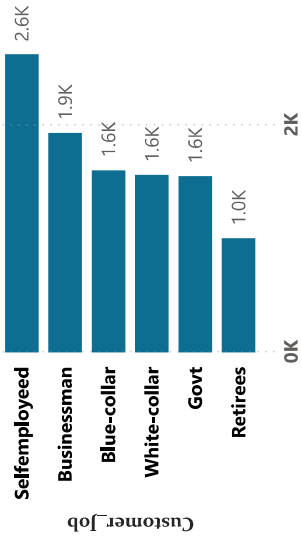
Q4

Card_Category	Sum of Revenue	Sum of Total_Trans_Amt	Sum of Interest_Earned
Blue	1049214	882874	118285
Gold	79610	67284	10971
Silver	72777	60850	9842
Total	1201601	1011008	139098

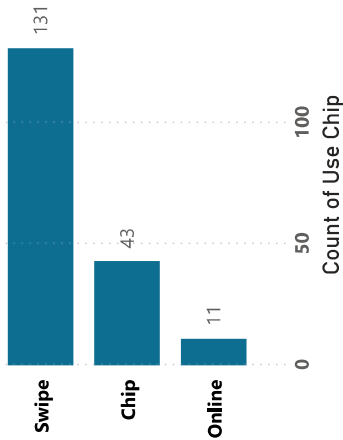
Revenue by Expenditure type



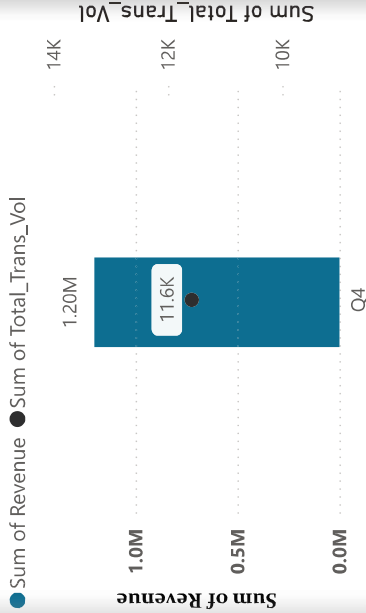
Count of Customer\_Job by Customer\_Job



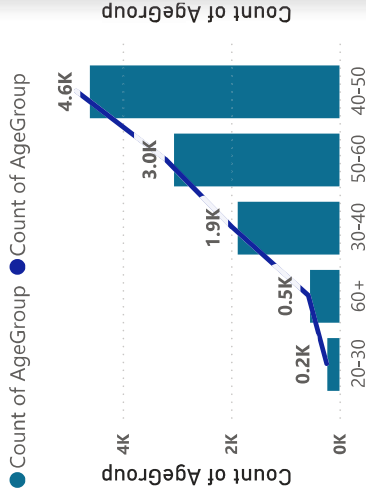
Transaction using Chip



QTR Revenue & total trans count



Count of Age by AgeGroup



Count of Gender by Gender

