

Sales Forecasting and Anomaly Detection

\$2M

Total Sales

4916

Total Orders

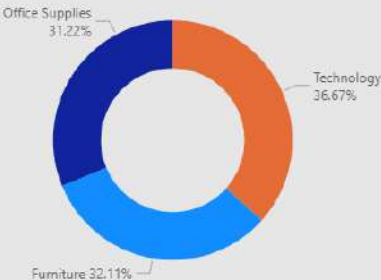
\$230

Average Order Value

Top 10 City by Sales



Sales Distribution by Product Category



Sales Trend



793

Total Customers

\$335K

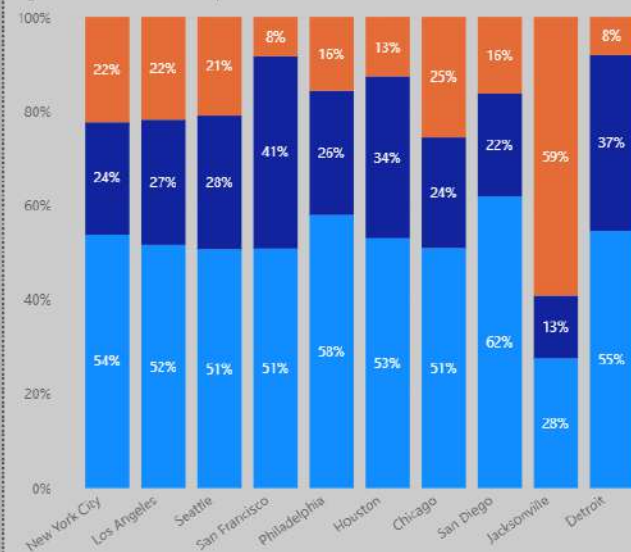
Customer LTV

0.99

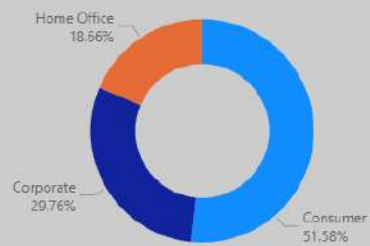
Product Satisfaction Score

Top 10 City Segment Distribution by Sales

Segment ● Consumer ● Corporate ● Home Office



Customer Distribution by Segment



Customer LTV by Region

