

README

新建一篇博文

来到博客所在根目录下，看见以下文件

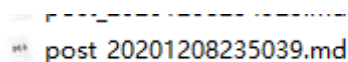
名称	修改时间
.git	2020/12/08 23:50
archetypes	2020/12/08 23:50
content	2020/12/08 23:50
data	2020/12/08 23:50
docs	2020/12/08 23:50
layouts	2020/12/08 23:50
resources	2020/12/08 23:50
static	2020/12/08 23:50
themes	2020/12/08 23:50
check_post.cmd	2020/12/08 23:50
config.toml	2020/12/08 23:50
new_post.cmd	2020/12/08 23:50
publish.cmd	2020/12/08 23:50

双击new_post.cmd来创建一篇新博文，红色标注处代表成功创建

```
C:\WINDOWS\system32\cmd.exe
C:\Users\nekogee\Hugo\Sites\wx\content\post_20201208235039.md created
Microsoft Windows [版本 10.0.18363.1198]
(c) 2019 Microsoft Corporation。保留所有权利。
C:\Users\nekogee\Hugo\Sites\wx>
```

编辑博文内容

来到content文件夹下，找到刚才创建的新博文：



打开该博文，看到如下内容：

```
title: "Post_20201208235039"
date: 2020-12-08T23:50:40+08:00
draft: true
```

将title的双引号里的内容改成自己想要的标题，将true改成false，修改后的效果如下：

```
title: "你好👋"  
date: 2020-12-08T23:50:40+08:00  
draft: false
```

(借助喜欢的markdown编辑器，如typora) 使用markdown来编写自己的博文内容：



添加图片：

(1) 先把想添加的图片粘贴到static文件夹



(2) 右键，选插入图像



(3) 在圆括号里粘贴图片名（不要中文），方括号里随便，如下

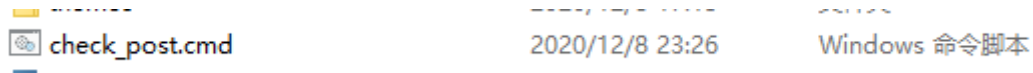
📁! [这里随便填，可以描述你的图片](trees.jpg)

保存编写内容（文件→保存）或者CTRL+S，保存后md后的小点消失了：

📄 post_20201208235039.md - Typora

查看博文

回到上一级目录，双击check_post文件



出现了这个：

```
C:\WINDOWS\system32\cmd.exe
WARN 2020/12/09 00:03:52 Page.RSSLink is deprecated and will be removed in a future release. Use the Output Form
k, e.g. something like:
  {{ with .OutputFormats.Get "RSS" }} {{ .RelPermalink }} {{ end }}

| EN
-----
Pages                6
Paginator pages      0
Non-page files       0
Static files         1
Processed images     0
Aliases              1
Sitemaps             1
Cleaned              0

Built in 85 ms
Watching for changes in C:\Users\nekogee\Hugo\Sites\wx\{archetypes,content,data,layouts,static,themes}
Watching for config changes in C:\Users\nekogee\Hugo\Sites\wx\config.toml
Environment: "development"
Serving pages from memory
Running in Fast Render Mode. For full rebuilds on change: hugo server --disableFastRender
Web Server is available at http://localhost:1313/serendipitist27/ (bind address 127.0.0.1)
Press Ctrl+C to stop
```

复制划红线的网址（每次的网址可能会不一样）到浏览器访问（不要关掉黑色窗口）：

Anybody Home?

A Simple Theme

你好 🤖

8. December, 2020

测试 testteste ethtrhrthrhfgghfghghfhd

Post_20201208234923

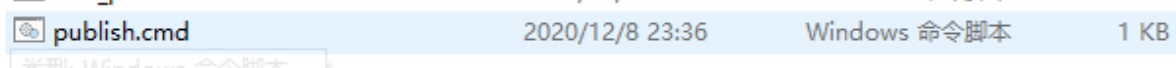
8. December, 2020

访问完毕后，在黑色窗口上按CTRL+C，再输入y，按enter，黑色窗口就会关闭（不要直接点右上角×关闭）

```
Running in Fast Render Mode. For full rebuilds on change: hugo server --disableFastRender
Web Server is available at http://localhost:1313/serendipitist27/ (bind address 127.0.0.1)
Press Ctrl+C to stop
终止批处理操作吗(Y/N)? y
```

发布！

如果觉得文章可以正式发布了，双击publish.cmd



如果出现了fatal, error这样的词，应该是网不太好，这个时候关掉窗口再次双击public.cmd

失败的提交类似下面：

```
Compressing objects: 100% (8/8), done.
error: RPC failed; curl 18 transfer closed with outstanding read data
fatal: the remote end hung up unexpectedly
Writing objects: 100% (9/9), 1.54 MiB | 5.00 KiB/s, done.
Total 9 (delta 5), reused 0 (delta 0), pack-reused 0
fatal: the remote end hung up unexpectedly
Everything up-to-date
Microsoft Windows [版本 10.0.18363.1198]
(c) 2019 Microsoft Corporation. 保留所有权利。

C:\Users\nekogee\Hugo\Sites\wx>
```

成功的提交类似下面：

```
C:\WINDOWS\system32\cmd.exe

The file will have its original line endings in your working directory
warning: LF will be replaced by CRLF in docs/index.html.
The file will have its original line endings in your working directory
warning: LF will be replaced by CRLF in docs/index.xml.
The file will have its original line endings in your working directory
warning: LF will be replaced by CRLF in docs/post_20201208235039/index.h
The file will have its original line endings in your working directory
warning: LF will be replaced by CRLF in docs/sitemap.xml.
The file will have its original line endings in your working directory
warning: LF will be replaced by CRLF in docs/tags/index.xml.
The file will have its original line endings in your working directory
[main 21b279c] 周三-12-09_0010_post
1 file changed, 2 insertions(+), 3 deletions(-)
Enumerating objects: 5, done.
Counting objects: 100% (5/5), done.
Delta compression using up to 4 threads
Compressing objects: 100% (3/3), done.
Writing objects: 100% (3/3), 351 bytes | 351.00 KiB/s, done.
Total 3 (delta 2), reused 0 (delta 0), pack-reused 0
remote: Resolving deltas: 100% (2/2), completed with 2 local objects.
To https://github.com/767508549/serendipitist27.git
037c6e0..21b279c main -> main
Branch 'main' set up to track remote branch 'main' from 'origin'.
Microsoft Windows [版本 10.0.18363.1198]
(c) 2019 Microsoft Corporation. 保留所有权利。

C:\Users\nekogee\Hugo\Sites\wx>
```

过一段时间后，成功发布的内容就会被更新在<https://767508549.github.io/serendipitist27/>上

删除博文

在content文件夹下直接删除对应的博文，并运行publish.cmd即可。