



Google Play Store App Dashboard

Revenue & Sentiment



9638

Total Unique Apps



367M

Total Revenue



147bn

Total Installs



4bn

Total Reviews



33

Total Category

4.20

Average Rating



App Type

Free

Paid

Year

2010

2013

2016

2011

2014

2017

2012

2015

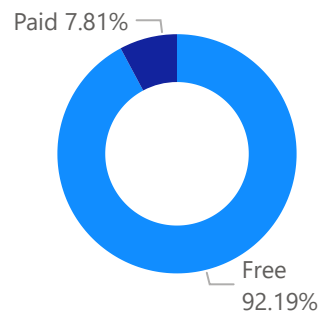
2018

Content Rating

- ☐ Adults only 18+
- ☐ Everyone
- ☐ Everyone 10+
- ☐ Mature 17+
- ☐ Teen

PRODUCT ANALYSIS

Total Unique Apps by Type

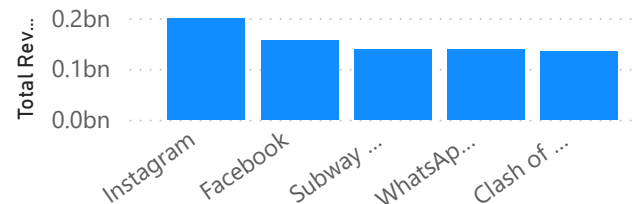


Top 5

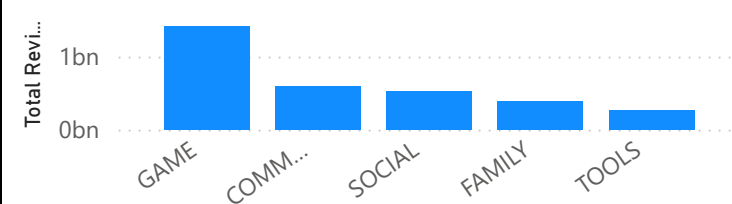
Total Installs

Total Reviews

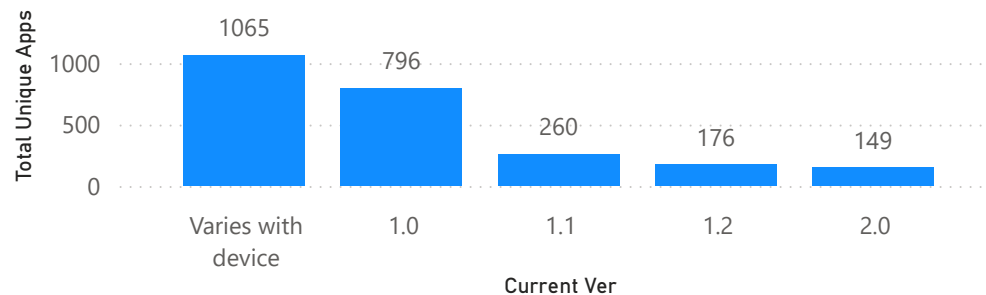
Total Reviews by App



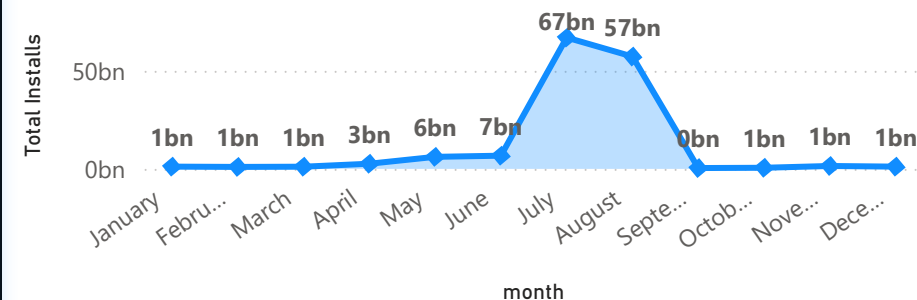
Total Reviews by Category



Total Unique Apps by Current Ver



Total Installs by month





App Type

Free

Paid

Sentiment Type

Negative

Neutral

Positive

753

Total Unique Apps

367M

Total Revenue

303

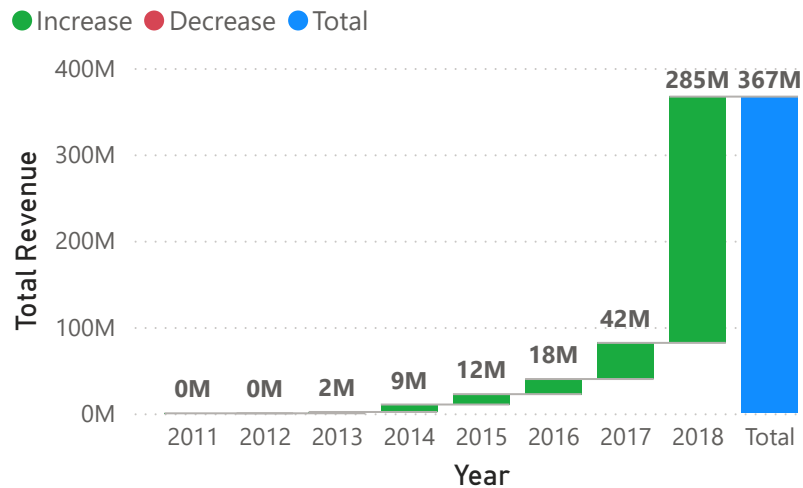
Sentiment Count

0.50

Avg Sentiment Subjectivity

Revenue Analysis

Total Revenue by Year



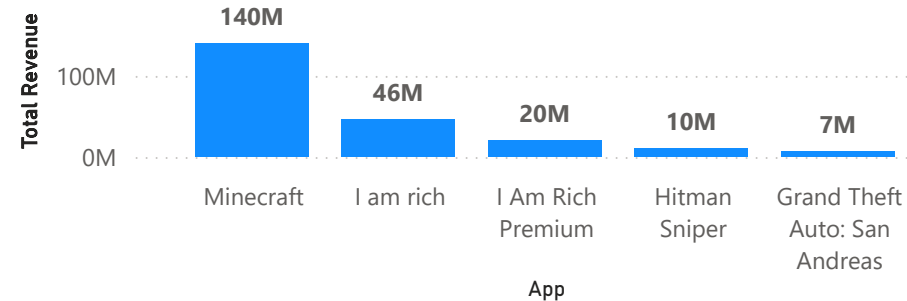
Top 5 Revenue

App

Category

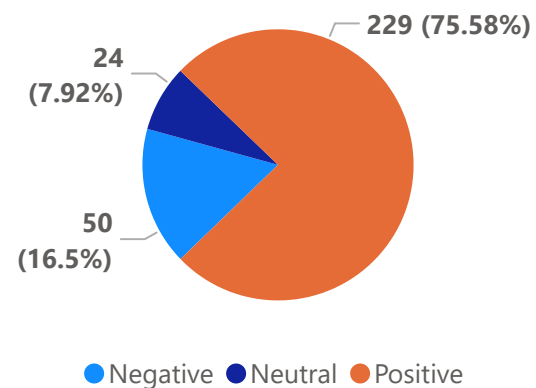
Genres

Total Revenue by App



Sentiment Analysis

Sentiment Composition



Sentiment Count by Translated_Review

