

UI/UX Design

Project : Student Details Website

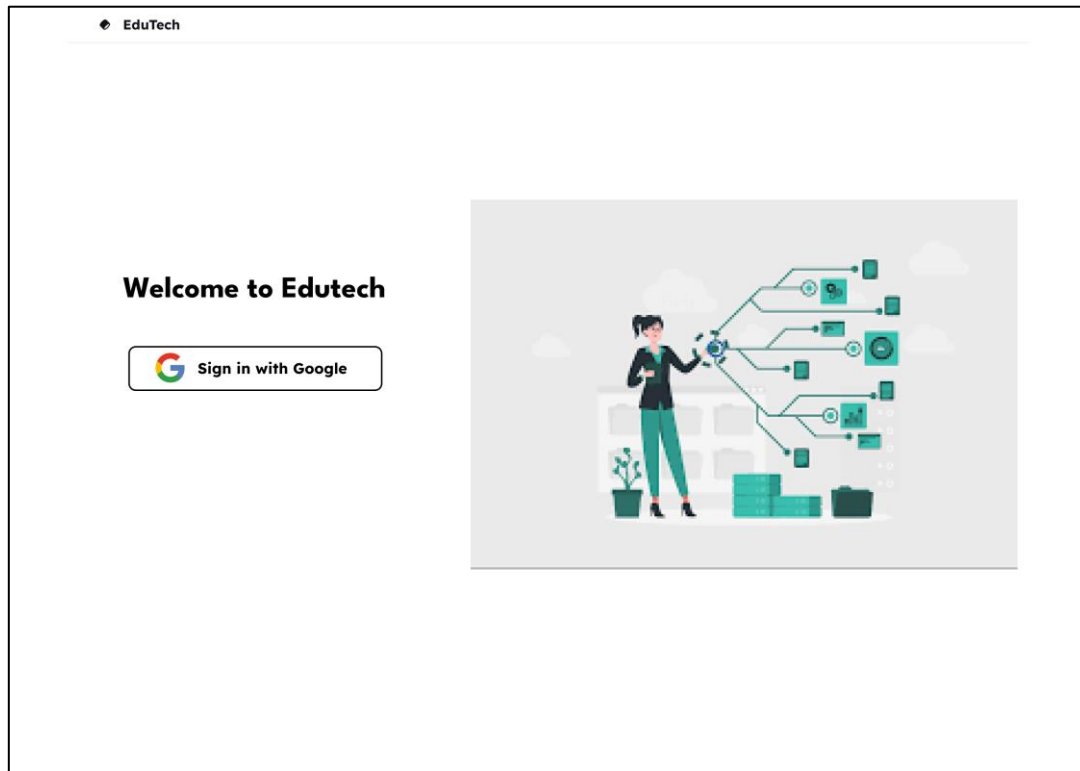
Group 5 :

Ramandeep Saroj

Hande Rajat Santosh

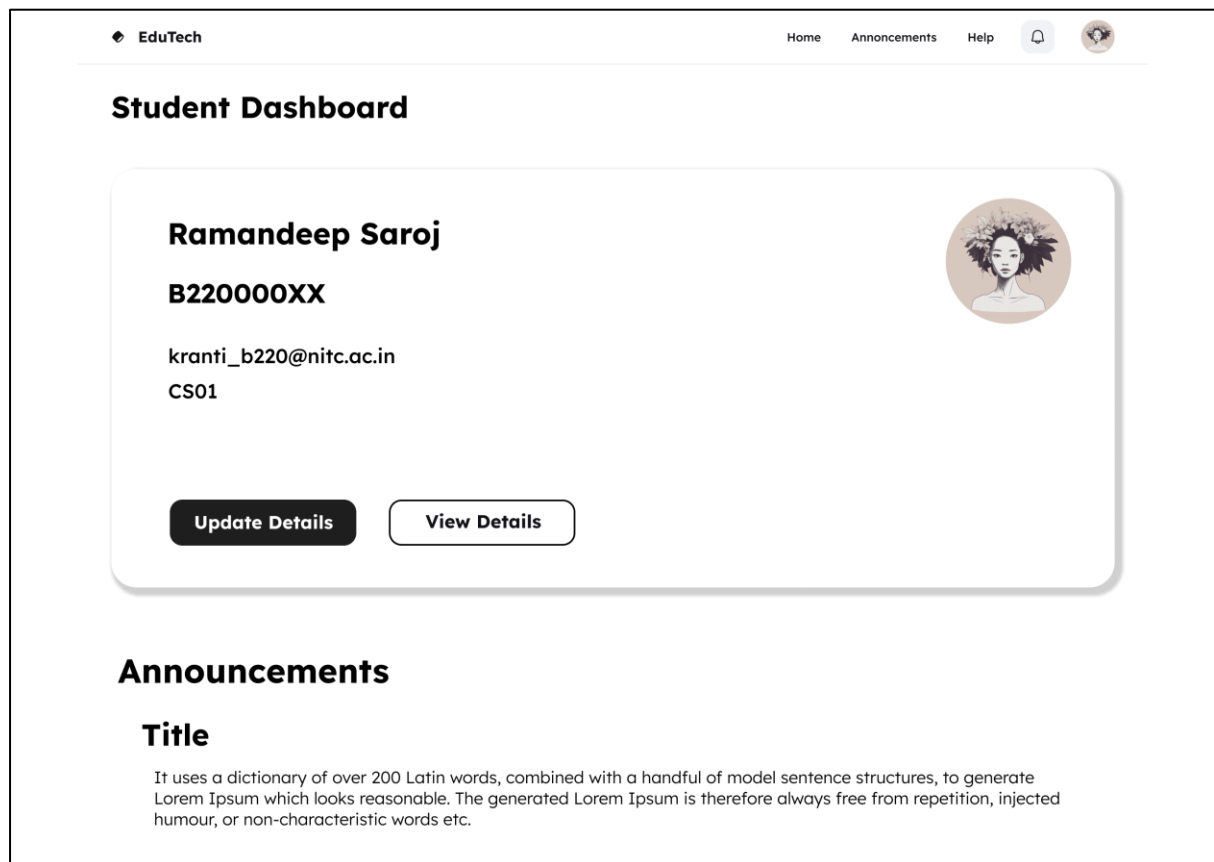
Kranti Sambhav

Login Page



User login through institute mail id (for all type of roles)

Landing Page



Landing page for students

Update Details Section (students)

The screenshot shows the 'Update participation details' section of the EduTech application. At the top, there is a navigation bar with the EduTech logo and links for Home, Announcements, Help, a notification bell, and a user profile icon. Below the navigation bar, a back arrow is visible on the left. The main heading is 'Update participation details'. On the left side, there is a vertical menu with three buttons: 'Update Details' (highlighted in dark blue), 'View Details', and 'Profile'. The main content area displays six event categories, each with an icon and a label: 'Technical Event' (gears icon), 'Cultural Event' (masks icon), 'Sports Event' (soccer ball icon), 'Professional Societies' (group of people icon), 'Publications' (document icon), and 'Clubs' (building icon).

EduTech

HomeAnnouncementsHelp


←


Update participation details


Update Details


View Details


Profile


Technical Event

Cultural Event

Sports Event

Professional Societies

Publications

Clubs

Students can view all events, upon clicking on particular event type, forms would appear as shown below.

Event participation forms

EduTech

HomeAnnouncementsHelp

←

Update Details

View Details

Profile

Technical Event details

Event Name *

Event Category *

Select

Date *

Role *

Achievement

Position secured

Achievement details

Other details

Participation Certificate*

Submit

The compulsory fields are marked with '*' sign. Some fields are dropdown boxes. Date to be selected from calender. Form design for technical and cultural events would be same.

Some more forms...

EduTech

HomeAnnouncementsHelp

←

Update Details

View Details

Profile

Sports Event details

Event Name *

Sport category *

Select

Date *

Role

Achievement

Position secured

Achievement details

Other details

Participation Certificate *

Submit

Some more forms...

EduTech

HomeAnnouncementsHelp

←

Update Details

View Details

Profile

Placement / Internship details

Placement Type *

Select

Company Name *

Joining Date *

End Date

Role *

Offer Letter *

Submit

Publication details

EduTech

HomeAnnouncementsHelp

←

Update Details

View Details

Profile

Publications detail

Publication Title *

Search

Authors *

Year *

Journal/Conference *

Upload Publication *

Submit

Students can view the faculty publications, select them from Publication title, and the form gets filled, if the publication details is present in faculty publication database table. Faculty publication data is present beforehand for the students to simplify the publication details submission process.

Viewing the details

EduTech

HomeAnnouncementsHelp

←

Update Details

View Details

Profile

Details

Technical Events

Event	Event Category	Date	Status
Tathva	Workshop	2023/15/03	Approved

Internship

Company	Position	Date	Status
Oracle	Junior App Developer	2023/24/08	Pending

Students can view the submitted details in view details section. Current status of submission can be seen (approved, pending, rejected). On clicking the particular event, you can view the submitted details form, as shown below.

View submitted details

EduTech

HomeAnnouncementsHelp

←

Update Details

View Details

Profile

Details page

Name

Hande Rajat

Roll number

B220XXCS

Event Name

Ragam

Event Category

Dance

Date

2024/15/03

Role

Participant

Achievement

2nd position

Achievement details

Other details

Proof of Participation

Remark * (by FA)

Approved

Update and Resubmit

Students can view the submitted details in this section. If the Remark by FA is 'Rejected', students have the provision to update and resubmit the details. On clicking the 'Update and Resubmit' button, the corresponding update event details form would appear, with details prefilled in the form. Students can edit the details and submit the form.

Profile Section

EduTech

HomeAnnouncementsHelp

←

Update Details

View Details

Profile

Profile

Name *

Registration number *

Date of Birth *

Gender *

Programme *

Branch *

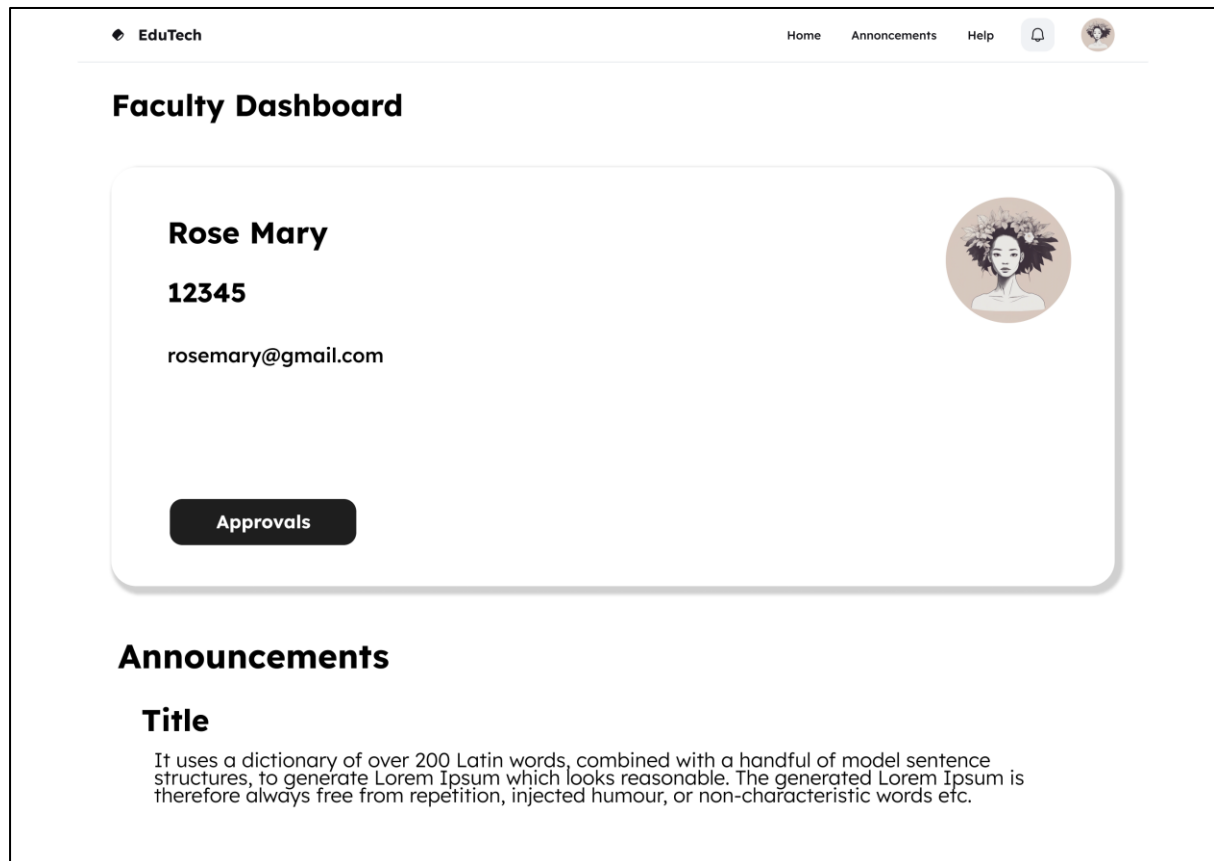
Email *

APAAR id *

Faculty Advisor *

Submit

Landing Page (faculty)



Landing Page for faculties. They could navigate to Approvals page

Approvals...

EduTech

HomeAnnouncementsHelp

←

Pending Approvals

Previous Approvals

Rejected Entries

Name	Event	Status
Kranti Sambhav	Ragam	Pending
Hande Rajat	Ragam	Updation

EduTech

HomeAnnouncementsHelp

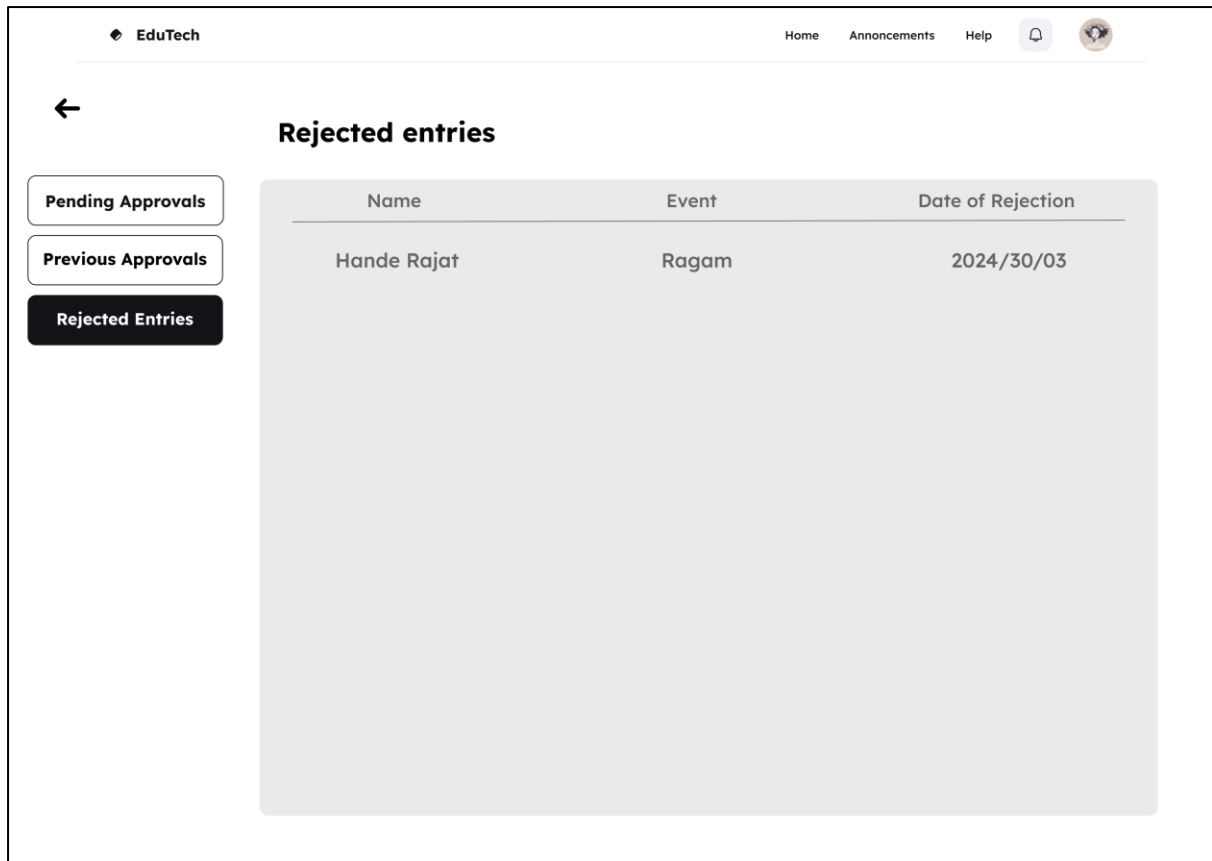
←

Pending Approvals

Previous Approvals

Rejected Entries

Name	Event	Date of Approval
Kranti Sambhav	Ragam	2024/30/03






Approvals section contains 3 different sub-sections, where faculty can view pending, previous and rejected approvals.

On clicking a particular entry, the details form filled by student opens, as shown below.

EduTech

[Home](#)[Announcements](#)[Help](#)





Name

Hande Rajat

Roll number

B220XXCS

Event Name

Ragam

Event Category

Dance

Date

2024/15/03

Role

Participant


Achievement


2nd position

Achievement details

Other details

Proof of Participation





Remark * (to be filled by FA)

Approved

Approve

Reject

After checking for the validity of the entries, faculty can approve or reject the submission, also entering the remarks.


Admin

EduTech

HomeAnnouncementsHelp

Admin Dashboard

Rahul C
94563
rahulc@gmail.com



Add Announcement

Announcements

Title

It uses a dictionary of over 200 Latin words, combined with a handful of model sentence structures, to generate Lorem Ipsum which looks reasonable. The generated Lorem Ipsum is therefore always free from repetition, injected humour, or non-characteristic words etc.

EduTech

HomeAnnouncementsHelp

←

Announcement

Announcement

Title *

Content *

Submit

Admin handles the announcements part, and manages the website.

This document covers the UI/UX design of the basic functionalities that are to be implemented. The design may be subjected to further changes. The link to figma workspace of this project is provided below :

<https://www.figma.com/design/mRnD45WbJCOEV0tgvf0UXz/Untitled?node-id=0-1&p=f&t=FpiL2EV8h3zRTkya-0>