

Credit Card Customer Report

Total Revenue

55.3M

Total Interest

7.8M

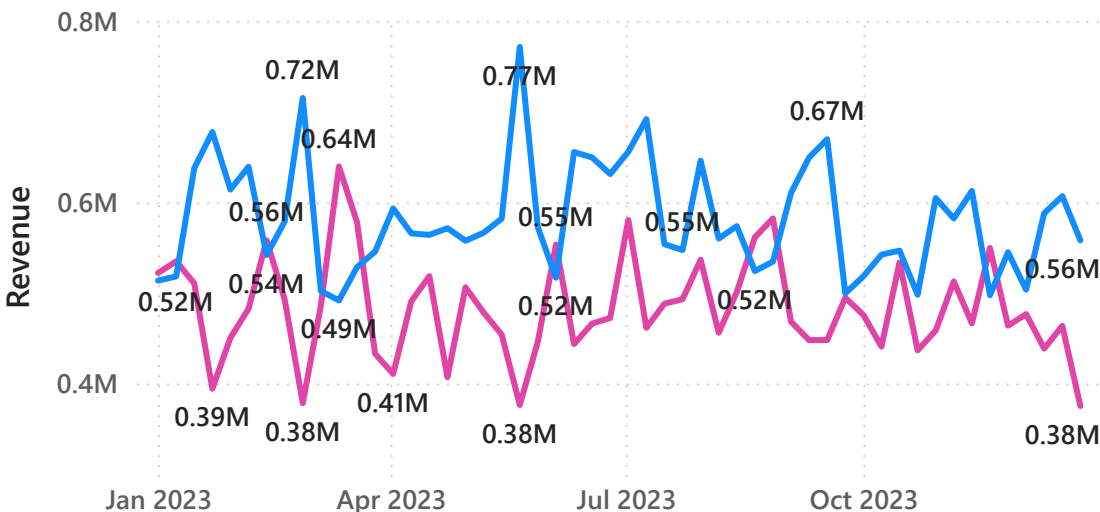
Total Interest

7.8M

CSS

3.19

Revenue Vs Gender



Q4

Q3

Q2

Q1

Week Start Date

All

Mid

Low

High

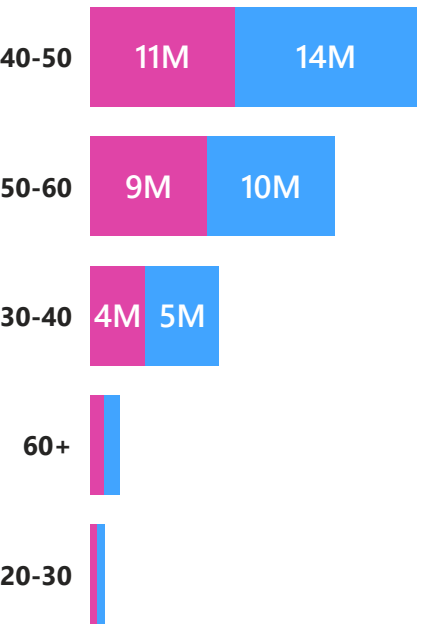
Silver

Blue

Gold

Platin...

Sum of Revenue by Age_group and gender



Female

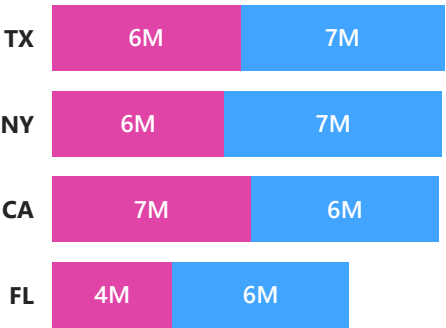
739.1M

Male

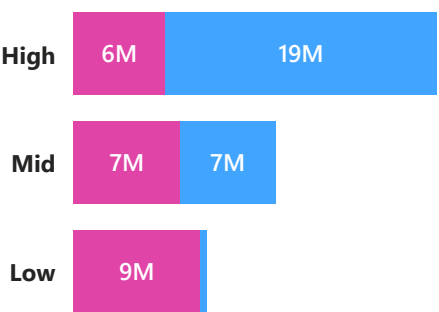
738.9M

customer_job	Sum of Revenue	Sum of total_trans_amt	Sum of income
Blue-collar	6904279	5488838	72262158
Businessman	17387832	14285412	186959919
Govt	8111701	6507875	88773989
Retirees	4535184	3623120	48675030
Selfemployeed	8261758	6395026	75313288
White-collar	10114656	8221742	103930055
Total	55315410	44522013	575914439

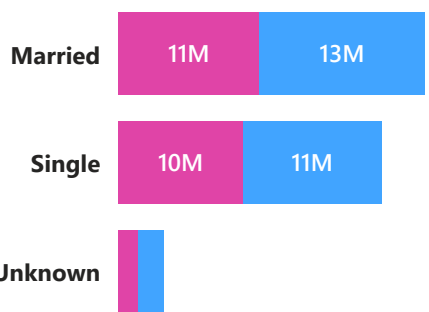
Top State



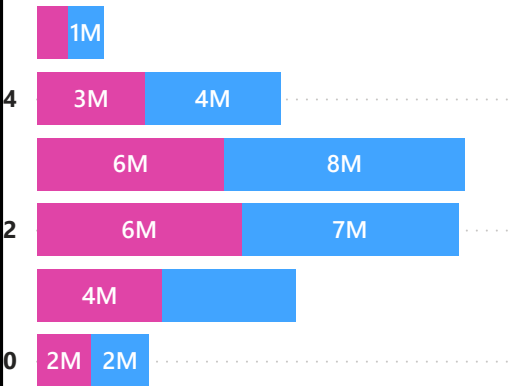
Salary Group



Marital Status



Dependent Count



Education level

