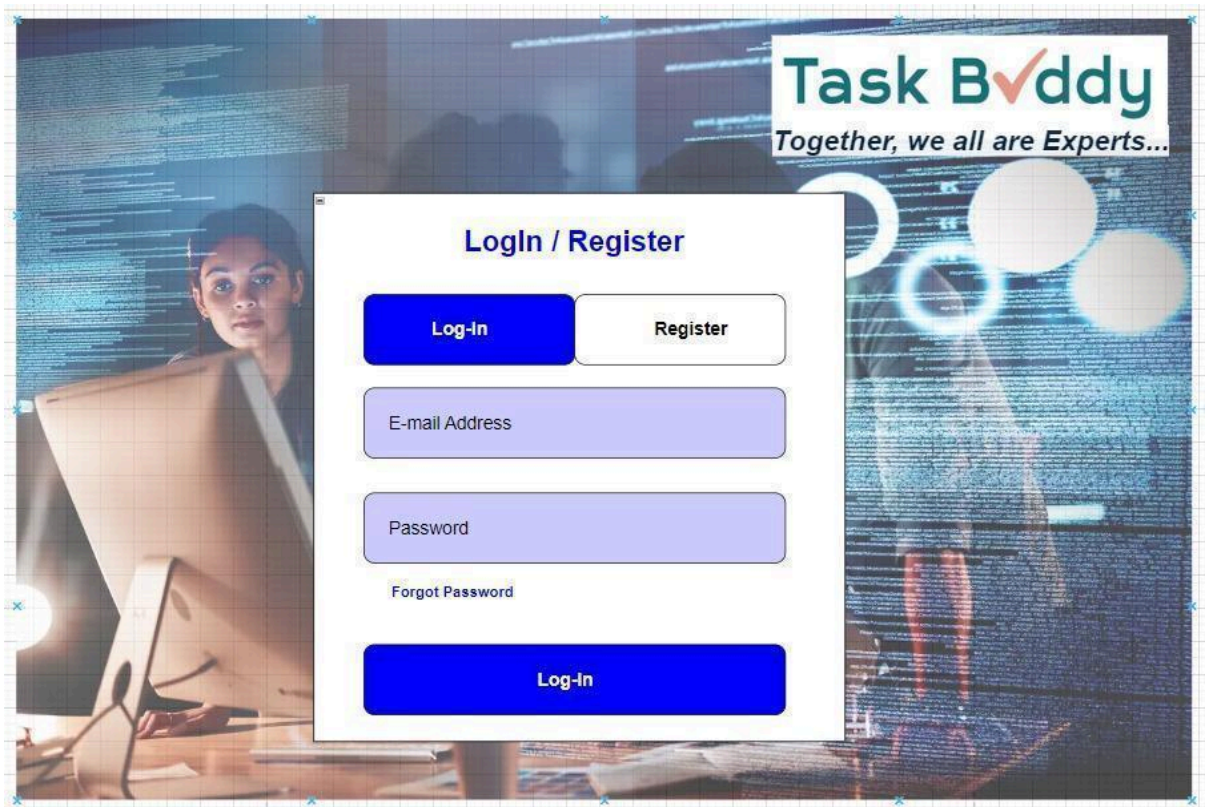


My Task Buddy

Login Page - Create Account, or Get registered with us to manage all at one place.



The image shows a login/register form overlay on a background image of a woman sitting at a desk with a computer monitor. The background has a blue and white digital theme with glowing circles and lines. The form is titled "Login / Register" and contains the following elements:


- Task Buddy** logo with the tagline "Together, we all are Experts..." in the top right corner.
- Login / Register** title in the center of the form.
- Log-In** button (blue) and **Register** button (white) side-by-side.
- E-mail Address** input field (light blue).
- Password** input field (light blue).
- Forgot Password** link (small text).
- Log-In** button (blue) at the bottom.

My Profile

Task Bvddy

HomeAbout UsContact UsLogout

My Profile
My Task
Notification
Completed Task
Best Employees
Freeze Tasks
Calender



Name -

User Name-

Designation -

Department -

Email -

Contact No -

Quick LinksNewsletter

My Task

Task Bvddy

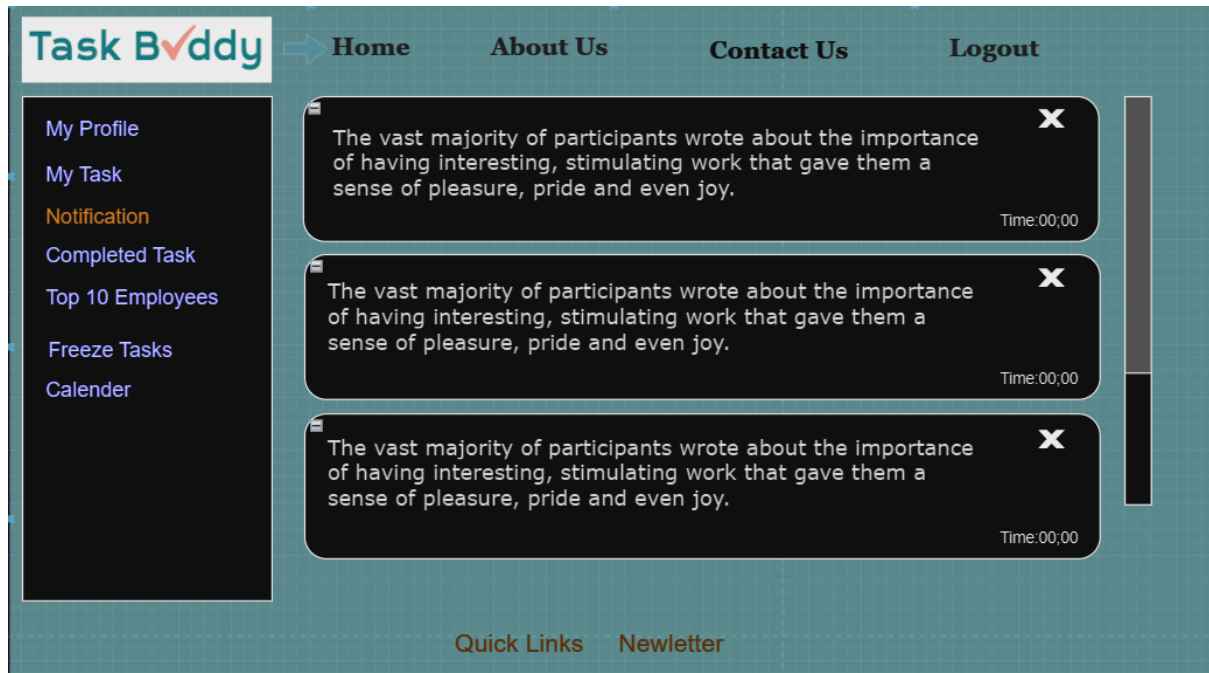
HomeAbout UsContact UsLogout

My Profile
My task
Notifications
Completed Task
Top 10 Employees
Freeze Tasks
Calender

<u>Sr. No.</u>	<u>Task Title</u>	<u>Assign Date</u>	<u>Deadline</u>	<u>Status</u>
1				<div></div>
2				<div></div>
3				<div></div>

Quick LinksNewsletter

Notification



The screenshot shows the 'Task Buddy' application interface. The top navigation bar includes 'Home', 'About Us', 'Contact Us', and 'Logout'. The left sidebar contains links: 'My Profile', 'My Task', 'Notification' (highlighted), 'Completed Task', 'Top 10 Employees', 'Freeze Tasks', and 'Calendar'. The main content area displays three identical notification cards. Each card has a close button (X) in the top right corner, a message: 'The vast majority of participants wrote about the importance of having interesting, stimulating work that gave them a sense of pleasure, pride and even joy.', and a timer 'Time:00:00' in the bottom right corner. At the bottom of the page, there are links for 'Quick Links' and 'Newsletter'.

Task Buddy → Home About Us Contact Us Logout

My Profile
My Task
Notification
Completed Task
Top 10 Employees
Freeze Tasks
Calendar

The vast majority of participants wrote about the importance of having interesting, stimulating work that gave them a sense of pleasure, pride and even joy. Time:00:00

The vast majority of participants wrote about the importance of having interesting, stimulating work that gave them a sense of pleasure, pride and even joy. Time:00:00

The vast majority of participants wrote about the importance of having interesting, stimulating work that gave them a sense of pleasure, pride and even joy. Time:00:00

Quick Links Newsletter

Completed Task



The screenshot shows the 'Task Buddy' application interface. The top navigation bar includes 'Home', 'About Us', 'Contact Us', and 'Logout'. The left sidebar contains links: 'My Profile', 'Assign Task', 'Completed Task' (highlighted), 'notification', 'Team Members', and 'Client request'. The main content area displays a table with the following columns: 'Sr. No.', 'Task Title', 'Assign Date', 'Deadline', and 'Status'. The table contains three rows of data, each with a green progress bar in the 'Status' column. At the bottom of the page, there are links for 'Quick Links' and 'Newsletter'.

Task Buddy Home About Us Contact Us Logout

My Profile
Assign Task
Completed Task
notification
Team Members
Client request

Sr. No.	Task Title	Assign Date	Deadline	Status
1				
2				
3				

Quick Links Newsletter

Freeze Task - Let you know which tasks had crossed the deadline

Task Bvddy

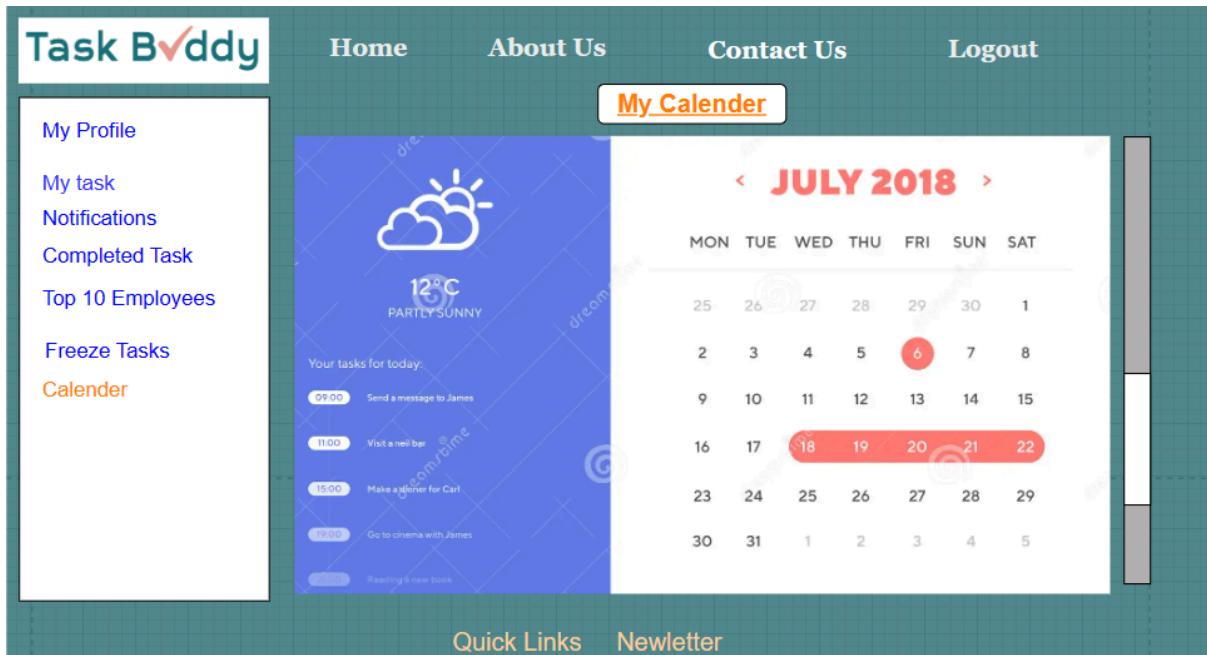
[My Profile](#)
[My task](#)
[Notifications](#)
[Completed Task](#)
[Top 10 Employees](#)
[Freeze Tasks](#)
[Calender](#)

[Home](#)[About Us](#)[Contact Us](#)[Logout](#)

Sr. No.	Task Title	Task Description	Deadline	Status
1	Vinay	Minor bugs fixes	10/01/2024	
2				
3				

[Quick Links](#)[Newsletter](#)

My Calender - Let's you know the upcoming events, add personnel events.



Manager TAB

Task Bvddy

[Home](#)[About Us](#)[Contact Us](#)[Logout](#)

My Profile

Assign Task

Completed Task

notification

Team Members

Client request

Name : Mr. Manager X

Email : manager@gmail.com

Mobile No. : +91-9876543210

Designation : Technical manager

Attachment :

chose file

Upload

Department: : Web Application Development

Quick Links

Newletter

Assign Task - Let your manager assign specific task to the group members.

Task Bvddy

[Home](#)[About Us](#)[Contact Us](#)[Logout](#)

My Profile

Assign Task

Completed Task

notification

Team Members

Client request

Task Name

Task Description

Assign To

Priority

Category

Attachment

Deadline

Submit

Clear

Quick Links

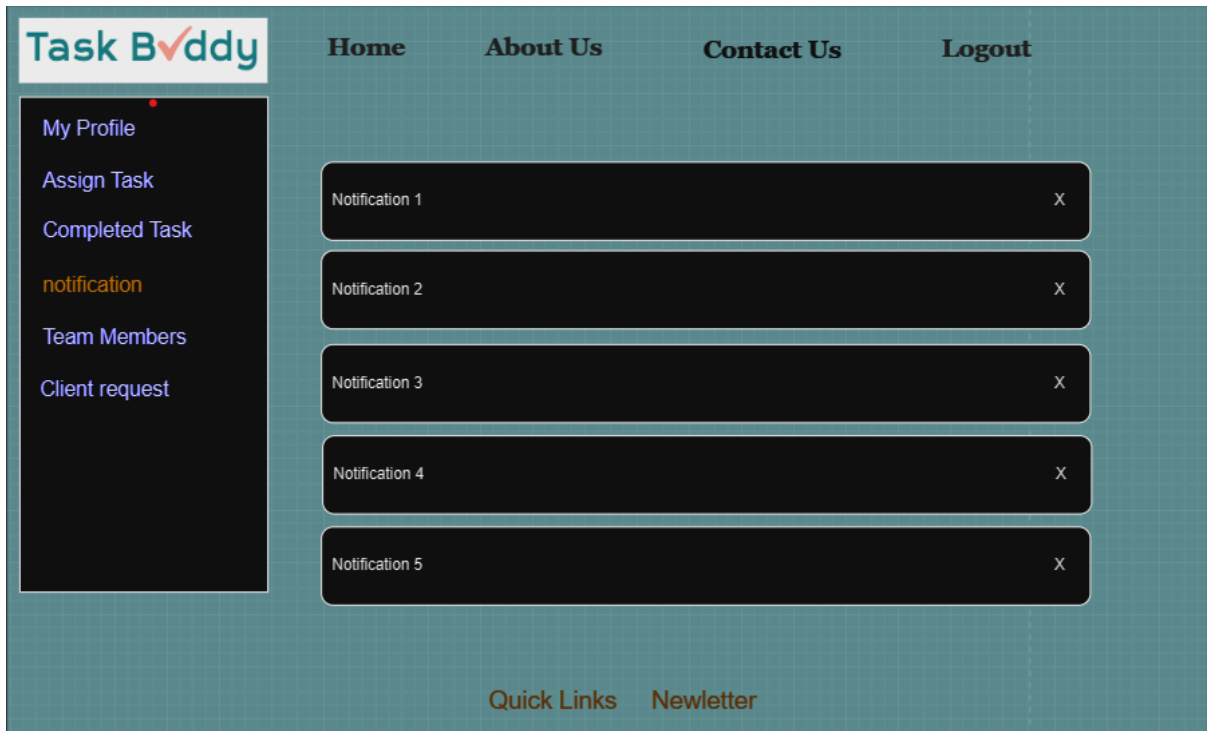
Newletter

Completed Task - Know the status of the task.

The screenshot displays the Task Buddy web application. The header includes the logo and navigation links: Home, About Us, Contact Us, and Logout. A left sidebar contains a menu with options: My Profile, Assign Task, Completed Task (highlighted in orange), notification, Team Members, and Client request. The main content area features a table with five columns: Sr. No., Task Title, Assign Date, Deadline, and Status. The first three rows of the table show tasks with serial numbers 1, 2, and 3, each with a green progress bar in the Status column. The bottom of the page has links for Quick Links and Newsletter.

Sr. No.	Task Title	Assign Date	Deadline	Status
1				<div></div>
2				<div></div>
3				<div></div>

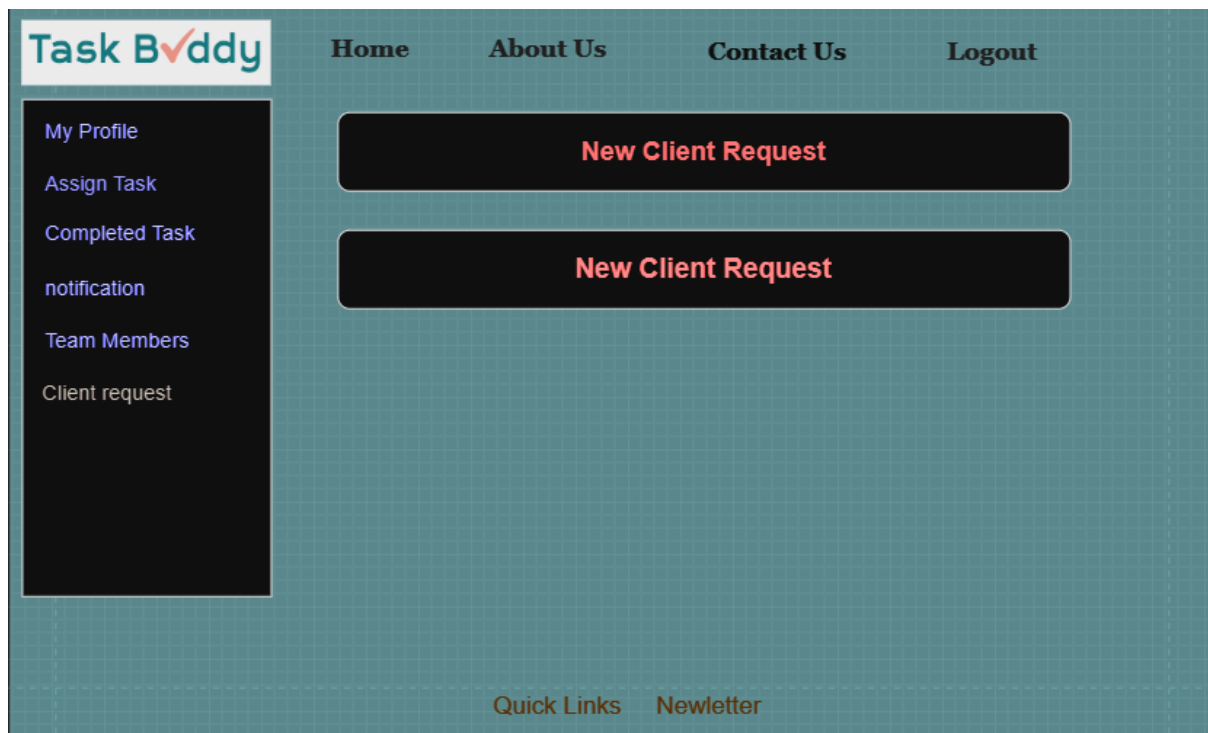
Notification - Lets you know all latest updates of your task and from your team members.



Team Member - Let's you manage your team members



Client Request - let's your client add new request



Get in Touch

Have questions, feedback, or just want to say hi? We'd love to hear from you! Feel free to reach out to us at contact@taskbuddy.com and we'll get back to you as soon as possible.

Join the Task Buddy community today and take the first step towards a more organized and productive life!

