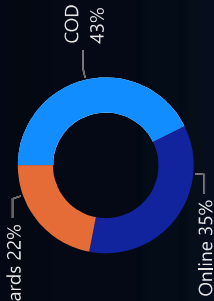
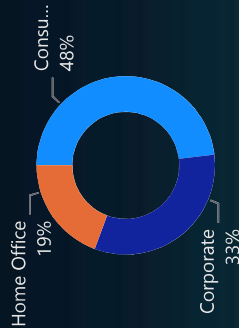


SUPER STORE SALES DASHBOARD

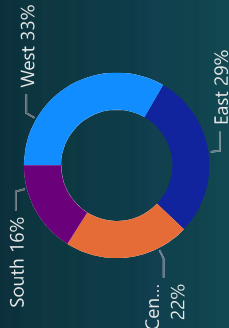
Sales by Payment Mode



Sales by Segment



Sales by Region



PROFIT

175K

Quantity

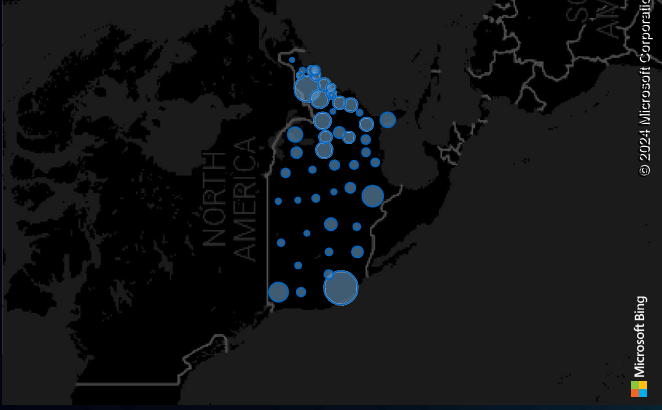
22K

SALES

1.6M


Ship Day

4




Sales and Profit per State

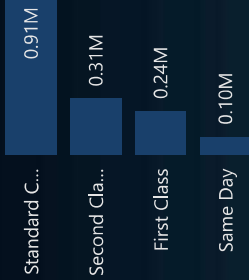
Monthly Sales by YOY



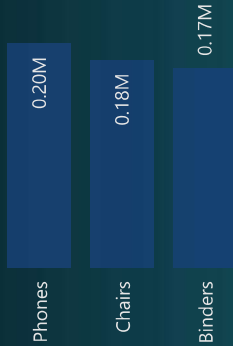
Monthly Profit by YOY



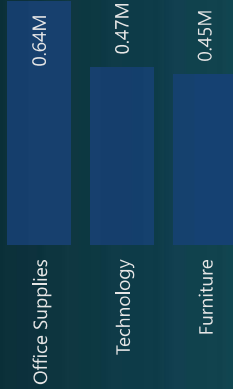
Sales by Ship Mode



Sales by Sub-Category



Sales by Category



Super Store Sales Forecast- 15 Days Forecast

Sales Forecast for 15 Days



Sales Forecast for 15 Days



Sales by State

