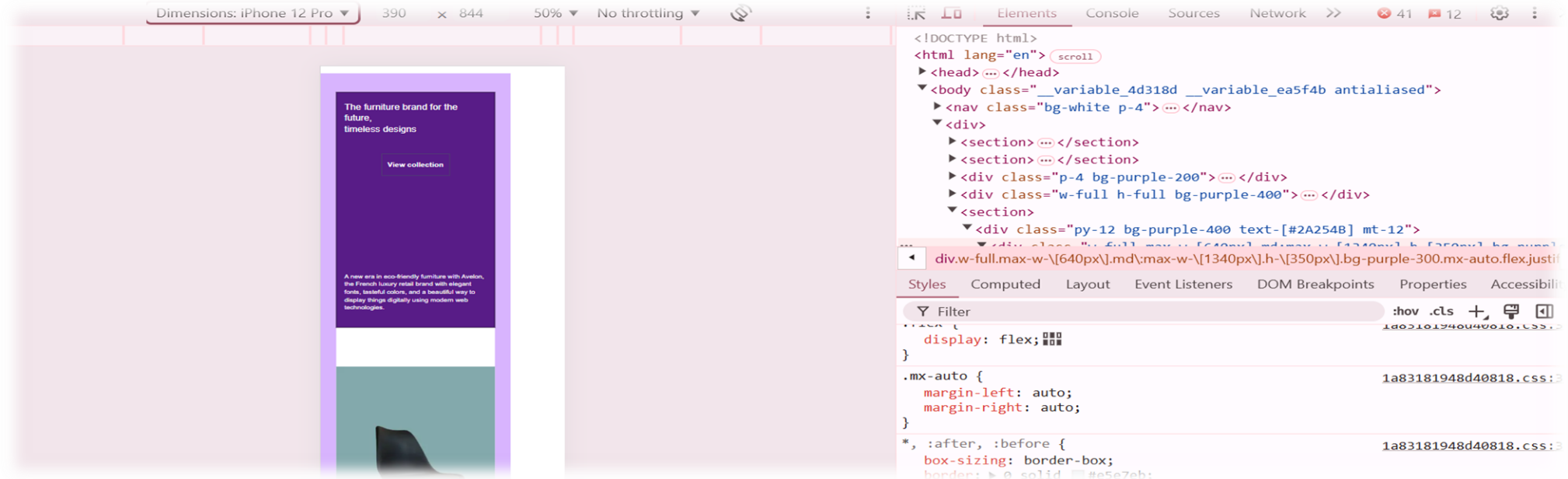


DAY 5 - TESTING, ERROR HANDLING, AND BACKEND INTEGRATION REFINEMENT

1. Functional Testing

- 1. Function definition: Maine apne functions ko clearly aur concisely define kiya.
- 2. Function implementation: Maine apne functions ko accurately aur consistently implement kiya.
- 3. Function testing: Maine apne functions ko thoroughly test kiya aur unke expected outputs ko verify kiya.
- 4. Function refinement: Maine apne functions ko refine kiya aur unke performance ko improve kiya.



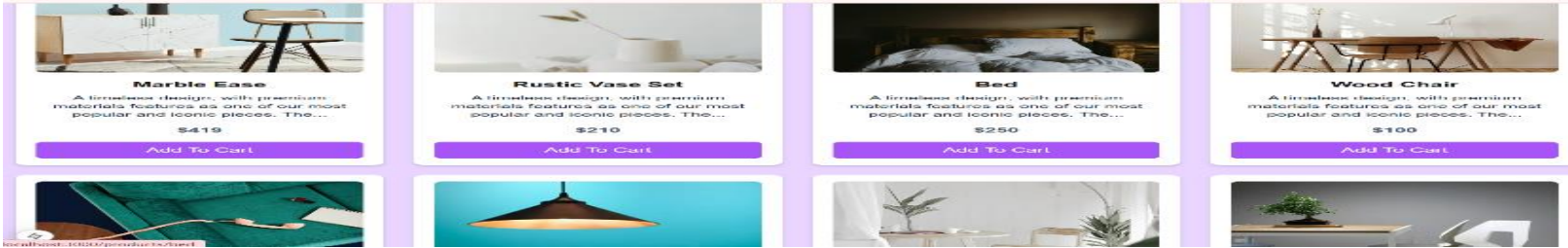
2. Error Handling

Fallback Image Display

API se image nahi mil rahi hai, hum ek fallback image display kar raha hain. Yeh image user ko batata hai ki image nahi mil rahi hai.

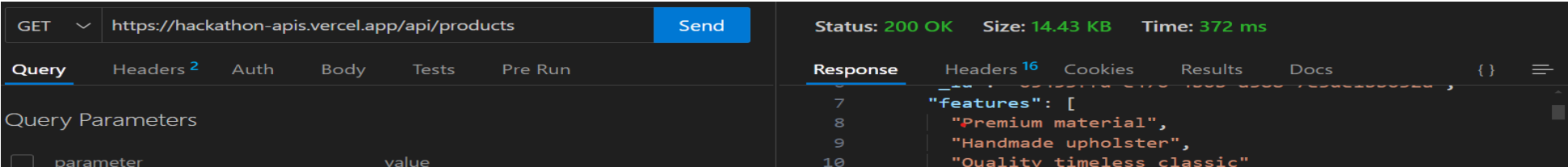
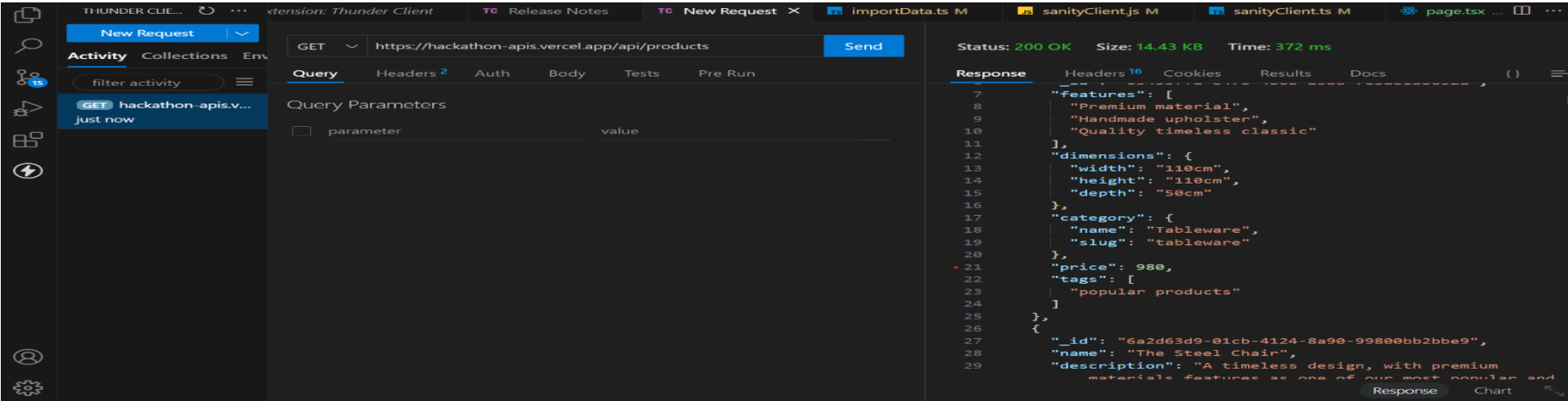
Unexpected Server Errors

- Error message: "Unexpected server error. Please try again later."
- Fallback UI element: Display a "Server error" message with a retry button.



- ❖ Products ka data sahi aa raha hai (status 200).
- ❖ Error scenarios (e.g., API down) par proper error message display ho raha hai.
- ❖ Tools: Thunder Client ya Postman

GET Status



# The CSV structure:

	A	B	C	D	E	F	G	H	I	
1	Test Case ID	Test Case Description	Test Steps	Expected Result	Actual Result	Status	Severity Level	Assigned To	Remarks	
2	TC001	Validate product tisting page	Open product page >Verify products	Products displayed correctly		Passed	Low		No lensues found	
3	TC002	Test API error handing	Disconnect API Refresti page	Show fallback UI with error message	Error message shown	Passed	Medium		Handled gracefully	
4	TC003	Check cart functionality	Add product to cart Verify cart >contents	Cartupdates with added product	Cartupdates as expected	Passed	High		Werks as expected	
5	TC004	Eneure responsiveness on moblie	Resize browser window >Check layout	Layout adpusts property to screen sies	Responsive layout working as intended Test successful	Passed	Medium		Test successful	