

GLOBAL AIR TRANSPORTATION NETWORK

1. INTRODUCTION:

1.1 OVERVIEW:

- This project is about, the global airtransportation network dataset is a comprehensive collection of information on Airport and Airlines. It contains information of such as Names, Cities, Countries, Codes(IATA and ICAO) and Aviation

1.2 PURPOSE:


- The importance of air transportation, its role in the global economy, and the challenges it faces. Planning and Development: For entities involved in airport or airline planning and development, the report can guide future investments and expansion plans.

2. PROBLEM DEFINITION AND DESIGN THINKING:

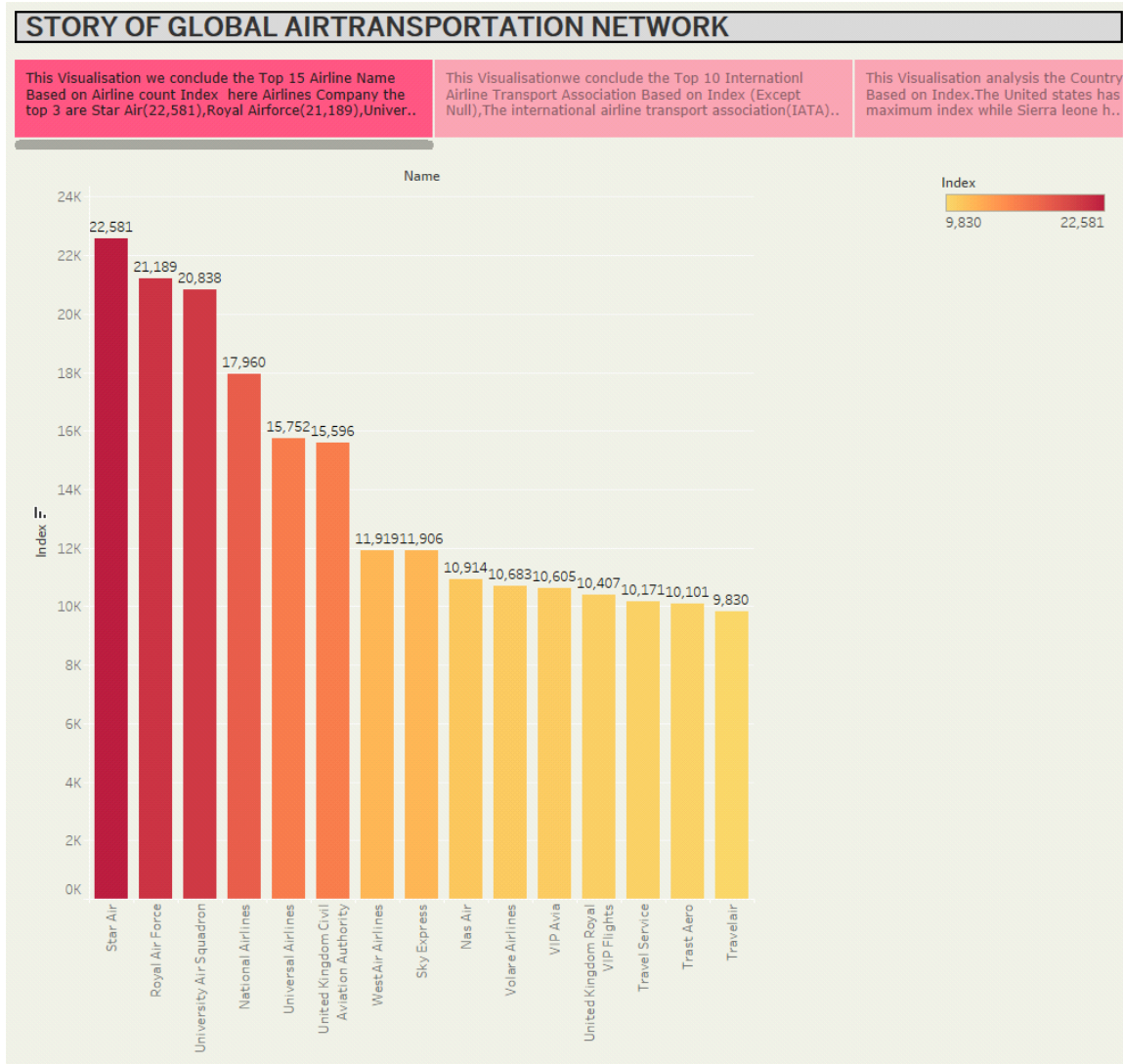
2.1 EMPATHY MAP:



2.2 IDEATION AND BRAINSTORMING MAP:



3. RESULT:

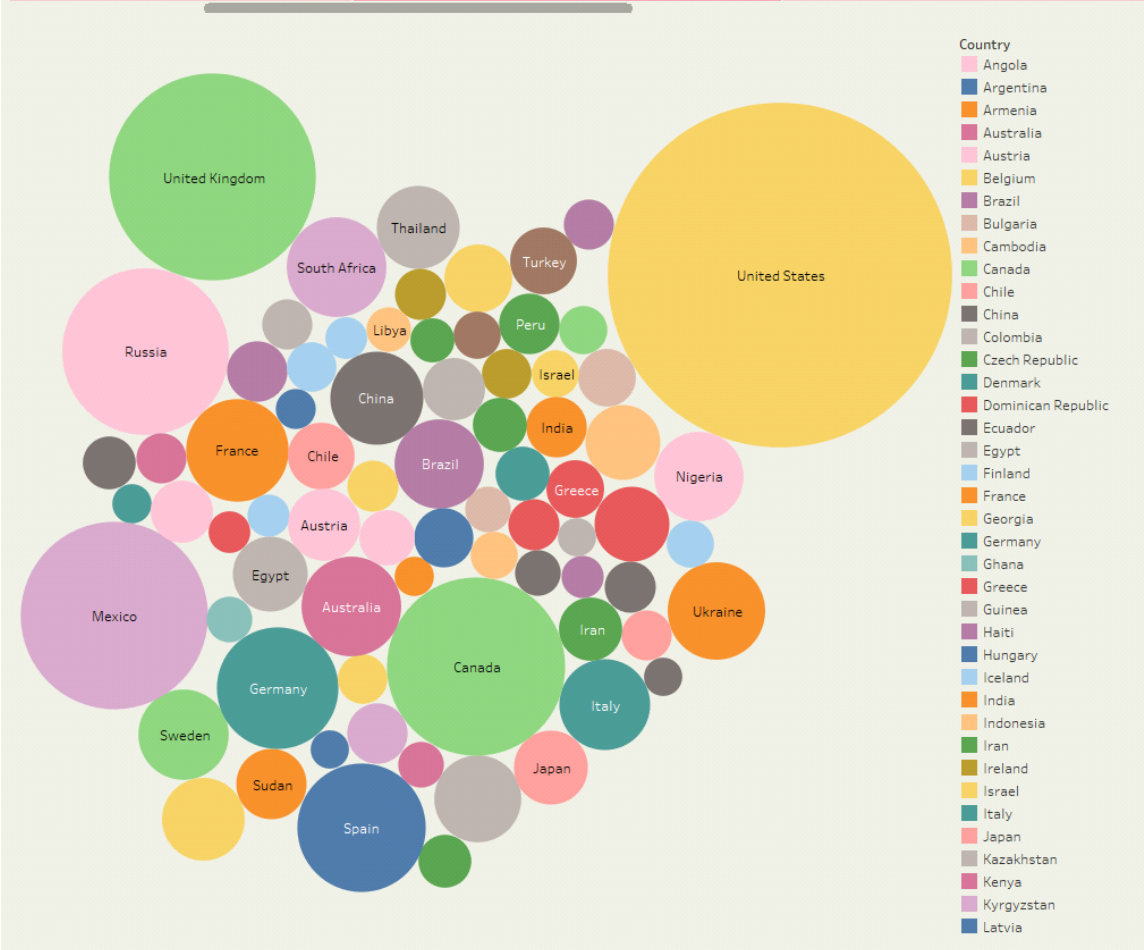


STORY OF GLOBAL AIRTRANSPORTATION NETWORK

This Visualisation we conclude the Top 10 International Airline Transport Association Based on Index (Except Null),The international airlin..

This Visualisation analysis the Country Based on Index.The United states has maximum index while Sierra leone has minimum index.

This Visualisation we the Top 5 Countries Based on International Civil Aviation Organization Codes .North america,south america and australia has ..

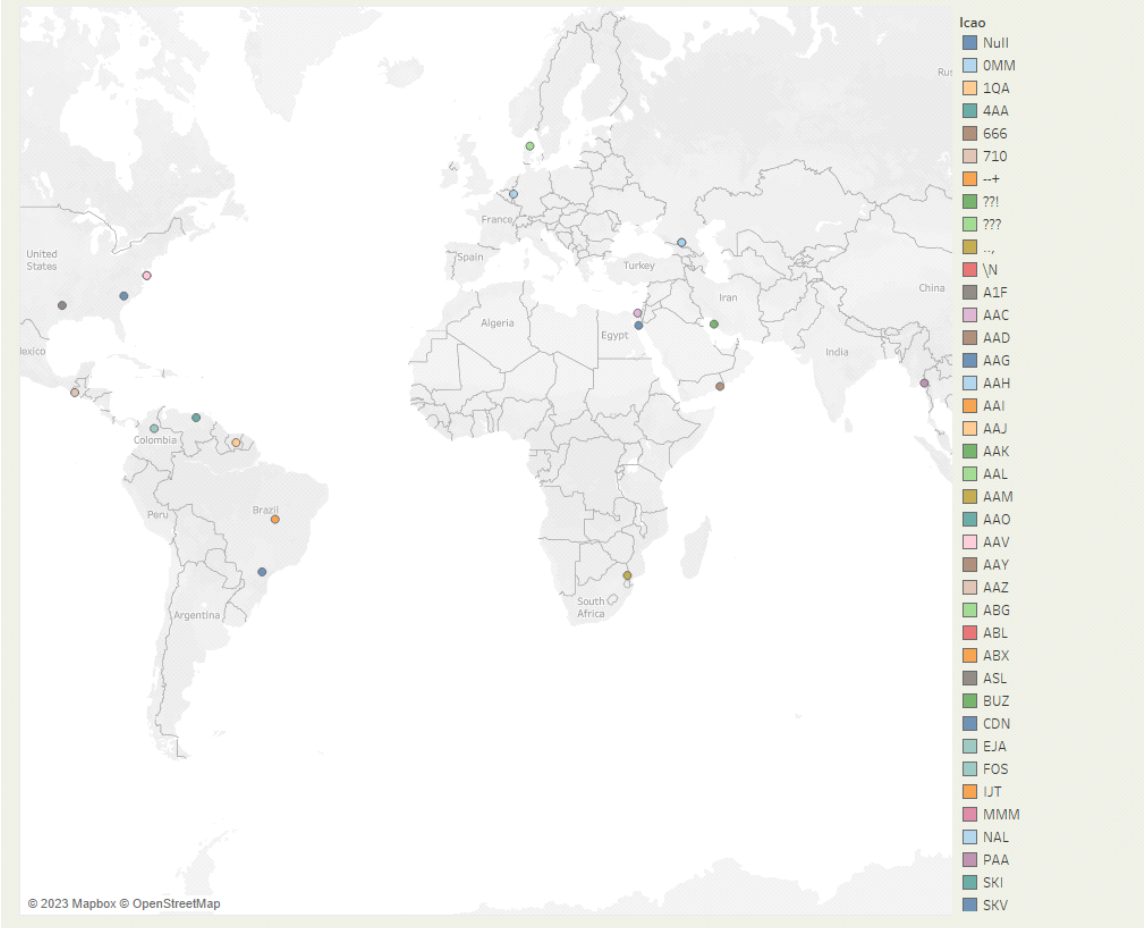


STORY OF GLOBAL AIRTRANSPORTATION NETWORK

This Visualisation analysis the Country Based on Index. The United states has maximum index while Sierra Leone has minimum index.

This Visualisation we the Top 5 Countries Based on International Civil Aviation Organization Codes .North america,south america and australia has maximum No.of..

This Visualisation analysis the Top 10 Countries of Airlines Count there United states is maximum airline count (1,099).United states, is a biggest ..

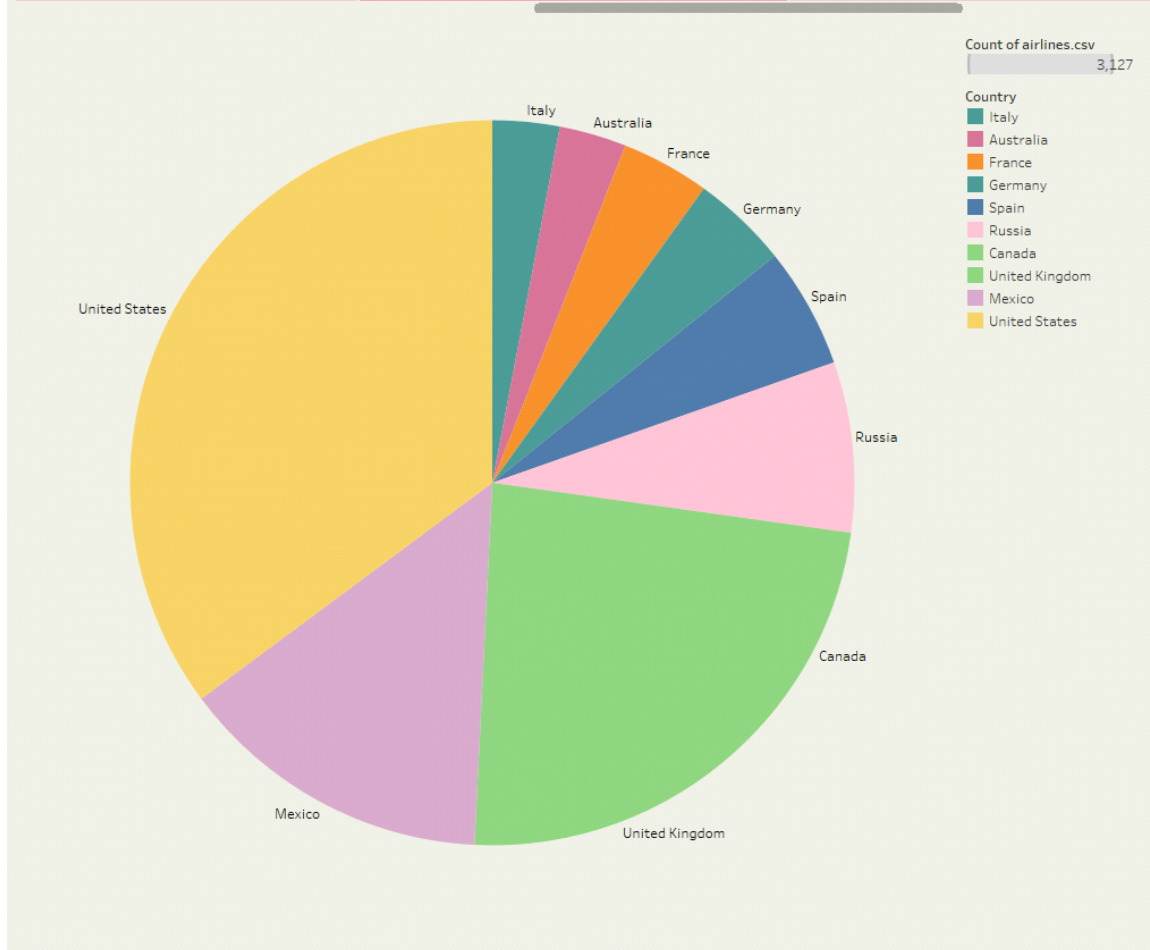


STORY OF GLOBAL AIRTRANSPORTATION NETWORK

This Visualisation we the Top 5 Countries Based on International Civil Aviation Organization Codes .North america,south america and austr..

This Visualisation analysis the Top 10 Countries of Airlines Count there United states is maximum airline count (1,099).United states, is a biggest airline count in a Glob..

This Visualisation we conclude the Active Airlines Based on Airlines Count.there are 4906 Active airlines and 1255 non active airlines of total No...

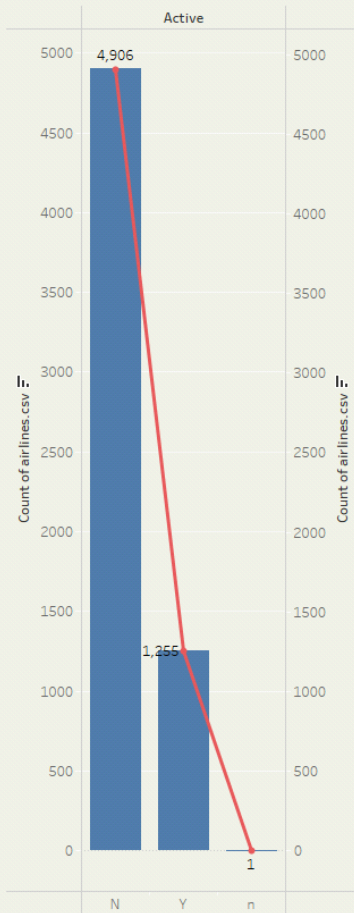


STORY OF GLOBAL AIRTRANSPORTATION NETWORK

This Visualisation analysis the Top 10 Countries of Airlines Count there United states is maximum airline count (1,099).United stat..

This Visualisation we conclude the Active Airlines Based on Airlines Count.there are 4906 Active airlines and 1255 non active airlines of total No.Of Airlines 6161

This Visualisation we conclude the Top 10 Airline Name Based on Airlines Count.the national airlines has maximum No.of airlines with in top 10 airline..

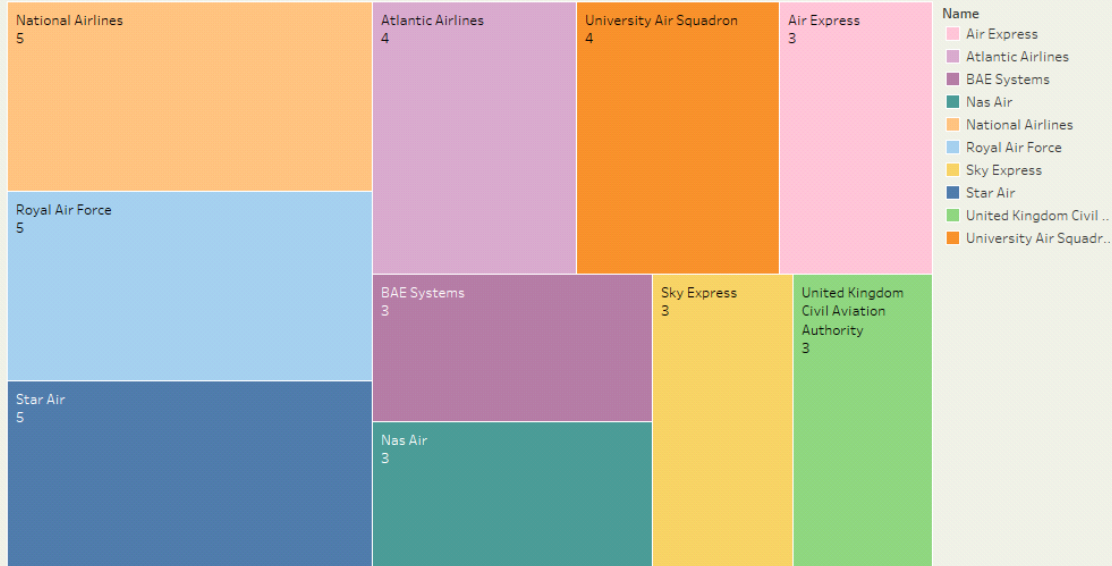


STORY OF GLOBAL AIRTRANSPORTATION NETWORK

This Visualisation analysis the Top 10 Countries of Airlines Count there United states is maximum airline c..

This Visualisation we conclude the Active Airlines Based on Airlines Count,there are 4906 Active airlines and 1255 non active airlines of total No.Of Airlines 6161

This Visualisation we conclude the Top 10 Airline Name Based on Airlines Count,the national airlines has maximum No.of airlines with in top 10 airlines while the united king..



4. ADVANTAGES AND DISADVANTAGES:

ADVANTAGES:

- High speed, air is the type of freight capable of travelling long distance in short period of time.
- Comfortable quick service and sent almost everywhere your freight.
- very reliable transportation.
- Air transport is one of the fastest modes of travel.
- Enhance security airport have stringent security protocols in place to ensure the

safety of cargo. Including through screening processes.

DISADVANTAGES:

- Higher cost limited capacity restriction on hazardous goods.
- Air travel is the riskiest mode of transport.
- Extreme weather will cause planes to be grounded and airports to close.
- Technical issue.
- Unfit for cheap and bulky goods.

5. APPLICATION:

- The global air transportation network is a vast and complex system that connects people and business all over the world.

6. CONCLUSION:

- Top 15 airlines names based on the airlines count index can be concluded.
- The top 10 international airlines transport association based on index except IATA can be analysed.
- The country based on the index can be analysed.
- Top 5 countries based on international civil aviation organization code can be concluded.
- Top 10 countries of airlines count can be concluded.
- The active and non-active airline based on airlines count can be concluded.
- Top 10 airlines count based on airlines count can be concluded.

7. FUTURE SCOPE:

- The future scope for the global air transportation network is very bright. According to the international civil aviation organization (ICAO), The number of passenger air travel is expected to double in the next 20 years, and the global air freight market is expected to grow by 3.5% per year over the same period.

