

ELIZIUM HOTELS

Filter by city

All

Filter by
room_class

All

Filter by Hotel_name

All

W
19

W
20

W
21

W
22

W
23

W
24

W
25

W
26

W
27

W
28

W
29

W
30

W
31

Key Metrics

Revenue

1.69bn

▲ 0.20%

RevPAR

7.337

▲ 0.01%

ADR

12.70K

▲ 0.19%

Occupancy

57.79%

▲ 0.01%

DSRN

2.53K

■ 0.00%

Realization%


70.14%

▼ -0.03%

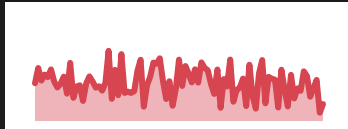
%values on the bottom are the week on week change

Trends by Key Metrics

Revenue



Cancellation%



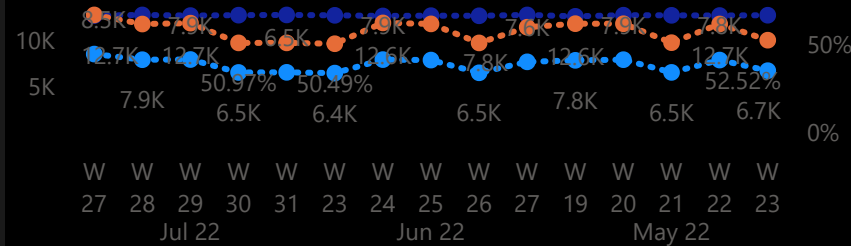
Occupancy%




Realization%



RevPAR, ADR and occupancy% by mmm yy and week no

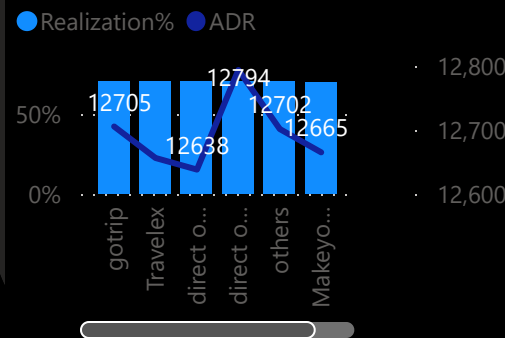


Revenue by category

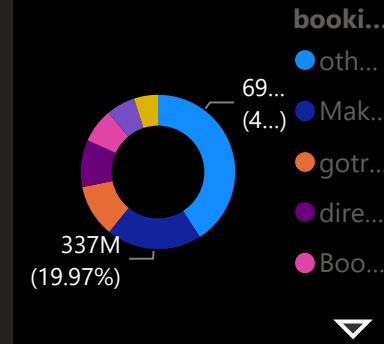


day type	RevPAR	occupancy%	ADR	Realization%
weekend	7,971.63	62.64%	12,725.49	70.59%
weekday	7,082.53	55.85%	12,682.41	69.94%
Total	7,336.56	57.79%	12,695.75	70.14%

Realization% and ADR by booking_platform



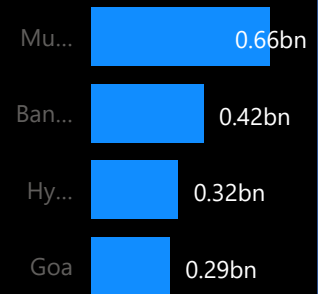
Revenue by booking_platform



Revenue by room_class



Revenue by city



property_name	property_id	city	Revenue	Total_bookings	RevPAR	occupancy%	ADR	DSRN	DURN	Cancellation %	Average rating	Avg_Length_of_stay
Elizium Exotica	11259	Mumbai	117M	7251	10,629.46	65.85%	16,141.36	121.00	56.09	24.63%	4.32	2.72
Elizium Palace	12263	Mumbai	100M	6259	10,592.27	66.13%	16,016.18	104.00	48.60	24.38%	4.29	1.77
Elizium Exotica	12259	Mumbai	93M	6074	10,106.67	66.09%	15,293.13	101.00	47.26	24.04%	4.32	2.76
Elizium Palace	11263	Goa	88M	7054	8,268.72	66.25%	12,480.45	117.00	54.27	25.19%	4.27	1.76
Total			1688M	132939	7,336.56	57.79%	12,695.75	2,528.00	1,024.64	24.84%	3.62	2.37