



 Intensive

 Dashboard

 My Courses

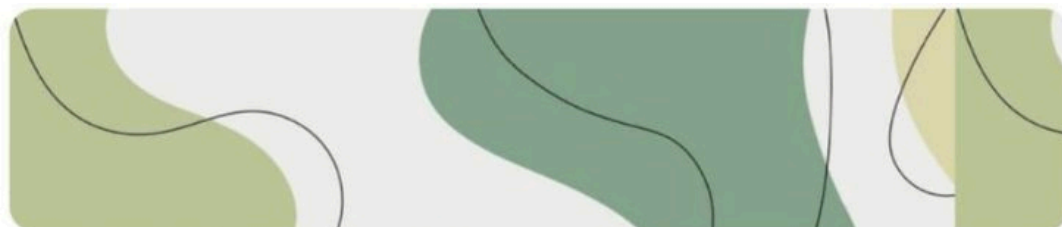
 Progress

 Messages

 Calendar

 Settings

3



My Courses / UI/UX design / Lesson 5: Prototyping, interactive prototypes in Figma


Prototyping, interactive prototypes in Figma

 July, 2022

 5.0 | 1,266 reviews



Amanda Collins

 Listen Podcast



Description

Videos

Resources

Test (3)


Get organized

Figma is a great tool for Prototyping UI/UX designs. It allows you to create interaction flows directly in the design file with advanced, yet easy-to-use features. In just a few minutes, you can turn your static designs into a realistic version of your website or product.

Prepare the next tools

Calendar

Settings


Mike Nilson

UI/UX Designer

Prototyping, interactive prototypes in Figma

July, 2022

5.0 | 1,266 reviews

Amanda Collins

Description

Videos

Resources

Test (3)

Get organized

Figma is a great tool for Prototyping UI/UX designs. It allows you to create interaction flows directly in the design file with advanced, yet easy-to-use features. In just a few minutes, you can turn your static designs into a realistic version of your website or product.


Prepare the next tools

Figma

Notes

What's important

When you're ready to start Prototyping, add a copy of every screen and component needed to a new page. Arrange everything in a logical order with clear, identifiable names. Using copies will allow you to use the same designs in many Prototypes. While also keeping the originals safe and organized.


Prototyping in Figma

UI/UX design

4:35 / 22:40

37°C Sunny

Search



ENG IN

12:49 PM 24-05-2024