

BANK LOAN REPORT | SUMMARY



Total Loan Applications

38.6K

MTD

4.3K

MoM

6.91%

Total Funded Amount

\$435.8M

MTD

\$54.0M

MoM

13.0%

Total Funded Received

\$473.1M

MTD

\$58.1M

MoM

15.8%

Avg Interest Rate

12.0%

MTD

12.4%

MoM

3.5%

Avg DTI

13.3%

MTD

13.7%

MoM

2.7%

Summary

Overview

Details

State

All

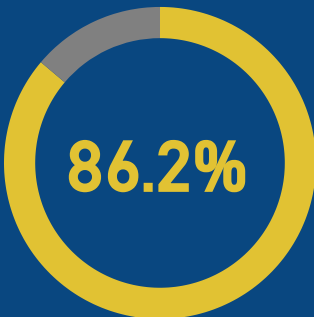
Grade

All

Purpose

All

Good Loan Issued



Good Loan Applications

33.2K

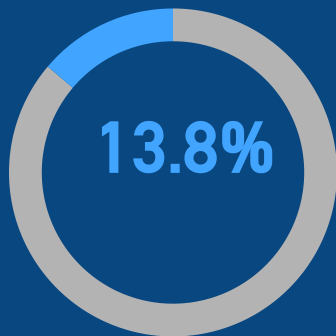
Good Loan Funded Amount

\$370.2M

Good Loan Recived Amount

\$435.8M

BAD LOAN



Bad Loan Applications

5.3K

Bad Loan Funded Amount

\$65.5M

Bad Loan Recived Amount

\$37.3M

LOAN STATUS

loan_status	Total Loan Applications	Total Funded Amount	Total Amount Received	MTD Funded Amount	MTD Total Amount Received	Avg Interest Rate	Avg DTI
Current	1098	\$1,88,66,500	\$2,41,99,914	\$39,46,625	\$49,34,318	15.10%	14.72%
Charged Off	5333	\$6,55,32,225	\$3,72,84,763	\$87,32,775	\$53,24,211	13.88%	14.00%
Fully Paid	32145	\$35,13,58,350	\$41,15,86,256	\$4,13,02,025	\$4,78,15,851	11.64%	13.17%
Grand Total	38576	\$43,57,57,075	\$47,30,70,933	\$5,39,81,425	\$5,80,74,380	12.05%	13.33%

BANK LOAN REPORT | OVERVIEW



Total Loan Applications

38.6K

MTD

4.3K

MoM

6.91%

Total Funded Amount

\$435.8M

MTD

\$54.0M

MoM

113.0%

Total Funded Received

\$473.1M

MTD

\$58.1M

MoM

15.8%

Avg Interest Rate

12.0%

MTD

12.4%

MoM

3.5%

Avg DTI

13.3%

MTD

13.7%

MoM

2.7%

Summary

Overview

Details

Select Measure

Total Funded ...

State

All

Grade

All

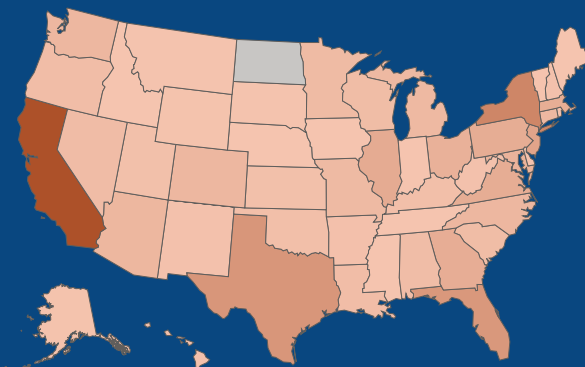
Good vs Bad Loan

All

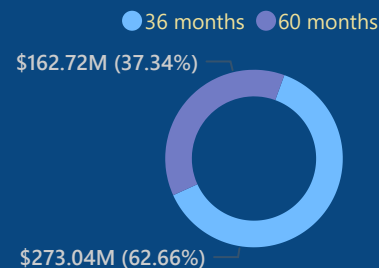
Total Funded Amount by Month



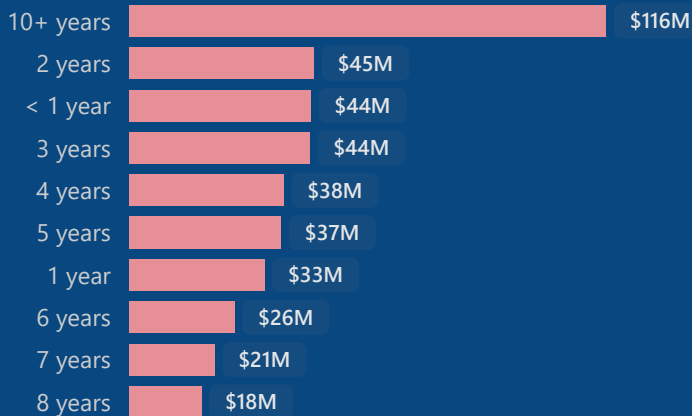
Total Funded Amount by State



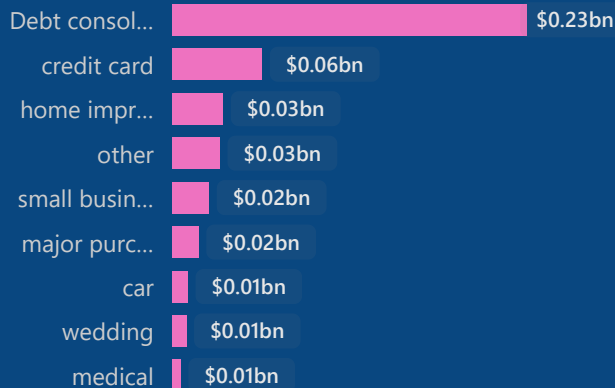
Total Funded Amount by term



Total Funded Amount by Employee Length



Total Funded Amount by Purpose



Total Funded Amount by Home Ownership

MORTGAGE

\$219.33M

RENT

\$185.77M

BANK LOAN REPORT | DETAILS



Total Loan Applications

38.6K

MTD

MoM

4.3K

6.91%

Total Funded Received

\$435.8M

MTD

MoM

\$54.0M

13.0%

\$473.1M

MTD

MoM

\$58.1M

15.8%

Avg Interest Rate

12.0%

MTD

MoM

12.4%

3.5%

Avg DTI

13.3%

MTD

MoM

13.7%

2.7%

Summary

Overview

Details

Select Measure

Total Funded ...

State

All

Grade

All

Good vs Bad Loan

All

id	Purpose	Home Ownership	Grade	Sub Grade	issue Date	Funded Amount	Int Rate	Installment	Amount Received
54734	Debt consolidation	RENT	B	B4	09 August 2021	\$25,000	0.12	829.10	\$29,330
55742	credit card	RENT	B	B5	08 May 2021	\$7,000	0.11	228.22	\$8,216
57245	Debt consolidation	OWN	C	C2	10 March 2021	\$1,200	0.13	40.50	\$1,458
57416	Debt consolidation	RENT	C	C3	09 November 2021	\$10,800	0.14	366.86	\$13,208
58915	Debt consolidation	RENT	B	B3	08 April 2021	\$7,500	0.10	162.34	\$5,844
59006	credit card	MORTGAGE	C	C5	09 September 2021	\$3,000	0.14	102.92	\$3,705
61390	credit card	MORTGAGE	A	A5	10 February 2021	\$4,000	0.08	125.13	\$4,452
61419	Debt consolidation	RENT	D	D2	10 February 2021	\$5,600	0.15	194.02	\$6,475
62102	Debt consolidation	RENT	B	B1	10 April 2021	\$3,200	0.10	103.08	\$3,414
65426	car	MORTGAGE	B	B1	09 August 2021	\$4,000	0.11	131.22	\$2,755
65640	home improvement	MORTGAGE	C	C2	08 May 2021	\$5,000	0.11	87.19	\$3,154
66431	Debt consolidation	RENT	B	B5	09 February 2021	\$2,525	0.12	84.12	\$3,028
66749	Debt consolidation	MORTGAGE	C	C4	08 December 2021	\$10,625	0.13	360.43	\$12,975
66943	Debt consolidation	RENT	B	B4	10 August 2021	\$2,800	0.11	61.57	\$3,144
66964	Debt consolidation	MORTGAGE	D	D3	08 June 2021	\$7,500	0.13	253.58	\$9,129
67503	Debt consolidation	MORTGAGE	A	A4	09 October 2021	\$10,000	0.09	316.11	\$11,280
68163	small business	MORTGAGE	A	A3	10 February 2021	\$3,000	0.07	92.82	\$3,342
68381	Debt consolidation	RENT	A	A5	08 March 2021	\$6,625	0.09	209.54	\$7,542
68817	major purchase	MORTGAGE	C	C1	08 March 2021	\$10,000	0.11	327.53	\$11,709